



Seeding Openers Fertilizer Openers Tillage Tools <u>Specialty P</u>arts



Fits Any Color. Fits Your Farm.





Bourgault Inline Offset Seed Opener Page 26



Bourgault Inline Bent Offset Seed Opener Page 26



Bourgault Mid Row Shank Fertilizer Knife Page 27



Degelman Niaux 200 Disks Page 99-100



Degelman Max Life™ Harrow Tines Page 95




Degelman Max Life™ Wear Teeth Page 104



Max Life[™] Harrow Tines to fit Summers & Rite Way Page 94 & 95



Max Life[™] Scrapers For Packers & Disks Page 92





Richmond Brothers Deep Rippers Page 89



Richmond Brothers Cast Sweeps & Chisel Plow Points Page 88



Richmond Brothers Shank Savers Page 90

Share Your Experience

Your feedback is important! It provides valuable insight on how we can improve existing products, helps us identify new opportunities, tells us what we're doing right and where to improve.

Fill in our customer satisfaction survey and your name is also entered into our monthly draw for BTT swag!

A member of our team may contact you using the information you provide to further discuss your comments.

Access The Survey

Fill out the form online by visiting

tillagetools.ca/company/customer-feedback/

OR

Scan the QR code below.

- 1. Open the camera app on your smart phone.
- 2. Point your phone at the QR code and hold steady for a few seconds to scan it.
- 3. When a notification appears at the top of your screen, tap on it. This will take you to the online entry form.
- 4. If a notification doesn't appear, go to Settings on your phone, enable QR code scanning under Camera, and then scan the QR code again.



SCAN USING YOUR SMART PHONE CAMERA

Contents

COMPANY PROFILE	4-9
REPLACEABLE TIPS	
SINGLE SHOOT	12-13
PAIRED ROW	14-15
SIDE BAND	16
FERTILIZER	17
PRECAUTIONS & RISK FACTORS	18
OPENERS TO FIT	
C-SHANK	
SEEDING OPENERS	19-24
FERTILIZER KNIVES	69-72
BOURGAULT	26-30
CASE, NEW HOLLAND & FLEXI-COIL	32-35
HORSCH	36-38
JOHN DEERE	40-41
MORRIS	42-47
SALFORD	48
SEED MASTER	49
VÄDERSTAD SEED HAWK	50-52
SPEED-LOC™	
SEEDING OPENERS	58-61
FERTILIZER KNIVES	65-68
MULTI-SHOOT OPENERS	
TITAN OPENER SYSTEM	54-55
VERSATILE OPENER SYSTEM (VOS)	56-57
SEED BOOTS	62-63
SPEED-LOC™ ADAPTERS	74-75
ACCESSORIES, DRIVERS & REPLACEMENT PARTS	76-77
ADAPTER CHART	78-79
TILLAGE	
SPEED-LOC™ SWEEPS & SPIKES	81-85
BOLT-ON SWEEPS, SPIKES & CHISELS	86-87
CAST SWEEPS & CHISEL PLOW POINTS	88
DEEP RIPPERS	89
SHANK SAVERS & NUGGETS	90
MAX LIFE™ SCRAPERS	92
MAX LIFE™ SWEEPS & SPIKES	93
MAX LIFE™ HARROW TINES	94-96
NIAUX 200 DISK BLADES	98-103
SPECIALTY PRODUCTS	104
ACCESSORIES & REFERENCE	
ACCESSORIES	106-107
INSTALLATION NOTES	108
BOLT LENGTH & FASTENER CHARTS	109-113
EXPANDED ASSEMBLIES	114-129
PRODUCT INDEX	130-131

This year was a successful one overall, and with this being our **30th anniversary, it's one for the record books**!

Ryan Olson, General Manager, and Joseph Bourgault, President, infront of the first press at the BTT plant in St. Brieux, Saskatchewan, Canada.

0

0

Diversifying and growing with new partnerships and products.

Many people will want to bury 2021 and the global COVID-19 pandemic deep in their scrapbooks. However, in agriculture manufacturing, this year was a successful one overall, and with this being our 30th anniversary, it's one for the record books!

We are proud to announce over 50 new products for the 2022 catalogue, along with several new patents, design registrations, and strategic partnerships. Here are some of the product highlights this year.

Original Degelman Parts

BTT has historically supplied many original parts to Degelman Industries and has collaborated to offer Degelman's "Engineered Tough" original manufactured parts to our customers through BTT's dealer network. Products include *Niaux* 200 Disk Blades and *MAX LIFETM* Scrapers that fit Degelman Pro-till and the Strawmaster X Disc Harrow, along with *MAX LIFETM* Harrow Tines designed to fit on all Degelman heavy harrows.

Richmond Brothers Equipment Tillage Tools

In addition to our already extensive tillage product line, we're excited to introduce Ultimate Tillage Tools manufactured by Richmond Brothers Equipment. This suite of products is available to fit many OEM models and includes ripper points, cast cultivator sweeps, chisel plow points, shank savers, bearing protectors, and nuggets.

Like our company, Richmond Brothers developed these products on their farm through a necessity for longer-lasting and higher performing wear parts. We strongly feel that a new standard will be set in wear and performance once these products are out in the field. Richmond Brothers have also begun distributing our products further into the United States, allowing us to reach Michigan, Indiana, Ohio, Illinois, Iowa, and Wisconsin.

Bourgault Product Innovations

Last year, BTT began providing aftermarket support for the Bourgault Mid Row Bander® disk blades. Since then, we've worked with Bourgault Industries to co-develop and test several new products, including various options for the 3330SE/3335QDA TriMax[™] drills. This includes a long-wear 1/2" fertilizer knife, the Trimax Tip double shoot opener, and multiple inline options. We also tested a 1/2" Mid Row Shank fertilizer knife with positive customer feedback. Limited sets will be offered in the field for 2022 as we continue perfecting these products.

We're incredibly excited about developing the patented TriMax[™] tip option which allows farmers to separate starter fertilizer from the seed without the straw management challenges that historically occur with dual knife machines. This tip is strategically designed to place starter fertilizer below and to the side of the seed, enhancing uptake of the starter nutrients and providing additional seed protection. This product will continue to see action in the field this coming spring and we expect it will develop into a differentiated option that will maximize yield on Bourgault machines in the future.

WearlQ Research & Development

In 2021, we invested heavily in product development and our R&D Department by expanding our team, equipment, robotics, and testing capabilities. We've developed several new products, including *MAX LIFE™* Scrapers, Power Hiller Tines, and Threshing Pins, along with our traditional products.

Through in-house testing, farm and OEM partnerships, and leveraging our teams' experience in wear, precision, and quality, we've been able to speed up product development, getting new and improved products to your field faster.

Investing Locally & Partnering Globally

Product supply was a significant concern for most farmers and manufacturers in 2021. An additional 7,800 square feet of warehouse and storage space was constructed to combat future supply concerns, ensuring we're in an excellent position to continue delivering high-quality parts when you need them the most.

A subsidiary, BTT UK, was also opened in the United Kingdom, expanding our presence, inventory, and warehousing capacity from our new base at Peterborough in Cambridgeshire. This investment allows us to adapt to local farm conditions while leveraging our R&D capabilities to enhance the experience for farmers in the UK.

Your Choice Has An Impact

The value of buying and supporting local became more apparent over the past couple years as companies struggle to recover from the impacts of the pandemic.

When you choose to buy from BTT, you can be assured that your well-earned dollars are being spent in the communities where you work and play. You're also contributing to economic stability and jobs, not only within our company but across the network of suppliers we work with.

Our purchasing is focused on quality, supply and value. We strive to purchase our materials in North America, understanding our choice has an impact too.

Thank you for your support over the last 30 years! We appreciate the opportunity to be a vital part of your farming operation. Have a great 2022, and we'll see you in the field!

Ryan Olson, General Manager

Helping You Succeed

At Bourgault Tillage Tools (BTT), we think you should expect a lot. We strive to deliver that with exceptional customer service, on-farm visits, high-quality North American-made products, and the best Warranty and Performance Guarantee in the market.

The demands and needs of each farm are unique. Our objective with on-farm visits is to help farmers become more efficient and profitable. We take the time to learn about your operation, discover what products you're currently using, and discuss seeding, fertilizing, and tilling challenges.

After getting a clear picture of existing practices, we review our product line to discuss options and solutions for your operation. Talking directly with our customers is valuable for our team also as it influences product development and helps us uncover opportunities for new projects.

We call this The BTT Difference, and these are just a few of the ways we go the extra mile to keep your operation growing.



Located in St. Brieux, Saskatchewan, Canada.



Dealer network stretching across 500+ locations.



An independent business, separate from Bourgault Industries since 1991.



Global distribution across Europe, UK, Australia, and North America.



A team of more than 65 employees in Canada, USA, and the UK.

BTT Performance Guarantee

BTT guarantees the product you purchase will perform to its designed specification under normal conditions. Under some adverse conditions, the performance of the product may be affected.

If the product does not perform its designed task within the first season of use, please inform us of the issue immediately and grant us the opportunity to visit your farm to assess the situation.

If we cannot correct the situation, we will guarantee you a 100% refund.

Failure to follow our recommendations will render the Performance Guarantee void. To learn more about adverse seeding conditions, see page 18.

Warranty

Warranty only covers defects in materials and workmanship and is limited to replacement of the failed part. It does not cover any consequential damages.

Warranty will not be provided on any BTT parts that have been used with non-original BTT parts.

To obtain warranty, the part must be returned to the dealer to complete the warranty claim form. An invoice must be provided.

All products (with the exception of harrow tines and disk blades) have a 3 Year Limited Warranty, at our discretion, from the date of purchase as follows:

- 1st year prorated to a maximum of 100%
- 2nd year prorated to a maximum of 70%
- 3rd year prorated to a maximum of 40%

Sweeps, Chisels & Spikes

These parts are warrantied (prorated based on wear) against failure due to breakage or bending unless worn excessively.

Excessive wear means:

- The wing of the sweep measures 60% or less of its original width.
- The material thickness is 60% or less of the original thickness. (Example: a new Bourgault sweep that is 0.250" thick x 0.60 = 0.150. At this point, and after that, warranty is void).

Quick Change Products

Effective January 1st, 2001, all products used on the 100 and 400 Series adapters will not be warrantied against loss. All products used on 200 and 410 Series adapters will be warrantied against loss.

Chrome & Carbide Tips

Carbide is warranted for loss only. Chipping of carbide is normal. If the brazing fails and the carbide falls off, return the part to the dealer.

Products with a chrome or carbide tip will not be warrantied against chipping related to installation issues unless the appropriate driver has been used.

Niaux 200 Disk Blades

Our disk blades have a lifetime warranty on breakage due to manufacturer defect.

MAX LIFE™ Harrow Tines

Harrow tines are warrantied from the date of purchase against breakage for three years, prorated to a maximum of 100%.

Trip Strength Considerations

Our seed openers need to perform in some challenging conditions, and we design our products with durability in mind. The end-user has the responsibility to make sure the machine is best suited to the operating conditions.

Proper trip strength will save you time and money. When determining the appropriate trip strength, some factors to consider are soil type, amount of rock, and type of seed opener used.

A heavy trip is not "one size fits all." Buying a seeding machine with heavier trips than required for proper penetration may result in:

- broken or damaged seed openers
- broken or bent shanks
- more rocks pulled to the surface

BTT reserves the right to limit warranty claims on trip strengths greater than 400 pounds.

Questions?

Please ask your Territory Manager or contact our Service & Warranty Manager directly at 1.800.878.7714.

Contact Us



Patrick Yeager Managing Director of Sales & Marketing C 306.921.7718



Cornelius Chomenchuk Assistant Sales Manager/ Manitoba Territory Manager **C** 204.724.2012



Jen Kjelshus Marketing Manager P 800.878.7714 Ext 240



Roger Schierman Alberta Territory Manager C 780.781.2134



Chris Miller Saskatchewan Territory Manager C 306.231.3244



Len Horvath BTT WEAR IQ Business Development C 306.921.6995



Ian Clayton-Bailey BTT UK Managing Director C +44 (0) 7876 563514



Rick Eberle USA Territory Manager C 701.381.8385



Dean Bigelow R&D Manager C 306.921.3888



Stuart Aldworth BTT UK & European Technical Manager C +44 (0) 7825 339483



Penny Ulledal Inside Sales P 800.878.7714 Ext 220



Dylan Theis Service & Warranty Manager C 306.921.4794



Kelly Stevenson BTT WEAR IQ Business Development C 306.921.7888



Rick Schemenauer Corporate Account Manager C 306.921.5967



Partners In Global Distribution

North America

F.P. Bourgault Tillage Tools Ltd.

Canada & Northern United States 200-5th Ave South, St. Brieux, SK, Canada SOK 3V0 P 1.800.878.7714 F 1.306.275.4720 tillagetools.ca

Australia

Bourgault Australia Pty Ltd. Australian Western Distribution Centre 70 Gillam Drive, Kelmscott, WA 6111

P 08-9399-9700 **bourgault.com**

Bourgault Australia Pty Ltd.

Australian Eastern Distribution Centre 604 Wagga Rd, Ettamogah, NSW 2640 P 02-6025-8298 bourgault.com

Europe & UK

Industriehof GmbH

Western & Central Europe Im Winkel 5 D-30900 Wedemark, Germany P +49 (0) 5130 60 72 0 industriehof.com

BTT UK LTD

United Kingdom Bukehorn Farm Bukehorn Road, Thorney Peterborough PE6 0QG P 01733 971 971 bttuk.com

Eastern Europe

Bourgault Industries Ltd. Head Office

Eastern Europe | Kiev P/F +38(044)563-71-91 bourgault.com

Bourgault Industries Ltd.

Russia | Krasnodar P +7(861)252-79-33

Bourgault Industries Ltd.

Kazakhstan | Kostanay P/F +7(7142) 223 955

LLC Kramp

Russia 142324 Moscow Region, Chekhov District, Industrial Zone Liutoretskoye 6 Bld. 1, Room 101 P +7-495-662-55-46 info.ru@kramp.com

OOO CanAgro

Russia | Omsk P +7(3812)551-500 can-agro.com

000 Industriehof

Russia Marshall Katukov Str. 20 123592 Moskau P +7(495) 105 98 46 industriehof.com

TOO CanAgro

Kazakhstan | Kokschetau P +7 (7162) 77 52 76 can-agro.com

TOO CT Agro

Kazakhstan | Kokschetau P +7(7162) 77 52 77 ctagro.com

High Quality. Great Value. North American-Made.



High Chrome Material

Replaceable tips are cast with high chrome material, increasing the life span of the tip.

Tungsten Carbide Inserts

The highest quality tungsten carbide is placed on our tips in-house. Extra-long carbide is used in extremely abrasive conditions, ensuring the longevity of the tip while maximizing seed bed utilization.

North American-Made

All of our primary wearing replaceable tips are made in North America, giving you the superior wear resistance you've come to expect from us.

Easy Installation

Quickly and easily install new tips with our bolt and nut combos, proven to work when roll pins won't.





Canadian Partners

Replaceable tips are cast by Leth Iron in Lethbridge, Alberta, Canada using only the best materials available. Look for their mark on BTT products!



Replaceable Tips

- Single Shoot
- Paired Row
- Side Band
- Fertilizer

Single Shoot Replaceable Tips

These tips use bolt and nut combo 200-BNC-3100 for installation.



200-TIP-0511

CARBIDE TIP

1/2" (13mm) tip with carbide insert on the nose. Not recommended in highly abrasive conditions.



200-TIP-0800

CHROME TIP

3/4" (19mm) tip. Not recommended in highly abrasive conditions.



200-TIP-0801

CARBIDE TIP

3/4" (19mm) tip with carbide insert on the nose.



200-TIP-0802

CARBIDE TIP

3/4" (19mm) tip with extra long carbide on the nose for highly abrasive conditions.



200-TIP-0803

CARBIDE TIP

3/4" (19mm) tip with extra long carbide on the nose and sides for highly abrasive conditions. The same as 200-TIP-0802, with the addition of side carbide inserts.



200-TIP-0811

VERTICAL CARBIDE TIP

3/4" (19mm) vertical tip with extra long carbide on the nose for highly abrasive conditions.



200-TIP-1011

VERTICAL CARBIDE TIP

1" (25mm) vertical tip with double carbide insert. Recommended for rocky and highly abrasive conditions.



200-TIP-2011

CARBIDE SPREAD TIP

2" (51mm) tip with carbide insert on the nose to fracture the ground. Carbide inserts on the underside of the wings to maintain a sharp cutting edge.



200-TIP-3000

CHROME SPREAD TIP

3" (76mm) tip. Not recommended in highly abrasive conditions.



200-TIP-3001

CARBIDE SPREAD TIP

3" (76mm) tip with carbide insert on the nose and hard facing on the underside of the wings.



200-TIP-3011

CARBIDE SPREAD TIP

3" (76mm) tip with carbide insert on the nose to fracture the ground. Carbide inserts on the underside of the wings to maintain a sharp cutting edge.



200-TIP-4011

CARBIDE SPREAD TIP

4" (102mm) tip with carbide insert on the nose to fracture the ground. Carbide inserts on the underside of the wings to maintain a sharp cutting edge.



610-TIP-0802

CARBIDE SPREAD TIP

3/4" (19mm) long-wearing single shoot tip with extra long carbide on the nose for highly abrasive conditions. Used for seeding or fertilizing (not for double shooting).

Fits VOS (Versatile Opener System). See page 56-57.



200-BNC-3100

BOLT & NUT COMBO

Single shoot tips require this bolt and nut combo for installation.

Do not over tighten the bolt. Turn bolt in by hand until the shoulder of the bolt makes contact with the nut before torquing to 84 in/lbs or 7 ft/lbs (9.5Nm). **Over torquing will result in difficultywhen removing.**

The bolt and nut should be replaced when changing the tip to maintain locking ability of the nut.

Paired Row Replaceable Tips

These tips use bolt and nut combo 200-BNC-3100 for installation.



610-TIP-4041

CARBIDE TIP

4" (102mm) paired row cast chrome tip with carbide insert on the nose for excellent penetration and wear resistance.

Carbide inserts on the underside of the wing to maintain a sharp cutting edge.

This paired row liquid or granular double shoot tip has no vertical seed/fertilizer separation.



610-TIP-3581

CARBIDE TIP

3-1/2" (89mm) paired row cast chrome tip with 3/4" (19mm) vertical separation of liquid, granular, or aqua NH3 fertilizer.

Carbide insert on the nose for excellent penetration and wear resistance. Carbide inserts on the underside of the wing maintain a sharp cutting edge.

Carbide inserts at the back underside of the wings seal the fertilizer trench prior to seed placement.

Fits VOS (Versatile Opener System). See page 56-57.

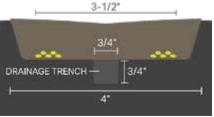


610-TIP-4030

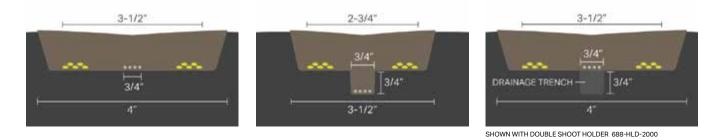
CARBIDE TIP

4" (102mm) paired row cast tip with carbide insert on the nose for excellent penetration and wear resistance.

Carbide inserts on the underside of the wing to maintain a sharp cutting edge. This paired row liquid or granular double shoot tip has no vertical seed/fertilizer separation.



SHOWN WITH SINGLE SHOOT HOLDER 688-HLD-1000





610-TIP-4081 / 4082

CARBIDE TIP

4" (102mm) paired row cast chrome tip with carbide insert on the nose for excellent penetration and wear resistance. These tips have 3/4"(19mm) vertical separation of granular, liquid, aqua NH3 or aqua NH3 + phos fertilizer.

Carbide inserts on the underside of the wing maintain a sharp cutting edge. Carbide inserts on the back underside of the wings seal the fertilizer trench prior to seed placement.

610-TIP-4082 has additional carbide below the wings, along the sides of the fertilizer trench, to provide extra-wear life.

Not recommended for use on Case IH 800/900 or NH P2070.

Fits VOS (Versatile Opener System). See page 56-57.



610-TIP-6082

CARBIDE TIP

6" (152mm) paired row cast tip with carbide insert on the nose for excellent penetration and wear resistance. These tips have 3/4" (19mm) vertical separation of liquid, granular, aqua NH3 or aqua NH3 + phos fertilizer.

Carbide inserts on the underside of the wing maintain a sharp cutting edge. Carbide inserts on the back underside of the wings seal the fertilizer trench prior to seed placement. Additional carbide is placed along the sides of the fertilizer trench, below the wings, to provide extra-wear life.

Fits VOS (Versatile Opener System). See page 56-57.



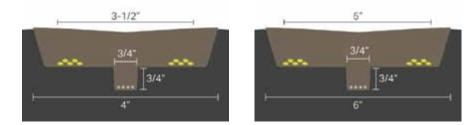
200-BNC-3100

BOLT & NUT COMBO

Paired row tips require this bolt and nut combo for installation.

Do not over tighten the bolt. Turn bolt in by hand until the shoulder of the bolt makes contact with the nut before torquing to 84 in/lbs or 7 ft/lbs (9.5Nm). **Over torquing will result in difficultywhen removing.**

The bolt and nut should be replaced when changing the tip to maintain locking ability of the nut.



SEED

Drawings for illustration purposes only. All measurements shown are approximate. Results may vary with multiple factors including soil conditions, ground speed, fan speeds, application rates, and more. In less than ideal conditions, mixing between seed and fertilizer may occur. See precautions and risk factors on page 18.

Side Band Replaceable Tips

These tips use bolt and nut combo 200-BNC-3100 for installation.





612-TIP-0711 612-TIP-0712 CHROME TIP

Side band cast chrome tip with carbide inserts on the nose and the wing for excellent penetration and wear resistance.

The seed is placed in a 3/4" (19mm) band onto a firm, unfractured seedbed. Fertilizer is delivered in a band off to the side (right or left) on the same level as the seedbed.

612-TIP-0711 LEFT WING 612-TIP-0712 RIGHT WING 614-TIP-2711 614-TIP-2712 CARBIDE TIP

Side band cast chrome tip with carbide inserts on the nose and the wing for excellent penetration and wear resistance. A carbide wafer on the bottom of the fertilizer trough prevents bottom wear and keeps the fertilizer trench open.

The seed is placed in a 1-1/2" (38mm) band 3/4" (19mm) above and to the side of the fertilizer row after the fertilizer trench has been closed by the wing.

614-TIP-2711 LEFT WING 614-TIP-2712 RIGHT WING



200-BNC-3100

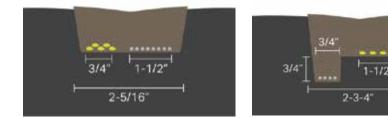
BOLT & NUT COMBO

Side band tips require this bolt and nut combo for installation.

Do not over tighten the bolt. Turn bolt in by hand until the shoulder of the bolt makes contact with the nut before torquing to 84 in/lbs or 7 ft/lbs (9.5Nm). Over torquing will result in difficultywhen removing.

The bolt and nut should be replaced when changing the tip to maintain locking ability of the nut.

NOTE All wings on side band openers must be pointing inward to center of seeding unit to prevent plugging when turning. Customers should order half left wing and half right wing openers.



SEED SEED FERTILIZER

Drawings for illustration purposes only. All measurements shown are approximate. Results may vary with multiple factors including soil conditions, ground speed, application rates, fan speeds, and more. In less than ideal conditions, mixing between seed and fertilizer may occur. See precautions and risk factors on page 18.

REPLACEABLE TIPS

Fertilizer Replaceable Tips

These tips use bolt and nut combo 600-BNC-5000 for installation.



600-TIP-3011

CHROME TIP

3/4" (19mm) chrome tip.

Fits 410, 599, 600, 602 & 607 Series fertilizer knife holders.



600-TIP-7500

CARBIDE TIP

3/4" (19mm) chrome tip with carbide on the nose.

Fits 410, 599, 600, 602 & 607 Series fertilizer knife holders.



600-TIP-7501

CARBIDE TIP

3/4" (19mm) chrome tip with extra long carbide on the nose.

Fits 410, 599, 600, 602 & 607 Series fertilizer knife holders.



600-TIP-7502

CARBIDE TIP

3/4" (19mm) chrome tip with extra long carbide on the nose.

Fits 410, 599, 600, 602 & 607 Series fertilizer knife holders.



600-TIP-7507

CARBIDE TIP & WING

3/4" (19mm) carbide tip and wing for liquid application. This allows vertical and horizontal separation when double-shooting with liquid.

Only used with 600-KNH-7562. See page 24.



600-BNC-5000

BOLT & NUT COMBO

Used to secure 600 series tips onto the 410, 599, 600 & 602 Series fertilizer knife holders.

The nut (600-NUT-3754) and bolt (600-BLT-5004) can be ordered separately.

The bolt and nut should be replaced when changing the tip to maintain locking ability of the nut.

Multi-Shoot Opener Precautions & Risk Factors

The development and increased use of multi-shoot openers for one-pass seed and fertilizer placement often brings up the question of how much fertilizer can be safely placed with the seed without causing germination problems or seedling damage. The answer to this question is very complex. In less than ideal conditions, mixing between seed and fertilizer may occur.

It is our company's policy not to recommend or endorse specific "safe" rates of fertilizer for multi-shoot openers due to the wide variance in the precautions and risk factors listed below. Most of our openers are tested at independent research facilities to verify only the placement of seed and fertilizer. We suggest that producers consult their local agronomist to establish acceptable fertilizer rates for their unique seeding conditions.

Consider These Factors When Using Multi-Shoot Openers:

FERTILIZER SOURCE: Depending on the type of fertilizer used, damage can occur either through NH3 toxicity, salt effects, or a combination of both, as in the case with blended fertilizer.

FERTILIZER RATES: Typically, the risk of crop seedling injury increases with higher fertilizer rates.

CROP TYPE: Crops vary in their ability to tolerate seed-placed fertilizer with cereals being able to withstand more than oilseeds, and pulses falling somewhere in between.

SEED QUALITY: With everything else being equal, seed with poor vigor will suffer more damage from seed-placed fertilizer than seeds with high vigor. If seed vigor is questionable, have it tested.

SOIL MOISTURE: With soil at or near saturation point, the toxic effects of fertilizer are diluted and seeds can germinate, and develop, with few problems. If conditions are very dry, reduce the amount of fertilizer placed near the seed.

SOIL TEXTURE: Fine textured soils such as clay or clay loam tend to reduce toxic effects over coarse or sandy soils because of their ability to hold more water and absorb toxic free NH3.

ORGANIC MATTER: Higher levels of organic matter (OM) in a soil lessen the risk of damage. For example, when there are reduced levels of OM on dry, eroded hilltops, seedlings are more prone to injury.

SEEDBED UTILIZATION (SBU): This is the proportion of the seedbed used for seed and fertilizer placement. As SBU increases, the crops tolerance to higher rates of seed-placed fertilizer increases. Ex: 2" openers on 10" row spacing have a SBU of 20%.

SEEDING DEPTH, PACKING & SPEED: These may compromise seed and fertilizer placement as well as the overall quality of the seeding operation.

ADVERSE SEEDING CONDITIONS: Excessively wet or dry soil at time of seeding can cause erratic seed placement, poor seed-to-soil contact and poor separation, which will also affect the amounts of seed placed fertilizer you can apply.

EXCESS AIR VOLUME: Higher air volumes can result in seed and fertilizer being blown out of the trench or mixing of seed and fertilizer in the trench.

If any of the above conditions are less than ideal, it is advisable to reduce your fertilizer rate accordingly.

FERTILIZER TYPES







GRANULAR N

NON-FREEZE NH3

Bourgault Tillage Tools | 2022 Product Catalogue

Openers to Fit C-Shank

Single & Multi-Shoot Options



047-ASY-1000 047-KNH-1000

SINGLE SHOOT OPENER

FITS: 47° and 50° C-shank

FERTILIZER TYPE: Starter Fertilizer w/ Seed Only

TUBE SIZE: 1-1/4" (32mm) O.D.

BOLT HOLE SPACING: 1-3/4" to 2-1/2" (44 - 64mm) slotted hole spacing provides the ability to fit many other makes and models.

TIP OPTIONS: Any 200 Series Single Shoot Replaceable Tip, allowing you to choose the right tip for your conditions. **Tips sold separately.** See pages 12-13.

OVERVIEW: Seed is delivered through the precision funnel opening. The front delivery provides precise seed delivery and reduces plugging with better soil flow. Extra hard surfacing on critical wear areas increases the life of the holder.

NOTES: Installation bolts sold separately. 047-ASY-1000 uses Grade 8 carriage bolts and **047-KNH-1000** uses plow bolts. See page 108. For an expanded view of this opener see page 114.

047-KNH-1000 is only used directly beside the Bourgault MRB® for improved trash clearance. Not sold as a complete set, must be ordered separately. Customers must look at the machine to determine what quantity of shanks are directly beside the MRB®.

50° shanks require 880-WDG-0300 or **880-WDG-0301.** See page 106.



047-ASY-1005P

SINGLE SHOOT OPENER

FITS: 47° and 50° C-shank

FERTILIZER TYPE: Starter Fertilizer w/ Seed Only + Liquid Phos or just Liquid Phos

TUBE SIZE:

Granular: 1-1/4" (32mm) O.D. **Liquid Phos:** 3/16" (5mm) O.D. This can be converted to work with 1/4" (6mm) I.D. delivery hoses with **880-ASY-1010**. See page 106.

BOLT HOLE SPACING: 1-3/4" to 2-1/2" (44 - 64mm) slotted hole spacing provides the ability to fit many other makes and models.

TIP OPTIONS: Any 200 Series Single Shoot Replaceable Tip, allowing you to choose the right tip for your conditions. **Tips sold separately.** See pages 12-13.

OVERVIEW: Liquid Phos is delivered onto the seed bed, below the seed. The seed is delivered through the precision funnel opening. Front delivery provides precise seed delivery and reduces plugging with better soil flow. Extra hard surfacing on critical wear areas increases the life of the holder.

NOTES: Installation bolts sold

separately. Use Grade 8 carriage bolts. See page 108.

50° shanks require either 880-WDG-0300 or 880-WDG-0301. See page 106.

For an expanded view of this opener see page 114.



047-VRT-1040

SINGLE SHOOT OPENER

FITS: 47° C-shank

FERTILIZER TYPE: Starter Fertilizer w/ Seed Only

TUBE SIZE: 1-1/4" (32mm) O.D.

BOLT HOLE SPACING: 1-3/4" (44mm)

TIP OPTIONS: Comes with 1" (25mm) welded tip with extra carbide for long-lasting wear life.

OVERVIEW: The vertical approach of this opener reduces rock pulling and soil throw.

NOTES: Installation bolts sold separately. Use plow bolts. See page 108.

Interested in BTT Products?

With the BTT Demo Program you can try before you buy.

See page 53 for details.



050-KNH-0812

SINGLE SHOOT OPENER

FITS: 47° and 50° C-shank

FERTILIZER TYPE: Starter Fertilizer w/ Seed Only

TUBE SIZE: 1-1/4" (32mm) O.D.

BOLT HOLE SPACING: 1-3/4" to 2-1/2" (44 - 64mm) slotted bolt hole spacing provides the ability to fit many different makes and models.

TIP OPTIONS:

- 200-TIP-1011
- 200-TIP-2011
- 200-TIP-3000
- 200-TIP-3001
- 200-TIP-3011
- 200-TIP-4011

Tips sold separately. See pages 12-13.

OVERVIEW: The rear delivery of this opener provides extra trash clearance.

NOTES: Installation bolts sold

separately. Use Grade 8 hex head bolts. See page 112.

Due to plugging, this opener is not recommended with tips:

- 200-TIP-0511
- 200-TIP-0800
- 200-TIP-0801
- 200-TIP-0802
- 200-TIP-0803
- 200-TIP-0811



599-KNH-7540

SINGLE SHOOT OPENER

FITS: 47° C-shank

FERTILIZER TYPE: Starter Fertilizer w/ Seed Only

TUBE SIZE: 1-1/4" (32mm) O.D.

BOLT HOLE SPACING: 1-3/4" (44mm)

TIP OPTIONS:

- 3/4" (19mm) tips:
- 600-TIP-7500
- 600-TIP-7501
- 600-TIP-7502
- 3" (76mm) tip:
- 600-TIP-3011

Tips sold separately. See page 17.

OVERVIEW: This opener is designed for a better fit on the Bourgault Shank. The larger tip provides extra long wear while reducing wear on the holder.

NOTES: Installation bolts sold separately. Use Grade 8 hex head

bolts. See page 111 & 112.

600-KNH-7540

600-KNH-7540 600-KNH-7640

SINGLE SHOOT OPENER

FITS: 47° and 50° C-shank

FERTILIZER TYPE: Starter Fertilizer w/ Seed Only

TUBE SIZE:

600-KNH-7540: 1-1/4" (32mm) O.D. 600-KNH-7640: 1-1/2" (38mm) O.D.

BOLT HOLE SPACING: 1-3/4" to

2-1/2" (44 - 64mm) slotted bolt hole spacing provides the ability to fit many different makes and models.

TIP OPTIONS:

3/4" (19mm) tips:

- 600-TIP-7500
- 600-TIP-7501
- 600-TIP-7502
- 3" (76mm) tip:
- 600-TIP-3011

Tips sold separately. See page 17.

OVERVIEW: The larger tip on these holders provides extra long wear while reducing wear on the holder.

410-KNH-7540 is also available to fit the 410 Series *Speed-Loc™*. See page 67.

NOTES: Installation bolts sold separately. Use Grade 8 hex head bolts. See page 111 & 112.



610-ASY-4020

PAIRED ROW OPENER

SEED PLACEMENT: Seed is directed rearward through the tip which places the seed in two rows onto a firm, unfractured seedbed.

FERTILIZER PLACEMENT: Fertilizer is delivered on the same level, between the rows of seed. In less than ideal conditions, mixing between seed and fertilizer may occur. **See precautions and risk factors on page 18.**

DISTURBANCE: Ultra-low draft, low disturbance and smoother fields.

BOLT HOLE SPACING: 1-3/4" to 2-1/2" (44 - 64mm) slotted hole spacing provides the ability to fit many other makes and models.

TIP OPTIONS: Replaceable cast chrome tip (610-TIP-4041) with carbide inserts on the nose and narrow carbide on the cutting edges of the wings for great penetration. **Assemblies on this page include the tip.**

PACKER RECOMMENDATION: 4" (102mm) or wider.

OVERVIEW: Hard facing is placed on critical wear points to ensure a long-lasting holder. The streamlined holder design reduces plugging and allows for better trash clearance. Designed for use with 1-1/4" (32mm) O.D. hose. Bushings available for smaller hoses.

These openers provide the flexibility to easily switch between Granular and Liquid fertilizer. The above openers are available with Liquid Phos options. Please call the factory for more information.

NOTES: Installation bolts sold separately. Use Grade 8 carriage bolts. See page 108.

When installing on 50° shanks other than Bourgault or **Ezee-On use wedge 880-WDG-0300 or 880-WDG-0301.** See page 106.

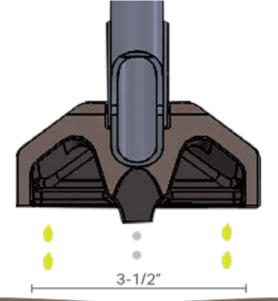
For an expanded view of these openers see page 120.

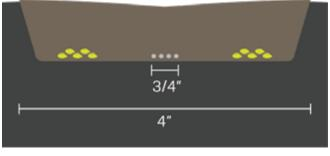


OPENERS TO FIT C-SHANK

610-ASY-4026

PAIRED ROW OPENER





SEED ••• FERTILIZER

REAR VIEW

Drawings for illustration purposes only. All measurements shown are approximate. Results may vary with multiple factors including soil conditions, ground speed, application rates, fan speeds, and more. In less than ideal conditions, mixing between seed and fertilizer may occur. See precautions and risk factors on page 18.

For guaranteed delivery of multi-shoot openers, place orders by January 31st.



610-ASY-2711G 610-ASY-2712G

SIDE BAND OPENER

SEED PLACEMENT: The seed is placed 3/4" (19mm) above and to the side of the fertilizer row, the tip's wing seals the fertilizer trench.

FERTILIZER PLACEMENT: Fertilizer is placed in the center 3/4" (19mm) below the seed bed. In less than ideal conditions, mixing between seed and fertilizer may occur. **See precautions and risk factors on page 18.**

BOLT HOLE SPACING: 1-3/4" to 2-1/2" (44 - 64mm) slotted hole spacing provides the ability to fit many other makes and models.

TIP OPTIONS: Replaceable cast chrome tip with extra long carbide inserts on the nose of the tip for excellent penetration and wear resistance. Top face of wing is covered with two carbide inserts providing excellent wear resistance. Assemblies on this page include the tip.

PACKER RECOMMENDATION: 3" (76mm) or wider. **V-Packer not recommended with these openers.**

OVERVIEW: Hard facing is placed on critical wear points to ensure a long-lasting holder and proper seed placement. The streamlined holder design reduces plugging and allows for better trash clearance. Designed for use with 1-1/4" (32mm) O.D. hose. Bushings available for smaller hoses.

NOTES: Installation bolts sold separately. Use Grade 8 carriage bolts. See page 108.

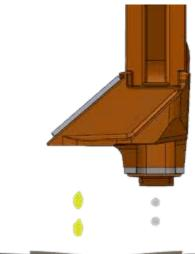
When installing on 50° shanks other than Bourgault or Ezee-On use wedge 880-WDG-0300 or 880-WDG-0301. See page 106.

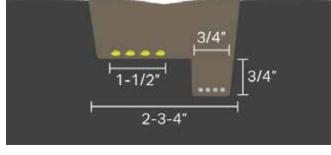
For an expanded view of these openers see page 118.



610-ASY-2711L 610-ASY-2712L

SIDE BAND OPENER





SEED ••• FERTILIZER

REAR VIEW

Drawings for illustration purposes only. All measurements shown are approximate. Results may vary with multiple factors including soil conditions, ground speed, application rates, fan speeds, and more. In less than ideal conditions, mixing between seed and fertilizer may occur. See precautions and risk factors on page 18.

	ASY-0711	610-ASY-0711GP	612-ASY-0711LP
G	<u>G</u> P	0	
NOT AVAILABLE	610-ASY-0711GP 610-ASY-0712GP	NOT AVAILABLE	610-ASY-0711LP 610-ASY-0712LP
612-ASY-0711 612-ASY-0712	612-ASY-0711GP 612-ASY-0712GP	612-ASY-0711L 612-ASY-0712L	612-ASY-0711LP 612-ASY-0712LP
SIDE BAND OPENERS			

SEED PLACEMENT: The seed is placed in a 3/4" (19mm) band onto a firm, unfractured seedbed. The 610 GP & LP openers deliver the liquid phos below the seed. The 612 GP & LP openers deliver the liquid phos on top of the seed.

FERTILIZER PLACEMENT: Fertilizer is delivered in a band off to the side (right or left) on the same level as the seed. In less than ideal conditions, mixing between seed and fertilizer may occur. **See precautions and risk factors on page 18.**

DISTURBANCE: Unique design of the tip provides low disturbance, low draft and smoother fields.

TIP OPTIONS: Replaceable cast chrome tip (612-TIP-0711 & 612-TIP-0712) with carbide inserts on the nose of the tip and the wing for excellent penetration and wear resistance. Narrow carbide cutting edge on the wing for exceptional penetration. Assemblies on this page include the tip.

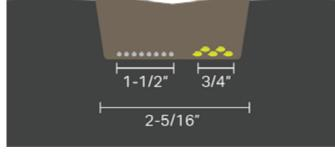
PACKER RECOMMENDATIONS: 2-1/4" (57mm) or wider.

OVERVIEW: Hard facing is placed on critical wear points to ensure a long-lasting holder and proper seed placement. The streamlined holder design reduces plugging and allows for better trash clearance. Designed for use with 1-1/4" (32mm) O.D. hose. Bushings available for smaller hoses.

NOTES: Installation bolts sold separately. Use Grade 8 carriage bolts. See page 108.

When installing on 50° shanks other than Bourgault or Ezee-On use wedge 880-WDG-0300 or 880-WDG-0301. See page 106.

For an expanded view of these openers see page 117.



SEED ••• FERTILIZER

REAR VIEW

Drawings for illustration purposes only. All measurements shown are approximate. Results may vary with multiple factors including soil conditions, ground speed, application rates, fan speeds, and more. In less than ideal conditions, mixing between seed and fertilizer may occur. See precautions and risk factors on page 18.

NOTE All wings on side band openers must be pointing inward to center of seeding unit to prevent plugging when turning. Customers should order half left wing and half right wing openers.

OPENERS TO FIT C-SHANK



600-KNH-7562

SIDE BAND OPENER

FITS: 47° and 50° C-shank

FERTILIZER TYPE: Liquid N

TUBE SIZE: Granular: 1-1/4" (32mm) O.D. **Liquid:** 1/4" (6mm) O.D.

BOLT HOLE SPACING: 1-3/4" to 2-1/2" (44 - 64mm) slotted bolt hole spacing provides the ability to fit many different makes and models.

TIP OPTIONS: Replaceable highchrome tip (600-TIP-7507) is protected with a carbide insert on the nose and a solid carbide wing. The carbide placement provides sharp cutting edges for excellent penetration.

Tip sold separately. See page 17.

OVERVIEW: These unique side band openers provide good horizontal separation with a slight vertical seed/ fertilizer separation. They work well when used with a pressurized liquid system. The replaceable tips ensure high-wear points can be replaced at a lower cost.

NOTES: Installation bolts sold separately. Use 1/2" Grade 8 hex head bolts. See page 112.



610-HLD-2080HD

VOS (VERSATILE OPENER SYSTEM)

FITS: 47° and 50° C-shank

FERTILIZER TYPE: Multiple options. See pages 56-57.

OVERVIEW: This holder is part of the VOS (Versatile Opener System) which gives you the flexibility to choose the right tip and fertilizer tubes for your needs.

Designed for use in rocky conditions, this opener has two plates welded to the sides of the funnel to help strengthen it, making it stiffer and less prone to bending in extreme conditions.

Components and tip sold separately. See pages 56-57.

NOTES: Installation bolts sold separately. Use Grade 8 carriage bolts. See page 108.

When installing on 50° shanks other than Bourgault or Ezee-On, you will require 880-WDG-0300 or 880-WDG-0301. See page 106.



SHOWN WITH 620-TIP-0510 & 620-SSH-1000

620-HLD-5000

TITAN OPENER SYSTEM

FITS: 47° and 50° C-shank

FERTILIZER TYPE: Multiple options. See pages 54-55.

OVERVIEW: This holder is part of the Titan Opener System, an innovative system giving you the most horizontal and vertical seed separation. This system gives you the flexibility to choose the right tip, seed shoe and fertilizer tubes for your needs.

Components sold separately. See pages 54-55.

NOTES: Installation bolts sold separately. Use 1/2" x 2-1/4" Grade 8 hex head bolts. See page 112.



Improved Wear. Exceptional value.

The $MAX LIFE^{TM}$ process infuses tungsten carbide onto the harrow tine creating the toughest and most economical option available. BTT applies its MAX LIFE coating to tines manufactured by S3 Wireform, which are known for consistency and longer coil life. Field tests have proven that MAX LIFE tines outlast regular tines by a minimum of 6X.

SEE MAX LIFE HARROW TINE OPTIONS ON PAGE 94-95.

Openers to Fit Bourgault

Bourgault PHD, 3330SE Series PLD & 3335QDA Series PLD



333-KNF-1000 333-KNF-1010

FERTILIZER KNIFE

FITS: Bourgault 3330 & 3335

FERTILIZER TYPE: N/A

TUBE SIZE: N/A

BOLT HOLE SPACING: N/A

TIP OPTIONS: N/A

OVERVIEW: This is the replacement fertilizer knife portion as supplied by the OEM for this drill. Carbide applied to the nose for longer wear.

333-KNF-1000 replaces OEM #9366-49.

333-KNF-1010 has extra hard surfacing on the sides for long wear and replaces OEM #9366-99.

NOTES: Installation bolts sold separately. Use 5/8" x 2-1/2" Grade 8 hex head bolts and locking nuts. See page 112.

333-KNF-2000

SINGLE SHOOT SEED OPENER

FITS: Bourgault 3330 & 3335

FERTILIZER TYPE: N/A

TUBE SIZE: N/A BOLT HOLE SPACING: N/A

TIP OPTIONS: N/A

OVERVIEW: This is the replacement seeding knife portion as supplied by the OEM for this drill. Replaces OEM #9366-25.

Long wear back swept carbide approach angle for minimal soil disturbance around the opener.

NOTES: Installation bolts

sold separately. Use 1/2" x 1-3/4" Grade 8 hex head bolts and locking nuts. See page 112.



333-KNF-0511 333-KNF-0512

INLINE BENT OFFSET SINGLE SHOOT SEED OPENER

FITS: Bourgault 3330 & 3335

FERTILIZER TYPE: N/A

TUBE SIZE: N/A

BOLT HOLE SPACING: N/A

TIP OPTIONS: N/A

OVERVIEW: This inline fully welded replacement single shoot seeding opener has carbide and hard surfacing for extra long wear life.

333-KNF-0511 LEFT 333-KNF-0512 RIGHT

NOTES: Installation bolts sold separately. Use 1/2" x 1-3/4" Grade 8 hex head bolts and locking nuts. See page 112.



333-ASY-0711 333-ASY-0712

INLINE OFFSET SINGLE SHOOT SEED OPENER

FITS: Bourgault 3330 & 3335

FERTILIZER TYPE: N/A

TUBE SIZE: N/A

BOLT HOLE SPACING: N/A TIP OPTIONS:

- 612-TIP-0711 (LEFT)
- 612-TIP-0712 (RIGHT)

OVERVIEW: This inline single shoot seeding opener has a replaceable tip with extra long wear life. Seed is placed to the side of the opener.

333-ASY-0711 LEFT 333-ASY-0712 RIGHT

NOTES: Installation bolts sold separately. Use 1/2" x 1-3/4" Grade 8 hex head bolts and locking nuts. See page 112.

NOTE All wings on side band openers must be pointing inward to center of seeding unit to prevent plugging when turning. Customers should order half left wing and half right wing openers.

All product and company names are trademarksTM or registered[®] trademarks of their respective holders. Use of them does not imply any affiliation with or endorsement by them. Bourgault, Bourgault PHD, Bourgault 3330 and 3335 and any other use and/or mentions of their name and/or product designations are the property and registered trademarks of Bourgault Industries Ltd.



050-MRS-5030 050-MRS-5031

MID ROW SHANK FERTILIZER KNIFE

FITS: Bourgault MRS

FERTILIZER TYPE: Granular + NH3, Granular + Liquid

TUBE SIZE: NH3: 1/2" (12mm) O.D. Liquid: 1/4" (6mm) O.D. stainless steel

Granular: 1-3/4" (44mm) O.D.

BOLT HOLE SPACING: 1-3/4" (44mm) shank bolt hole spacing.

TIP OPTIONS: N/A

OVERVIEW: This 1/2" wide low disturbance Mid Row Shank fertilizer knife is a low maintenance alternative to Mid Row Banders. It has double carbide on the nose as well as hard facing above the carbide and on the sides for longer wear.

050-MRS-5030 applies both NH3 and Granular.

050-MRS-5031 applies both Liquid and Granular.

NOTES: Installation bolts included.



680-ASY-1000 680-HLD-1000

SINGLE SHOOT OPENER

FITS: Bourgault PHD

FERTILIZER TYPE: Starter Fertilizer w/ Seed Only

TUBE SIZE: 1-1/4" (32mm) O.D.

TIP OPTIONS: Any 200 Series Single Shoot Replaceable Tip, allowing you to choose the right tip for your conditions. **Tips sold separately.** See pages 12-13.

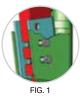
OVERVIEW: Seed is delivered through the precision funnel opening. Front delivery provides precise seed delivery and reduces plugging with better soil flow. Extra hard surfacing on critical wear areas increases the life of the holder and reduces breakage in rocky conditions.

NOTES: Installation bolts sold

separately. Use 3/8" x 2-1/4" Grade 8 carriage bolts. See page 108. When installing use bolt holes pictured in Fig. 1.

680-HLD-1000 does not have a bushing.

For an expanded view of this opener see page 115.





680-ASY-1000P 680-HLD-1000P

SINGLE SHOOT OPENER

FITS: Bourgault PHD

FERTILIZER TYPE: Starter Fertilizer w/ Seed Only + Liquid Phos or just Liquid Phos

TUBE SIZE:

Granular: 1-1/4" (32mm) O.D. **Liquid Phos:** 3/16" (5mm) O.D. This can be converted to work with 1/4" (6mm) I.D. delivery hoses with 880-ASY-1010. See page 106.

TIP OPTIONS: Any 200 Series Single Shoot Replaceable Tip, allowing you to choose the right tip for your conditions. **Tips sold separately.** See pages 12-13.

OVERVIEW: Liquid phos is delivered onto the seed bed, below the seed. Seed is delivered through the precision funnel opening. Front delivery provides precise seed delivery and reduces plugging with better soil flow. Extra hard surfacing on critical wear areas increases the life of the holder and reduces breakage in rocky conditions.

NOTES: Installation bolts sold

separately. Use 3/8" x 2-1/4" Grade 8 carriage bolts. See page 108. When installing use bolt holes pictured in Fig. 1.

680-HLD-1000P does not have a bushing.

For an expanded view of this opener see page 115.



Check out scraper options to fit Bourgault packers on page 92.





FITS: Bourgault PHD

SEED PLACEMENT: Seed is placed in a 3/4" (19mm) band onto a firm, unfractured seedbed. The GP & LP openers deliver the liquid phos below the seed.

FERTILIZER PLACEMENT: Fertilizer is delivered in a band off to the side (right or left) on the same level as the seed. In less than ideal conditions, mixing between seed and fertilizer may occur. **See precautions and risk factors on page 18**.

DISTURBANCE: Unique design of the tip provides low disturbance, low draft and smoother fields.

TIP OPTIONS: Replaceable cast chrome tip (612-TIP-0711 & 612-TIP-0712) with carbide inserts on the nose and the wing for excellent penetration and wear resistance. Narrow carbide cutting edge on the wing for exceptional penetration. Assemblies on this page include the tip.

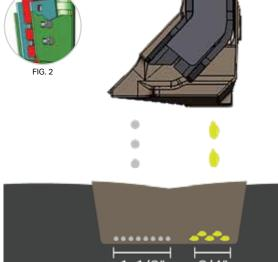
PACKER RECOMMENDATIONS: 2-1/4" (57mm) or wider.

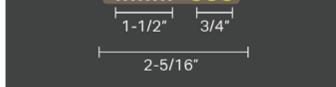
OVERVIEW: Hard facing is placed on critical wear points to ensure a long-lasting holder and proper seed placement. The streamlined holder design reduces plugging and allows for better trash clearance.

NOTES: Installation bolts sold separately. Use 3/8" x 2-1/4" Grade 8 carriage bolts. See page 108.

When installing use bolt holes pictured in Fig. 2.

For an expanded view of these openers see page 117.





SEED ••• FERTILIZER

REAR VIEW

Drawings for illustration purposes only. All measurements shown are approximate. Results may vary with multiple factors including soil conditions, ground speed, application rates, fan speeds, and more. In less than ideal conditions, mixing between seed and fertilizer may occur. See precautions and risk factors on page 18.



FITS: Bourgault PHD

SEED PLACEMENT: The seed is placed 3/4" (19mm) above and to the side of the fertilizer row, the tip's wing seals the fertilizer trench. The GP & LP openers deliver the liquid phos on top of the seed.

FERTILIZER PLACEMENT: Fertilizer is placed in the center 3/4" (19mm) below the seed bed. In less than ideal conditions, mixing between seed and fertilizer may occur. **See precautions and risk factors on page 18**.

TIP OPTIONS: Replaceable cast chrome tip (614-TIP-2711 & 614-TIP-2712) with extra long carbide inserts on the nose of the tip for excellent penetration and wear resistance. Top face of wing is covered with two carbide inserts and heel of fertilizer trench has a u-shaped carbide wafer, providing a longer wear life. Assemblies on this page include the tip.

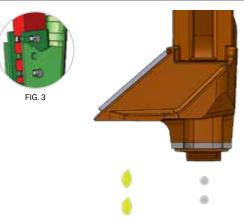
PACKER RECOMMENDATION: 4-1/2" (114mm) Semi-Pneumatic Packer recommended. V-Packer not recommended with these openers.

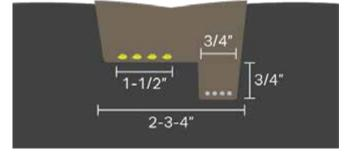
OVERVIEW: Hard facing is placed on critical wear points to ensure a long-lasting holder and proper seed placement. The streamlined holder design reduces plugging and allows for better trash clearance.

NOTES: Installation bolts sold separately. Use 3/8" x 2-1/4" Grade 8 carriage bolts. See page 108.

When installing use bolt holes pictured in Fig. 3.

For an expanded view of these openers see page 118.





----- SEED ••• FERTILIZER

REAR VIEW

Drawings for illustration purposes only. All measurements shown are approximate. Results may vary with multiple factors including soil conditions, ground speed, application rates, fan speeds, and more. In less than ideal conditions, mixing between seed and fertilizer may occur. See precautions and risk factors on page 18.



682-ASY-2063 682-ASY-2064

SIDE BAND OPENER

FITS: Bourgault PHD

FERTILIZER TYPE: Double Shoot Liquid N. For Pressurized NH3 please see your pressurized system dealer for more information on tube sizing and inserts.

SEED PLACEMENT: The slim body provides a low draft and low soil disturbance for better trash clearance, while ensuring great seed placement. The seed is placed in a 3/4" (19mm) band onto a firm, unfractured seedbed.

FERTILIZER PLACEMENT: Liquid N or Pressurized NH3 openers are fitted with a 1/4" (6mm) O.D. stainless steel tube which places fertilizer behind the wing and 1-1/2" outward to the side away from the seed band. This provides increased separation of seed and fertilizer. In less than ideal conditions, mixing between seed and fertilizer may occur. **See precautions and risk factors on page 18**.

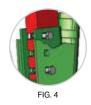
TIP OPTIONS: Cast chrome tip with extra long carbide inserts on the nose of the tip provides excellent penetration and wear resistance. Top face of the wing is covered with two carbide inserts providing a longer wear life. The tip is non-replaceable and welded to the seed boot.

PACKER RECOMMENDATIONS: 2-1/4" (57mm) or wider.

LIQUID PHOS OPTIONS: The P opener delivers liquid phos on top of the seed row. A 1/4" (6mm) stainless steel tube is welded to the back of the seed boot.

NOTES: Installation bolts sold separately. Use 3/8" x 2-1/4" Grade 8 carriage bolts. See page 108. When installing on a Bourgault PHD use bolt holes pictured in Fig. 4.

For an expanded view of these openers see page 116.





Original Degelman Wear Parts

Built by BTT for Degelman and now available at BTT dealers!



AVAILABLE SPRING 2022 Degelman Pro-Till Niaux 200 Disks Page 99 & 100



Concave disks do an excellent job of tilling and inverting the soil. The action of the disc depends on the speed. The biggest advantage this disk offers is durability and longevity.



Notched concave disks provide a very aggressive cutting edge that is well suited for soil penetration. These disks are a good choice for residue management.

NEW

MAX LIFE[™] Scrapers Page 92



MAX LIFE scrapers will significantly increase the life and performance of your roller scrapers. The tungsten carbide tipped scrapers maintain their original length and shape, resulting in a clean roller and a more consistent field finish.

MAX LIFE[™] Harrow Tines Page 95

The *MAX LIFE* process infuses tungsten carbide onto the harrow tine creating the toughest and most economical option available. Aftermarket *MAX LIFE* Harrow Tines last 6X longer than competitor tines and fit Degelman Heavy Harrows.



Openers to Fit CNH

Case IH, New Holland, Flexi-Coil & Concord



684-KNH-1010

SINGLE SHOOT OPENER

FITS: Case IH 800 / 900, New Holland P2070 / 2075, Flexi-Coil PD5700 / 7200



FERTILIZER TYPE: Starter Fertilizer w/ Seed Only

TUBE SIZE: 1-1/4" (32mm) O.D.

TIP OPTIONS: Any 200 Series Single Shoot Replaceable Tip, allowing you to choose the right tip for your conditions. **Tips sold separately.** See pages 12-13.

OVERVIEW: This single shoot opener is designed to clear heavy trash build up, the narrow design allows for more accurate seed placement behind the tip. Extra hard surfacing on critical wear areas increases the life of the holder. This holder has an extra set of bolt holes on the body for deeper seed placement where required.

NOTES: Installation bolts sold separately. Use 1/2" x 2" Grade 8 hex head bolts. See page 112.

Standard installation uses the bottom holes (pictured red in Fig. 5). For 1.5" more depth use the top holes (pictured yellow in Fig. 5).



694-KNH-1000

SINGLE SHOOT OPENER

FITS: (84° Shanks Only) Case IH ATX 700, Flexi-Coil 5500, New Holland P2060

FERTILIZER TYPE: Starter Fertilizer w/ Seed Only + Liquid Phos or just Liquid Phos

TUBE SIZE:

Granular: 1-1/4" (32mm) O.D.

TIP OPTIONS: Any 200 Series Single Shoot Replaceable Tip, allowing you to choose the right tip for your conditions. Tip should not be wider than packer. **Tips sold separately.** See pages 12-13.

OVERVIEW: This single shoot opener applies Liquid Phos on top of the seed, the narrow design allows for more accurate seed placement behind the tip. Extra hard surfacing on critical wear areas increases the life of the holder.

NOTES: Installation bolts sold separately. Use 1/2" x 2-1/4" Grade 8 hex head bolts. See page 112.



Check out scraper options to fit CNH packers on page 92.



OPENERS TO FIT CASE IH, NEW HOLLAND & FLEXI-COIL



694-ASY-4020G

PAIRED ROW OPENER

FITS: Case IH ATX 700, New Holland P2060, Flexi-Coil 5500, Concord (84° shanks only)

SEED PLACEMENT: Seed is directed rearward through the tip which places the seed in two rows onto a firm, unfractured seedbed.

FERTILIZER PLACEMENT: Fertilizer is delivered on the same level, between the rows of seed. In less than ideal conditions, mixing between seed and fertilizer may occur. **See precautions and risk factors on page 18.**

DISTURBANCE: Ultra-low draft, low disturbance and smoother fields.

TIP OPTIONS: Replaceable cast chrome tip (610-TIP-4041) with carbide inserts on the nose and narrow carbide on the cutting edges of the wings for great penetration. **Assemblies on this page include the tip.**

PACKER RECOMMENDATION: 4" (102mm) or wider.

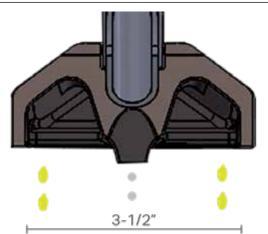
OVERVIEW: Hard facing is placed on critical wear points to ensure a long-lasting holder. The streamlined holder design reduces plugging and allows for better trash clearance. Designed for use with 1-1/4" (32mm) O.D. hose.

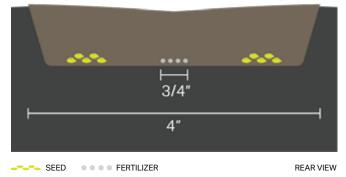
These openers provide the flexibility to easily switch between Granular and Liquid fertilizer. The above openers are available with liquid phos options. Please call the factory for more information.

NOTES: Installation bolts sold separately.

Use 1/2" x 2-1/4" Grade 8 hex head bolts. See page 112.

For an expanded view of these openers see page 120.





Drawings for illustration purposes only. All measurements shown are approximate. Results may vary with multiple factors including soil conditions, ground speed, application rates, fan speeds, and more. In less than ideal conditions, mixing between seed and fertilizer may occur. See precautions and risk factors on page 18.



FITS: ¹Case IH 800 / 900, NH P2070 / P2075, Flexi-Coil PD5700 / 7200, ²Case IH ATX 700, NH P2060, Flexi-Coil 5500, Concord (84° shanks only)

SEED PLACEMENT: The seed is placed 3/4" (19mm) above and to the side of the fertilizer row, the tip's wing seals the fertilizer trench and firms up the seed bed. The GP & LP openers deliver the liquid phos on top of the seed.



FERTILIZER PLACEMENT: Fertilizer is placed in the center 3/4" (19mm) below the seed bed. In less than ideal conditions, mixing between seed and fertilizer may occur. **See precautions and risk factors on page 18.**

TIP OPTIONS: Replaceable cast chrome tip with extra long carbide inserts on the nose of the tip for excellent penetration and wear resistance. Top face of wing is covered with two carbide inserts and heel of fertilizer trench has a u-shaped carbide wafer, providing a longer wear life. Assemblies on this page include the tip.

PACKER RECOMMENDATION: 3" (76mm) or wider. V-Packer not recommended.

OVERVIEW: Hard facing is placed on critical wear points to ensure a long-lasting holder and proper seed placement. The streamlined holder design reduces plugging and allows for better trash clearance.

NOTES: Installation bolts sold separately.

684 openers use 1/2" x 2" Grade 8 hex head bolts. 694 openers use 1/2" x 2-1/4" Grade 8 hex head bolts. See page 112.

When installing 684 openers use bottom holes for standard installation (pictured red in Fig. 6). Use top holes to add 3° more pitch (pictured yellow in Fig. 6).

For an expanded view of these openers see page 119.

NOTE All wings on side band openers must be pointing inward to center of seeding unit to prevent plugging when turning. Customers should order half left wing and half right wing openers.

*All product and company names are trademarks[™] or registered[®] trademarks of their respective holders. Use of them does not imply any affiliation with or endorsement by them. Case IH, New Holland, Flexi-Coil and any other use and/or mentions of their name and/or product designations are the property and registered trademarks of CNH Industrial America LLC. Concord and any other use and/or mentions of their name and/or product designations are the property and registered trademarks of Amity Technology.



694-HLD-5000

TITAN OPENER SYSTEM

FITS: (84° Shanks Only) Case IH ATX 700, Concord, New Holland P2060, Flexi-Coil 5500

FERTILIZER TYPE: Multiple options. See pages 54-55.

OVERVIEW: This holder is part of the Titan Opener System, an innovative system giving you the most horizontal and vertical seed separation. This system gives you the flexibility to choose the right tip, seed shoe and fertilizer tubes for your needs. Shown with 620-TIP-0510 and 620-SSH-1000.

Components sold separately. See pages 54-55.

NOTES: Installation bolts sold separately. Use 1/2" x 2-12" Grade 8 hex head bolts. See page 112.



I recently purchased a new 900 Case IH drill and was having some isues with the CASE openers plugging. I was also looking at options for replacing just the tips and not the whole opener. After trying a few BTT openers with vertical seed/fertilizer separation, I switched over to a full set and have been very happy with them so far. There was no more plugging and horsepower to pull the drill dropped by about 10%.

Glen Kratchmer, Saskatchewan, Canada



Openers to Fit Horsch

VOS (Versatile Opener System) Fits Horsch Sprinter & Co





Sustainable Farming. Reduced Input Costs.

- 1. Drill into a wide variety of situations across a range of soil types.
- 2. Minimized soil disturbance and draft due to low rake angle design.
- 3. Less draft and reduced wear rates at a lower cost per hectare.
- 4. Even crop establishment due to greater consistency in seed and fertilizer placement.
- 5. Increased moisture retention.





"In 2018 we changed to VOS and it was a real game changer! We thought that the knock-on points we were using previously created low disturbance, but the VOS single shoot is something else. I had to check that the field had been drilled, and even questioned the student to make sure he had done the job!

The main reason we changed was because of how VOS distributes the fertilizer; alternative openers just spray the fertilizer on the soil after the coulter. I wanted the fertilizer to be under the seed or at least under the soil. VOS does just this, plus I can go straight from rape seed to beans without changing anything on the drill leg."

Leigh Donger, Peacock Farm





"We'd been min-tilling OSR ground and found that producing satisfactory seedbeds that would allow for the timely and reliable establishment of the crop without them drying out and losing moisture was becoming more and more difficult to achieve. I'd looked at a number of competing drill coulters but was always drawn back to the level of low disturbance of the VOS.

We spent a few hours with Stuart discussing how the coulter would work and the types of soil conditions we'd expect to be working in, and we finally concluded the VOS would suit our needs. We have to date achieved an acreage of 4,655 and believe we will successfully break the 5,000 acre barrier."

James Mayes, Bentfield Bury Farms (Sentry Ltd)



SHOWN WITH 200-TIP-0802

688-HLD-1000 W/ 200-TIP-0802

SINGLE SHOOT OPENER

FITS: Horsch 84° Shank

FERTILIZER TYPE: Starter Fertilizer w/ Seed Only

TUBE SIZE: 1-1/4" (32mm) O.D.

TIP OPTIONS:

- 200-TIP-0802
- 200-TIP-1011
- 200-TIP-2011
- 200-TIP-3011
- 610-TIP-4030

Tips sold separately. See pages 12-15.

OVERVIEW: This single shoot opener has a narrow design allowing for more accurate seed placement behind the tip. Extra hard surfacing on critical wear areas increases the life of the holder. This holder comes with a second set of holes allowing you to adjust the pitch by 3° when required.

NOTES: Installation bolts sold separately. Purchase through your local dealer. Use M16 x 55 10.9 hex head bolts. Standard installation uses the bottom holes (pictured red in Fig. 7), for 4° more pitch use the top holes (pictured yellow in Fig. 7).

Hose clamps used to secure seed hoses from drill are sold separately.



*All product and company names are trademarks™ or registered® trademarks of their respective holders. Use of them does not imply any affiliation with or endorsement by them. Horsch and any other use and/or mentions of their name and/or product designations are the property and registered trademarks of Horsch Maschinen GmbH.



SHOWN WITH 610-TIP-4030

688-HLD-1000 W/ 610-TIP-4030

SINGLE SHOOT OPENER

FITS: Horsch 84° Shank

FERTILIZER TYPE: Starter Fertilizer w/ Seed Only

TIP OPTIONS:

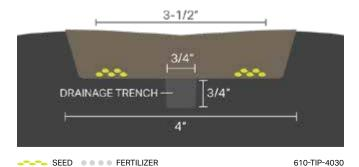
- 200-TIP-0802
- 200-TIP-1011
- 200-TIP-2011 •
- 200-TIP-3011 ٠
- 610-TIP-4030

Tips sold separately. See pages 12-15.

OVERVIEW: This single shoot opener has a narrow design allowing for more accurate seed placement behind the tip. Extra hard surfacing on critical wear areas increases the life of the holder. This holder comes with a second set of holes allowing you to adjust the pitch by 3° when required.

Components sold separately. See pages 56-57.

NOTES: Installation bolts sold separately. Purchase through your local dealer. Use M16 x 55 10.9 hex head bolts. Standard installation uses the bottom holes (pictured red in Fig. 7), for 4° more pitch use the top holes (pictured yellow in Fig. 7).



Drawings for illustration purposes only. All measurements shown are approximate. Results may vary with multiple factors including soil conditions, ground speed, application rates, fan speeds, and more. In less than ideal conditions, mixing between seed and fertilizer may occur. See precautions and risk factors on page 18.



688-HLD-2000

PAIRED ROW OPENER

FITS: Horsch 84° Shank

SEED PLACEMENT: Seed is directed rearward through the tip which places the seed in two rows onto a firm, unfractured seedbed.

FERTILIZER PLACEMENT:

Fertilizer is delivered on the same level, between the rows of seed. In less than ideal conditions, mixing between seed and fertilizer may occur. See precautions and risk factors on page 18.

TIP OPTIONS:

• 610-TIP-4041

• 610-TIP-4030

Tips sold separately.

See pages 14-15.

OVERVIEW: Hard facing is placed on critical wear points. The streamlined holder design reduces plugging and allows for better trash clearance. Designed for use with 1-1/4" (32mm) O.D. hose. These openers provide the flexibility to easily switch between granular and liquid fertilizer.

NOTES: Installation bolts sold

separately. Purchase through your local dealer. Use M16 x 55 10.9 hex head bolts. Standard installation uses the bottom holes (pictured red in Fig. 8), for 4° more pitch use the top holes (pictured yellow in Fig. 8).





688-HLD-2080 W/ 610-TIP-4082

VOS (VERSATILE OPENER SYSTEM)

FITS: Horsch 84° Shank

FERTILIZER TYPE: Multiple options. See pages 56-57.

TIP OPTIONS:

- 610-TIP-0802
- 610-TIP-3581
- 610-TIP-4082
- 610-TIP-6082

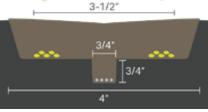
Tips sold separately. See pages 12-15.

OVERVIEW: This holder is part of the VOS (Versatile Opener System) which gives you the flexibility to choose the right tip and fertilizer tubes for your needs. This holder comes with a second set of holes allowing you to adjust the pitch by 3° when required. Components sold separately. See pages 56-57.

NOTES: Installation bolts sold

separately. Purchase through your local dealer. Use M16 x 55 10.9 hex head bolts. Standard installation uses the bottom holes (pictured red in Fig. 8), for 4° more pitch use the top holes (pictured yellow in Fig. 8).





SHOWN WITH 620-TIP-0510 & 620-SSH-1000



688-HLD-5000

TITAN OPENER SYSTEM

FITS: Horsch 84° Shank

FERTILIZER TYPE: Multiple options. See pages 54-55.

OVERVIEW: This holder is part of the Titan Opener System, an innovative system giving you the most horizontal and vertical seed separation. This system gives you the flexibility to choose the right tip, seed shoe and fertilizer tubes for your needs. Components sold separately. See pages 54-55.

NOTES: Installation bolts sold

separately. Purchase through your local dealer. Use M16 x 55 10.9 hex head bolts.

2-3/4" Center to Center



SEED • • • • FERTILIZER

Drawings for illustration purposes only. All measurements shown are approximate. Results may vary with multiple factors including soil conditions, ground speed, application rates, fan speeds, and more. In less than ideal conditions, mixing between seed and fertilizer may occur. See precautions and risk factors on page 18.

610-TIP-4082



Ultimate Tillage Tools

Now available through BTT dealers!

Dig deep into the dirt, not your wallet.

Products manufactured by Richmond Brothers Equipment are built rugged using a chrome-cast formula with superior abrasion and impact-resistant qualities. Their line of ultimate tillage tools withstands long-term wear and tear, reducing your cost per acre.



Fertilizer Knives to Fit John Deere

John Deere P500 & 1870 Conserva Pak Air-Hoe Drill

TIP OPTIONS:

- 200-TIP-0801
- 200-TIP-0802
- 200-TIP-0803
- 200-TIP-0811

Tips Sold Separately. See page 12.

OVERVIEW: The body and fertilizer tubes are narrow with additional hard-surfacing on critical wear areas to increase the life of the holder.

650-ACC-1000 bracket is required on single fertilizer knives and limits the tripping distance of the knives.

650-ACC-1010 bracket is required for 650-HLD-1000GN and 650-HLD-1000GL. Required on units prior to 2017.

Brackets sold separately. Mounting bolts included. See page 122.

NOTES: Use roll pins to install. Must be purchased through your John Deere dealer. For an expanded view of these openers see page 122.



650-HLD-1001

FERTILIZER TYPE: Liquid or NH3 TUBE SIZE: 0.4" O.D. stainless steel pipe NOTES: Use with 650-ACC-1000.



650-HLD-1000L

FERTILIZER TYPE: Liquid TUBE SIZE: 1/4" (6mm) O.D. stainless steel pipe

NOTES: Use with 650-ACC-1000.





*All product and company names are trademarks[™] or registered[®] trademarks of their respective holders. Use of them does not imply any affiliation with or endorsement by them. John Deere and 1870 Conserva Pak are the registered trademarks of Deere & Company.



650-HLD-1000GL

FERTILIZER TYPE: Granular & Liquid

TUBE SIZE: 1/4" (6mm) O.D. stainless steel and 1-1/4" (32mm) O.D. granular pipe

NOTES: Use with 650-ACC-1010



650-HLD-1000G

FERTILIZER TYPE: Granular TUBE SIZE: 1-1/4" (32mm) O.D. NOTES: Use with 650-ACC-1000.



650-HLD-1000N

FERTILIZER TYPE: NH3 TUBE SIZE: 1/2" (12mm) O.D. NH3 pipe NOTES: Use with 650-ACC-1000.



650-HLD-1000GN

FERTILIZER TYPE: Granular & NH3 TUBE SIZE: 1/2" (12mm) O.D. NH3 and 1-1/4" (32mm) O.D. granular pipe NOTES: Use with 650-ACC-1010

Seed Openers to Fit John Deere

John Deere P500 & 1870 Conserva Pak Air-Hoe Drill



650-ASY-0712P

SIDE BAND OPENER

FERTILIZER TYPE: Starter Fertilizer w/ Seed Only + Liquid Phos or just Liquid Phos

TUBE SIZE:

Granular: 1-1/4" (32mm) O.D. Liquid Phos: 3/16" (5mm) O.D. This can be converted to work with 1/4" (6mm) I.D. delivery hoses with 880-ASY-1010. See page 106.

TIP OPTIONS: Cast chrome tip (612-TIP-0711 & 612-TIP-0712) with carbide inserts on the nose and the wing for excellent penetration and wear resistance. The seed is placed in a 3/4" (19mm) band onto a firm, unfractured seed bed. Assembly includes the tip.

OVERVIEW: The seed is directed to the side through the holder which places the seed in one row off to the side on a firm, unfractured seed bed. Extra hard surfacing on critical wear areas increases the life of the holder. 650-ASY-0711 LEFT / 0712 RIGHT 650-ASY-0711P LEFT / 0712P RIGHT - Liquid phos option

NOTES: Installation bolts sold separately. Use M8x30 Class 10.9 carriage head bolts. Purchase through your John Deere dealer. For an expanded view of this opener see page 123.



650-ASY-3011 650-ASY-3011P

PAIRED ROW OPENER

FERTILIZER TYPE: Starter Fertilizer w/ Seed Only + Liquid Phos or just Liquid Phos

TUBE SIZE:

Granular: 1-1/4" (32mm) O.D. Liquid Phos: 3/16" (5mm) O.D. This can be converted to work with 1/4" (6mm) I.D. delivery hoses with 880-ASY-1010. See page 106.

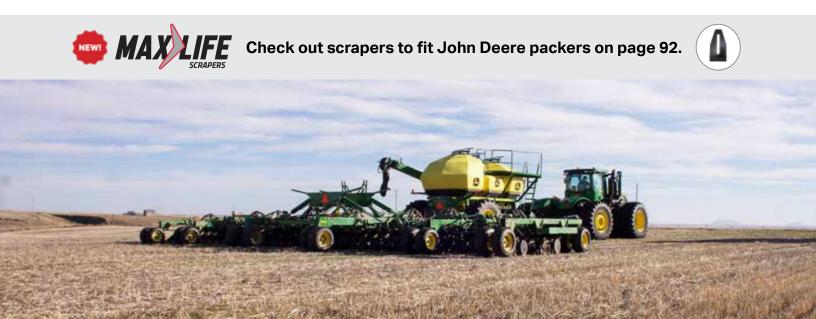
TIP OPTIONS: 3" (76mm) cast chrome tip (200-TIP-3011) with carbide insert on the nose to fracture the ground. Carbide inserts on the underside of the wings maintain a sharp cutting edge. Assembly includes the tip.

OVERVIEW: The seed is directed rearward through the holder which places the seed in two rows onto a firm, unfractured seed bed. Extra hard surfacing on critical wear areas increases the life of the holder. For Liquid Phos option order 650-ASY-3011P.

NOTES: Installation bolts sold separately.

Use M8x30 Class 10.9 carriage head bolts (purchase through your John Deere dealer). For an expanded view of this opener see page 123.

NOTE All wings on side band openers must be pointing inward to center of seeding unit to prevent plugging when turning. Customers should order half left wing and half right wing openers.



Openers to Fit Morris

Morris Maxim Edge On, Contour I, Contour II & Quantum



work with 1/4" (6mm) I.D. delivery hoses with 880-ASY-1010. See page 106.

TIP OPTIONS: Any 200 Series Single Shoot Replaceable Tip, allowing you to choose the right tip for your conditions. Tips sold separately. See pages 12-13.

OVERVIEW: Liquid phos is delivered onto the seed bed, below the seed. Seed is delivered through the precision funnel opening. Front delivery provides precise seed delivery and reduces plugging with better soil flow. Extra hard surfacing on critical wear areas increases the life of the holder and reduces breakage in rocky conditions.

NOTES: Installation bolts sold separately.

Use 3/8" x 2-1/4" Grade 8 carriage bolts. See page 108.

680-HLD-1000 and 680-HLD-1000P do not have bushings.

For an expanded view of this opener see page 115.

See page 106. TIP OPTIONS: Any 200 Series Single Shoot Replaceable Tip, allowing you to choose the right tip for your conditions. Tips sold separately. See pages 12-13.

OVERVIEW: This single shoot opener applies liquid phos on top of the seed, the narrow design allows for more accurate seed placement behind the tip. Extra hard surfacing on critical wear areas increases the life of the holder

683-KNH-1000 and 693-KNH-1000 are available without the liquid phos tubes.

NOTES: Installation bolts sold separately.

Use 1/2" x 2" Grade 8 hex head bolts. See page 112.





673-HLD-2080

VOS (VERSATILE OPENER SYSTEM)

FITS: Morris Maxim Edge On

FERTILIZER TYPE: Multiple options. See pages 56-57.

OVERVIEW: This holder is part of the VOS (Versatile Opener System) which gives you the flexibility to choose the right tip and fertilizer tubes for your needs.

Components sold separately. See pages 56-57.

NOTES: Installation bolts sold separately.

Use 3/8" x 2-1/4" Grade 8 carriage bolts. See page 108.

683-HLD-2080¹ 693-HLD-2080^{2, 3}

VOS (VERSATILE OPENER SYSTEM)

FITS: ¹Morris Contour I, ²Morris Contour II, ³Morris Quantum

FERTILIZER TYPE: Multiple options. See pages 56-57.

OVERVIEW: This holder is part of the VOS (Versatile Opener System) which gives you the flexibility to choose the right tip and fertilizer tubes for your needs.

Components sold separately. See pages 56-57.

NOTES: Installation bolts sold separately. Use 1/2" x 2" Grade 8 hex head bolts. See page 112.

tillagetools.ca | 1.800.878.7714



FITS: Morris Maxim Edge On

SEED PLACEMENT: The seed is placed in a 3/4" (19mm) band onto a firm, unfractured seedbed. The GP & LP openers deliver the liquid phos on top of the seed.

FERTILIZER PLACEMENT: Fertilizer is delivered in a band off to the side (right or left) on the same level as the seed. In less than ideal conditions, mixing between seed and fertilizer may occur. **See precautions and risk factors on page 18.**

DISTURBANCE: Unique design of the tip provides low disturbance, low draft and smoother fields.

TIP OPTIONS: Replaceable cast chrome tip (612-TIP-0711 & 612-TIP-0712) with carbide inserts on the nose of the tip and the wing for excellent penetration and wear resistance. Narrow carbide cutting edge on the wing for exceptional penetration. Assemblies on this page include the tip.

PACKER RECOMMENDATIONS: 2-1/4" (57mm) or wider.

OVERVIEW: Hard facing is placed on critical wear areas to ensure a long-lasting holder and proper seed placement. The streamlined holder design reduces plugging and allows for better trash clearance. Designed for use with 1-1/4" (31mm) O.D. hose. Bushings available for larger hoses. See page 106.

NOTES: Installation bolts sold separately.

Use 3/8" x 2-1/4" Grade 8 carriage bolts. See page 108.

For an expanded view of these openers see page 117.






----- SEED ••• FERTILIZER

REAR VIEW

Drawings for illustration purposes only. All measurements shown are approximate. Results may vary with multiple factors including soil conditions, ground speed, application rates, fan speeds, and more. In less than ideal conditions, mixing between seed and fertilizer may occur. See precautions and risk factors on page 18.

NOTE All wings on side band openers must be pointing inward to center of seeding unit to prevent plugging when turning. Customers should order half left wing and half right wing openers.



FITS: 1 Morris Maxim Edge On, 2 Morris Contour I

SEED PLACEMENT: The seed is placed 3/4" (19mm) above and to the side of the fertilizer row, the tip's wing seals the fertilizer trench. The GP & LP openers deliver the liquid phos on top of the seed.

FERTILIZER PLACEMENT: Fertilizer is placed in the center 3/4" (19mm) below the seed bed. In less than ideal conditions, mixing between seed and fertilizer may occur. **See precautions and risk factors on page 18.**

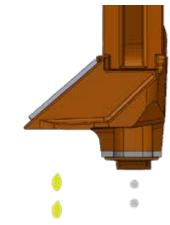
TIP OPTIONS: Replaceable cast chrome tip (614-TIP-2711 & 614-TIP-2712) with extra long carbide inserts on the nose of the tip for excellent penetration and wear resistance. Top face of wing is covered with two carbide inserts and heel of fertilizer trench has a u-shaped carbide wafer, providing a longer wear life. Assemblies on this page include the tip.

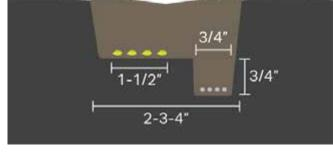
PACKER RECOMMENDATION: 3" (76mm) or wider. V-Packer not recommended.

OVERVIEW: Hard facing is placed on critical wear points to ensure a long-lasting holder and proper seed placement. The streamlined holder design reduces plugging and allows for better trash clearance. Designed for use with 1-1/4" (31mm) O.D. hose. Bushings available for larger hoses. See page 106.

NOTES: Installation bolts sold separately. 680 openers use 3/8" x 2-1/4" Grade 8 carriage bolts. See page 108. **683 openers** use 1/2" x 2" Grade 8 hex head bolts. See page 112.

For an expanded view of these openers see page 118.





SEED ••• FERTILIZER

REAR VIEW

Drawings for illustration purposes only. All measurements shown are approximate. Results may vary with multiple factors including soil conditions, ground speed, application rates, fan speeds, and more. In less than ideal conditions, mixing between seed and fertilizer may occur. See precautions and risk factors on page 18.

NOTE All wings on side band openers must be pointing inward to center of seeding unit to prevent plugging when turning. Customers should order half left wing and half right wing openers.

OPENERS TO FIT MORRIS



682-ASY-2063 682-ASY-2064

SIDE BAND OPENER

FITS: Morris Maxim Edge On

FERTILIZER TYPE: Double Shoot Liquid N. For Pressurized NH3 please see your pressurized system dealer for more information on tube sizing and inserts.

SEED PLACEMENT: The slim body provides a low draft and low soil disturbance for better trash clearance, while ensuring great seed placement. The seed is placed in a 3/4" (19mm) band onto a firm, unfractured seedbed.

FERTILIZER PLACEMENT: Liquid N or Pressurized NH3 openers are fitted with a 1/4" (6mm) O.D. stainless steel tube which places fertilizer behind the wing and 1-1/2" outward to the side away from the seed band. This provides increased separation of seed and fertilizer. In less than ideal conditions, mixing between seed and fertilizer may occur. **See precautions and risk factors on page 18.**

TIP OPTIONS: Cast chrome tip with extra long carbide inserts on the nose of the tip provides excellent penetration and wear resistance. Top face of the wing is covered with two carbide inserts providing a longer wear life. The tip is non-replaceable and welded to the seed boot.

PACKER RECOMMENDATIONS: 2-1/4" (57mm) or wider.

LIQUID PHOS OPTIONS: The P opener delivers liquid phos on top of the seed row. A 1/4" (6mm) stainless steel tube is welded to the back of the seed boot.

NOTES: Installation bolts sold separately. Use 3/8" x 2-1/4" Grade 8 carriage bolts. See page 108.

For an expanded view of these openers see page 116.

NOTE All wings on side band openers must be pointing inward to center of seeding unit to prevent plugging when turning. Customers should order half left wing and half right wing openers.

For guaranteed delivery of multi-shoot openers, place orders by January 31st.





683-ASY-4020G1

693-ASY-4020G2

PAIRED ROW OPENERS

FITS: ¹Morris Contour I, ²Morris Contour II & Morris Quantum

SEED PLACEMENT: Seed is directed rearward through the tip which places the seed in two rows onto a firm, unfractured seedbed.

FERTILIZER PLACEMENT: Fertilizer is delivered on the same level, between the rows of seed. In less than ideal conditions, mixing between seed and fertilizer may occur. **See precautions and risk factors on page 18.**

DISTURBANCE: Ultra-low draft, low disturbance and smoother fields.

TIP OPTIONS: Replaceable cast chrome tip (610-TIP-4041) with carbide inserts on the nose and narrow carbide on the cutting edges of the wings for great penetration. **Assemblies on this page include the tip.**

PACKER RECOMMENDATION: 4" (102mm) or wider.

OVERVIEW: Hard facing is placed on critical wear points to ensure a long-lasting holder. The streamlined holder design reduces plugging and allows for better trash clearance.

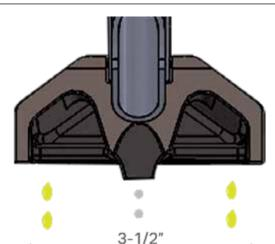
Designed for use with 1-1/4" (32mm) O.D. hose. Bushings available for larger hoses.

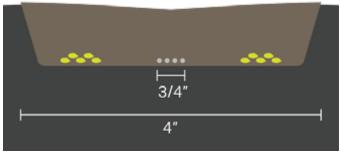
These openers provide the flexibility to easily switch between Granular and Liquid fertilizer. The above openers are available with liquid phos options. Please call the factory for more information.

NOTES: Installation bolts sold separately.

Use 1/2" x 2" Grade 8 hex head bolts. See page 112.

For an expanded view of these openers see page 120.





SEED ••• FERTILIZER

REAR VIEW

Drawings for illustration purposes only. All measurements shown are approximate. Results may vary with multiple factors including soil conditions, ground speed, application rates, fan speeds, and more. In less than ideal conditions, mixing between seed and fertilizer may occur. See precautions and risk factors on page 18.

^{*}All product and company names are trademarks[™] or registered[®] trademarks of their respective holders. Use of them does not imply any affiliation with or endorsement by them. Morris, Morris Contour I, Morris Contour I, Morris Quantum, Morris Maxim and any other use and/or mentions of their name and/or product designations are the property and registered trademarks of Morris Industries Ltd.

Fertilizer Knives to Fit Salford

Salford Independent Series

FERTILIZER TYPES: Granular N, NH3,

Liquid N, Granular N + NH3, Granular N + Liquid N

TUBE SIZE:

Granular: 1-1/2" (38mm) O.D. NH3: 1/2" (12mm) O.D. Liquid: 1/4" (6mm) O.D. stainless steel Non-Freeze NH3: 1/2" (12mm) O.D.

TIP OPTIONS:

- 3/4" (19mm) tips:
- 600-TIP-7500
- 600-TIP-7501
- 600-TIP-7502

3" (76mm) tip:

- 600-TIP-3000
- 600-TIP-3001
- 600-TIP-3011

Tips sold separately. See page 17.

OVERVIEW: Fits 84° shanks. Body and fertilizer tubes are narrow with additional hard-surfacing on critical wear areas to increase the life of the holder. This opener features adjustment holes that allow you to adjust the height of the opener by 1.375" (35mm).

NON-FREEZE VERSION: NH3 is delivered through a nylon insert, insulating the NH3 from the knife. This prevents the moist soil from freezing and building up on the knife, keeping it narrow to reduce disturbance with minimal gassing off. Designed to work with Cold Flow NH3 units.



*All product and company names are trademarks[™] or registered[®] trademarks of their respective holders. Use of them does not imply any affiliation with or endorsement by them. Salford and any other use and/or mentions of their name and/or product designations are the property and registered trademarks of Salford Group, Inc.



48

Openers to Fit Seed Master

Fertilizer Knives & Single Shoot Seed Openers



689-HLD-1000G 689-HLD-1000L 689-HLD-1000N

689-HLD-1000GL 689-HLD-1000GN

FERTILIZER KNIVES

FERTILIZER TYPES: Granular N, NH3, Liquid N, Granular N + NH3, Granular N + Liquid N

TUBE SIZE: Granular: 1-1/4" (32mm) O.D. **NH3:** 1/2" (12mm) **Liquid:** 1/4" (6mm) O.D. stainless steel

TIP OPTIONS: Any 200 Series Single Shoot Replaceable Tip, allowing you to choose the right tip for your conditions. **Tips sold separately.** See pages 12-13.

OVERVIEW: These fertilizer knives are narrow with additional hard-surfacing on critical wear areas to increase the life of the holder.

NOTES: Installation bolts included. Use 3/8" lock nut and 3/8" x 1-3/4" Grade 8 carriage bolts. See page 112. For an expanded view of these openers see page 121.

689-KNF-1000

SINGLE SHOOT SEED OPENER

FERTILIZER TYPE: Starter Fertilizer w/ Seed Only

TUBE SIZE: 1-1/4" (32mm) O.D.

OVERVIEW: The narrow design allows for more accurate seed placement behind the tip. Extra hard surfacing on critical wear areas increases the life of the holder.

NOTES: Installation bolts included.

Use 3/8" lock nut and 3/8" x 1-1/2" Grade 8 carriage bolts. See page 112.

*All product and company names are trademarks^M or registered[®] trademarks of their respective holders. Use of them does not imply any affiliation with or endorsement by them. Seed Master Manufacturing and any other use and/or mentions of their name and/or product designations are the property and registered trademarks of Seed Master Manufacturing.



Fertilizer Knives to Fit Väderstad Seed Hawk

Granular N, Liquid N, NH3, Granular + Liquid N, Granular + NH3

FERTILIZER TYPES:

Granular N, Liquid N, NH3, Granular + Liquid N, Granular + NH3

TUBE SIZE:

Granular: 1-1/4" (32mm) O.D. **NH3:** 1/2" (12mm) O.D. **Liquid:** 1/4" (6mm) O.D.

TIP OPTIONS:

- 200-TIP-0511
- 200-TIP-0801
- 200-TIP-0802
- 200-TIP-0803
- 200-TIP-0811

Tips sold separately. See page 12.

OVERVIEW: Body and fertilizer tubes are narrow with additional hard-surfacing on critical wear areas to increase the life of the holder.

686-HLD-1010 holders will apply granular plus Liquid N or NH3.

NOTES: Installation bolts sold separately. Use 1/2" x 2" Grade 8 hex head bolts. See page 112.

For an expanded view of these openers see page 124.





Fertilizer Knives to Fit Väderstad Seed Hawk

1/2" Wide Granular N, Liquid N, NH3, Granular + Liquid N, Granular + NH3

FERTILIZER TYPES:

Granular N, Liquid N, NH3, Granular + Liquid N, Granular + NH3

TUBE SIZE: Granular: 1-1/4" (32mm) O.D. **NH3:** 1/2" (12mm) O.D. **Liquid:** 1/4" (6mm) O.D.

TIP OPTIONS: N/A

OVERVIEW: Carbide insert on the nose to fracture the ground. Body and fertilizer tubes are narrow with additional hard-surfacing on critical wear areas to increase the life of the holder.

NOTES: Installation bolts sold

separately. Use 1/2" x 2" Grade 8 hex head bolts. See page 112.





*All product and company names are trademarks[™] or registered[®] trademarks of their respective holders. Use of them does not imply any affiliation with or endorsement by them. Väderstad Seed Hawk and any other use and/or mentions of their name and/or product designations are the property and registered trademarks of Väderstad Seed Hawk.

Seed Openers to Fit Väderstad Seed Hawk

Single Shoot & Paired Row Options



686-KNH-5010 686-KNH-5010P

1/2" WIDE SINGLE SHOOT OPENERS

FITS: Väderstad Seed Hawk

FERTILIZER TYPE: Starter Fertilizer w/ Seed Only + Liquid Phos

TUBE SIZE:

Granular: 1-1/4" (32mm) O.D. **Liquid Phos:** 3/16" (5mm) O.D. This can be converted to work with 1/4" (6mm) I.D. delivery hoses with 880-ASY-1010. See page 106.

TIP OPTIONS: N/A

OVERVIEW: This 1/2" opener directs seed downward through the holder, placing the seed in a single row onto a firm, unfractured seed bed. Extra hard surfacing on critical wear areas increases the life of the holder.

For liquid phos option order 686-KNH-5010P.

NOTES: Installation bolts sold separately. Use 1/2" x 2" Grade 8 hex head bolts. See page 112.

686-KNH-1001 686-KNH-1001P

SINGLE SHOOT OPENER

FITS: Väderstad Seed Hawk

FERTILIZER TYPE: Starter Fertilizer w/ Seed Only + Liquid Phos or just Liquid Phos

TUBE SIZE:

Seed Tube: 1-1/4" (32mm) O.D. **Liquid Phos:** 3/16" (5mm) O.D. This can be converted to work with 1/4" (6mm) I.D. delivery hoses with 880-ASY-1010. See page 106.

TIP OPTIONS: Any 200 Series Single Shoot Replaceable Tip, allowing you to choose the right tip for your conditions.

Tips sold separately. See pages 12-13.

OVERVIEW: The seed shank is offset to the fertilizer shank.

686-KNH-1001 is available without the liquid phos tube.

686-KNH-1001P is a single shoot opener that applies liquid phos on top of the seed. The narrow design allows for more accurate seed placement behind the tip.

NOTES: Installation bolts sold separately. Use 1/2" x 2" Grade 8 hex head bolts. See page 112.

For an expanded view of this opener see page 125.



686-ASY-3011 686-ASY-3011P

PAIRED ROW OPENER

FITS: Väderstad Seed Hawk

FERTILIZER TYPE: Starter Fertilizer w/ Seed Only + Liquid Phos

TUBE SIZE:

Granular: 1-1/4" (32mm) O.D. **Liquid Phos:** 3/16" (5mm) O.D. This can be converted to work with 1/4" (6mm) I.D. delivery hoses with 880-ASY-1010. See page 106.

TIP OPTIONS: 3" (76mm) cast chrome tip (200-TIP-3011) with carbide insert on the nose to fracture the ground. Carbide inserts on the underside of the wings maintain a sharp cutting edge. **Assembly includes the tip.**

OVERVIEW: The seed is directed rearward through the holder which places the seed in two rows onto a firm, unfractured seed bed. Extra hard surfacing on critical wear areas increases the life of the holder.

For liquid phos option order 686-ASY-3011P.

NOTES: Installation bolts sold

separately. Use 1/2" x 2" Grade 8 hex head bolts. See page 112.

For an expanded view of this opener see page 125.

BTT Demo Program

Try Before You Buy!



Through the BTT Demo Program, we offer you the opportunity to try a few of our parts and compare how they perform against products you're currently using.

No pressure. No obligation to buy. Talk to a BTT dealer or contact us.



Titan Opener System

This system provides both horizontal and vertical separation between seed and fertilizer.

1 CHOOSE YOUR HOLDER



620-HLD-5000

FITS: 47° and 50° C-shank Installation bolts and nuts included.



688-HLD-5000

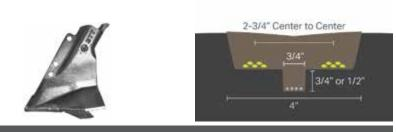
FITS: Horsch 84° shank (see note on page 126). Installation bolts and nuts included.



694-HLD-5000

FITS: Case IH ATX 700, NH P2060, Flexi-Coil 5500 & Concord Edge On (84° shanks only). When installing on units other than Concord, insert **694-ACC-1000** is needed. See page 106. Installation bolts and nuts included.

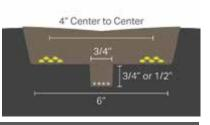
2 CHOOSE YOUR SEED SHOE



620-SSH-1000

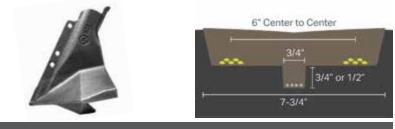
4" outside to outside (2-3/4" center to center) seed spread is placed above the center placed fertilizer trench.





620-SSH-4000

6" outside to outside (4" center to center) seed spread is placed above the center placed fertilizer trench.



620-SSH-6000

7-3/4" outside to outside (6" center to center) seed spread is placed above the center placed fertilizer trench.

Use bolt and nut combo 620-BNC-3100 to install shoes to holder. For a more detailed view of these components see pages 126-127.



Before using BTT openers, we were running an OEM opener and having issues with excessive component wear and breakage. We switched to the Titan Series Openers and have changed one assembly in about 7,000 acres. Which is remarkable in itself, but honestly, we could hardly see a difference in wear from new to old. Great product! Well worth the investment.

Trevor Smith, Washington, USA

3 CHOOSE YOUR **TIP**



620-TIP-0510

Standard tip for **620**, **688** & **694** holders. Carbide inserts are placed on the nose. Hard facing is placed on critical wear points for extended life of the tip. Use bolt and nut combo 620-BNC-3100 (5/16" x 1-1/2") to install shoe to holder.

NOTES: Use bolt and nut combo 200-BNC-3100 to install tips.

SEED

• • • • FERTILIZER

FERTILIZER

Drawings for illustration purposes only. All measure-

ments shown are approximate. Results may vary with

multiple factors including soil conditions, ground speed, application rates, fan speeds, and more. In less than

ideal conditions, mixing between seed and fertilizer may

occur. See precautions and risk factors on page 18.



620-TIP-4060

Triple shoot unibody tip and seed shoe. Extra-long carbide inserts placed on the nose of the tip. The nose carbides have a continuous roofed profile, producing exceptional soil flow with minimal disturbance. The seed is placed in a distinct paired row, 2-3/4" center to center. The seed is deposited prior to the Aqua NH3 + Liquid Phos being placed 3/4" deeper, between the seed rows. The tip helps prevent skewing on hill sides. The shoe portion is 4" wide, with carbide fully covering the leading edges.

NOTES: This tip replaces the standard tip, seed shoe, fertilizer tube combinations, and is to be used with **620**, **688 & 694** holders.

Use bolt and nut combo 200-BNC-3100 to install tips.



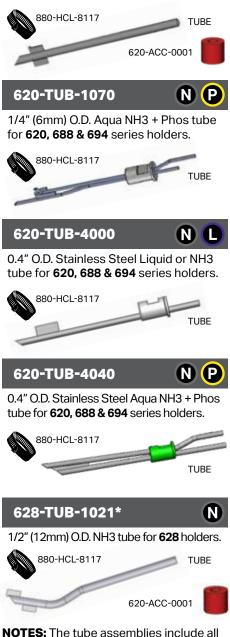
2-3/4" Center to Center

4

4 CHOOSE YOUR **FERTILIZER**

620-TUB-1021*

1/2" (12mm) O.D. NH3 tube for **620, 688 & 694** holders. For pressurized NH3 order this tube and consult your pressurized system dealer for tubing inserts.



NOTES: The tube assemblies include all accessories shown. *For pressurized NH3 Systems (including MaxQuip) you will be given the standard NH3 tube and then must consult with your pressurized system dealer for tubing inserts.

N

VOS (Versatile Opener System)

Choose the holder, tip, and fertilizer suitable for your situation and soil type.

1 CHOOSE YOUR HOLDER



610-HLD-2080HD

FITS: 47° and 50° C-shank When installing on a 50° shank other than Bourgault or Ezee-On use wedge 880-WDG-0300 or 880-WDG-0301. See page 106.



673-HLD-2080

FITS: Edge On, Bourgault PHD, Morris Maxim Edge On. When installing on Bourgault PHD, this holder is only recommended for use with 3/4" single shoot tip 610-TIP-0802.



683-HLD-2080

FITS: Morris Contour I

2 CHOOSE YOUR TIP



610-TIP-0802

SINGLE SHOOT TIP

3/4" (19mm) long-wearing single shoot tip with long carbide insert on the nose for highly abrasive conditions.

FERTILIZER OPTIONS: Used for seeding only.

PACKER RECOMMENDATION:

3/4" (19mm) or wider.



610-TIP-3581

PAIRED ROW TIP

3-1/2" (89mm) cast chrome paired row tip with 3/4" (19mm) vertical seed/ fertilizer separation. Carbide insert on the nose for excellent penetration and wear resistance. Carbide inserts on the underside of the wing maintain a sharp cutting edge and provide extra-wear life. Carbide inserts at the back of the underside of the wings seals up fertilizer trench prior to seed placement.

FERTILIZER OPTIONS: Granular. Liquid, Agua NH3 or Agua NH3 + Phos

PACKER RECOMMENDATION: 3" (76mm) or wider.



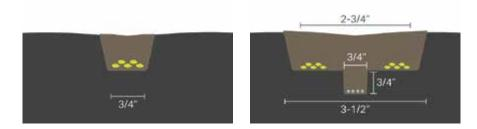
610-TIP-4081 & 610-TIP-4082

PAIRED ROW TIP

4" (102mm) paired row tip with 3/4" (19mm) vertical seed/fertilizer separation. Extra long nose carbide, narrow carbide on the cutting edges of the wings and under the wing to seal the fertilizer trench, and firm up the seed bed prior to seed placement. 610-TIP-4082 has additional carbide along the sides of the fertilizer trench, to provide extra wear life. Not recommended for use on Case IH 800 / 900 or NH P2070.

FERTILIZER OPTIONS: Granular, Liquid, Aqua NH3 or Aqua NH3 + Phos

PACKER RECOMMENDATION: 4" (102mm) or wider.



3-1/2" 3/4 4



688-HLD-2080

FITS: Horsch 84° shank. Use the bottom two holes when installing this holder for standard installation. To add 4° more pitch, use the top two holes on the holder.



693-HLD-2080

FITS: Morris Contour II & Morris Quantum



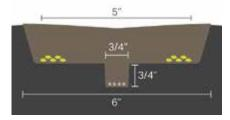
610-TIP-6082

PAIRED ROW TIP

OVERVIEW: 6" (152mm) paired row cast tip with 3/4" (19mm) vertical seed/ fertilizer separation. Carbide insert on the nose for excellent penetration and wear resistance. Carbide inserts on the underside of the wing maintain a sharp cutting edge and provide extra-wear life. Carbide inserts at the back of the underside of the wings seals up fertilizer trench prior to seed placement.

FERTILIZER OPTIONS: Granular, Liquid, Aqua NH3 or Aqua NH3 + Phos


PACKER RECOMMENDATION: 5-1/2" (140mm) or wider.



SEED ••• FERTILIZER

Drawings for illustration purposes only. All measurements shown are approximate. Results may vary with multiple factors including soil conditions, ground speed, application rates, fan speeds, and more. In less than ideal conditions, mixing between seed and fertilizer may occur. See precautions and risk factors on page 18.





NOTES: All tubes come with bushings as pictured above. ¹880-TUB-1003, 1009 & 1011 are for everything other than C-shank. ²880-TUB-1004, 1010 & 1012 are for C-shank openers, and are 1" longer. Pipes can be made for the 673-HLD-2080 on request. Call the factory for more details.

PROPER INSTALLATION:



"

The main reason we changed to VOS was because of how it distributes the fertilizer. Alternative openers just spray the fertilizer on the soil after the coulter. I wanted the fertilizer to be under the seed or at least under the soil. VOS does just this, plus I can go straight from rape seed to beans without changing anything on the drill leg. **Leigh Donger, Peacock Farm, UK**

Seeding Openers to Fit Speed-Loc™

Single & Multi-Shoot Options



200-KNF-0863

SIDE BAND OPENER

FITS: 200 Series Speed-Loc™

FERTILIZER TYPE: Liquid N

TUBE SIZE: 1/4" (6mm) O.D.

TIP OPTIONS: The welded high-chrome tip is protected with a carbide insert on the nose and a solid carbide wing. The carbide placement provides sharp cutting edges for excellent penetration.

INSTALLATION DRIVER: 100-DRV-1010

OVERVIEW: This is the only multi-shoot opener available for use with the *Speed-Loc*TM system. It provides all of the benefits of the *Speed-Loc*TM System with the seed placement you trust.

This unique side band opener provides good horizontal separation with a slight vertical seed/fertilizer separation.

These openers work very well when used with a pressurized liquid system.



200-HOE-1700

SINGLE SHOOT OPENER

FITS: 200 Series Speed-Loc™

FERTILIZER TYPE: N/A

TUBE SIZE: N/A

TIP OPTIONS: Long-wearing welded high-chrome tip.

INSTALLATION DRIVER: 100-DRV-1020

OVERVIEW: This opener runs through the ground at a fairly vertical angle to provide less rock pulling. Provides 1-1/2" to 1-3/4" (38 – 44mm) seed spread.

Works best with the 1" (25mm) single tube seed boot. See pages 62-63.



200-KNF-0810 200-KNF-0811

SINGLE SHOOT OPENER

FITS: 200 Series Speed-Loc™

FERTILIZER TYPE: N/A

TUBE SIZE: N/A

TIP OPTIONS:

- 3/4" (19mm) weld-on tip
- 200-KNF-0811 (with carbide)
- 200-KNF-0810 (without carbide)

INSTALLATION DRIVER:

400-DRV-1010

OVERVIEW: Low disturbance, low draft opener provides easy pulling.

Works with 300-ATM-1035 of the Seed Boot System. See pages 62-63.

"

We use the *Speed-Loc*[™] Quick Change System on our deep tillage equipment. Very handy and don't have to worry about loosing any shovels. All we use is Bourgault Tillage Tools. The openers on our 8810 have hardly had any wear in the 1,500 acres we did and will be able to use them for next season too. Tough, rugged and reliable!

Trevor Nolan, Elkhorn, Manitoba, Canada



200-KNF-0813

SINGLE SHOOT OPENER

FITS: 200 Series Speed-Loc™

FERTILIZER TYPE: N/A

TUBE SIZE: N/A

TIP OPTIONS: 3/4" (19mm) weld-on tip with extra-long nose carbide for longer wear life.

INSTALLATION DRIVER: 400-DRV-1010

OVERVIEW: The more vertical approach of this opener reduces rock pulling.

Works with 300-ATM-1035 of the Seed Boot System. See pages 62-63.



200-KNF-7501

SINGLE SHOOT OPENER

FITS: 200 Series Speed-Loc™

FERTILIZER TYPE: N/A

TUBE SIZE: N/A

TIP OPTIONS: The high-chrome welded tip has a carbide insert on the nose for a sharp cutting edge and extra wear life.

INSTALLATION DRIVER: 100-DRV-1010

OVERVIEW: Designed for use with the Technotill System.



200-KNF-7510 200-KNF-7511

SINGLE SHOOT OPENER

FITS: 200 Series Speed-Loc™

FERTILIZER TYPE: Seed with Granular starter

TUBE SIZE: N/A

TIP OPTIONS:

- 3/4" (19mm) weld-on tip
- 200-KNF-7511 (with carbide)
- 200-KNF-7510 (without carbide)

INSTALLATION DRIVER: 100-DRV-1010

OVERVIEW: Precise seed placement due to the funnel being close to the tip and to the bottom of the furrow. The funnel is reinforced with hard surfacing for longer wear life.

Works with the square tube seed boot of the Seed Boot System. It also fits the Bourgault or Flexi-Coil square tube seed boot. See pages 62-63.

200-ASY-7511P is available with a liquid phos tube.



To ensure proper installation of **Speed-LocTM products**, use the appropriate driver listed with each product. For a chart of all drivers see page 76.



The Speed Release tool must be used when removing openers, sweeps & spikes from the *Speed-Loc™* Adapters. For more information see page 76.



200-KNF-7542

SINGLE SHOOT OPENER

FITS: 200 Series Speed-Loc™

FERTILIZER TYPE: Granular

TUBE SIZE: 1-1/4" (32mm) O.D.

TIP OPTIONS: The high-chrome welded tip is long lasting and provides good penetration.

INSTALLATION DRIVER: 100-DRV-1010

OVERVIEW: This single shoot opener is perfect for heavy gumbo soils. The extra space between the tip and tube reduce plugging.



410-KNF-0801

SINGLE SHOOT OPENER

FITS: 410 Series Speed-Loc™

FERTILIZER TYPE: N/A

TUBE SIZE: N/A

TIP OPTIONS: 3/4" (19mm) weld-on tip with carbide.

INSTALLATION DRIVER: 400-DRV-1010

OVERVIEW: Low disturbance, low draft opener provides easy pulling.

Works with 300-ATM-1031 of the Seed Boot System. See pages 62-63.



200-KNH-4010

SINGLE SHOOT OPENER

FITS: 200 Series Speed-Loc™

FERTILIZER TYPE: N/A TUBE SIZE: N/A

TIP OPTIONS: Any 200 Series Single Shoot Replaceable Tip, allowing you to choose the right tip for your conditions. **Tips sold separately.** See pages 12-13.

INSTALLATION DRIVER: Depends on tip used. See page 76.

OVERVIEW: This funnel is reinforced with hard surfacing for longer wear life.

Works with the square tube seed boot of the Seed Boot System. It also fits the Bourgault or Flexi-Coil square tube seed boot. See pages 62-63.



To ensure proper installation of **Speed-LocTM products**, use the appropriate driver listed with each product. For a chart of all drivers see page 76.



The Speed Release tool must be used when removing openers, sweeps & spikes from the Speed-LocTM Adapters. For more information see page 76.





SINGLE SHOOT OPENER

FITS: 200 Series Speed-Loc™

FERTILIZER TYPE: N/A

TUBE SIZE: N/A

TIP OPTIONS: Any 200 Series Single Shoot Replaceable Tip, allowing you to choose the right tip for your conditions. **Tips sold separately.** See pages 12-13.

INSTALLATION DRIVER: Depends on tip used. See page 76.

OVERVIEW: Works with 300-ATM-1035 of the Seed Boot System. See page 62-63.

200-VRT-1040

SINGLE SHOOT OPENER

FITS: 200 Series Speed-Loc™

FERTILIZER TYPE: Granular

TUBE SIZE: 1-1/4" (32mm) O.D.

TIP OPTIONS: 1" (25mm) weld-on tip with nose carbide for long-lasting wear life and excellent penetration.

INSTALLATION DRIVER: 200-DRV-1030

OVERVIEW: The vertical approach of this opener reduces rock pulling and soil throw.



200-SPN-0200 200-SPN-0208

SINGLE SHOOT OPENER

FITS: 200 Series Speed-Loc™

FERTILIZER TYPE: N/A

TUBE SIZE: N/A

TIP OPTIONS: N/A

INSTALLATION DRIVER: 400-DRV-1000

OVERVIEW: These spoons have a 2" (51mm) spread. **200-SPN-0200** has 1/4" (6mm) material. **200-SPN-0208** has 5/16" (8mm) material for increased wear life.



200-SPN-0300 200-SPN-0308

SINGLE SHOOT OPENER

FITS: 200 Series Speed-Loc™

FERTILIZER TYPE: N/A

TUBE SIZE: N/A

TIP OPTIONS: N/A

INSTALLATION DRIVER:

400-DRV-1000

OVERVIEW: These spoons have a 3" (76mm) spread. **200-SPN-0300** has 1/4" (6mm) material. **200-SPN-0308** has 5/16" (8mm) material for increased wear life.



410-SPN-0300 410-SPN-0308

SINGLE SHOOT OPENER

FITS: 410 Series Speed-Loc™

FERTILIZER TYPE: N/A

TUBE SIZE: N/A

TIP OPTIONS: N/A

INSTALLATION DRIVER: 400-DRV-1000

OVERVIEW: These spoons have a 3" (76mm) spread. **410-SPN-0300** has 1/4" (6mm) material. **410-SPN-0308** has 5/16" (8mm) material for increased wear life.

Interested in BTT Products?

With the BTT Demo Program you can try before you buy.

See page 53 for details.

Quick Change Seed Boot System

Match seed spread to opener width.

The quick-change seed boot system consists of two parts: the seed boot holder, which bolts onto the back of the shank, and the seed boot attachment, which fits into the holder. A nut and bolt secure the attachment.

There are seven different interchangeable attachments to choose from, each giving a different seed spread pattern. This system allows you to match your seed spread to the width of the opener you are using.

It is perfect for producers who want to switch back and forth from a wide seed spread behind a sweep to a narrow seed band behind a knife.



SEED BOOT HOLDER



300-HLD-4700

FITS: Bourgault & Ezee-On 47° shanks

OVERVIEW: 1-3/4" (45mm) bolt hole spacing. The bolt hole section is designed flat.

NOTES: Use a hose clamp to secure the air hose into the seed boot holder.

.

300-HLD-4710

FITS: 47° shanks except the Bourgault & Ezee-On

OVERVIEW: 1-3/4" (45mm) bolt hole spacing. The bolt hole section is curved.

NOTES: Use self tapping screw (911-SCR-1051) to secure the air hose into the seed boot holder.



300-HLD-5000

FITS: Bourgault chisel plow shanks, LH755 shank used on the Morris Magnum III and the Morris Concept 2000

OVERVIEW: 2-1/4" (57mm) bolt hole spacing. The bolt hole section is flat and has two sets of holes. The top set of holes should be used in almost all cases when mounting this holder to the shank.

NOTES: Use self tapping screw (911-SCR-1051) to secure the air hose into the seed boot holder.



300-HLD-5010

FITS: Any chisel plow shank except the Bourgault and the Morris LH755 shank

OVERVIEW: 2-1/4" (57mm) bolt hole spacing. The bolt hole section is curved.

NOTES: Use a hose clamp to secure the air hose into the seed boot holder.

- All holders on this page only accept 1-1/8" (29mm) O.D. hose.
- Bushing 300-BSH-1200 is required for 1-1/4" (32mm) O.D. hose. See page 106.
- A self-tapping screw 911-SCR-1051 should be used to hold the air hose or the bushing into the seed boot holder.
- A 3/8" (9mm) screw 911-SCR-1038 is also available to secure the air hose into the top of the bushing.

SEED BOOT SYSTEM

SEED BOOT ATTACHMENTS



300-BNC-4414

This bolt and nut secure the quick change seed boot attachments into the holders.



300-ATM-1000

This spreader attachment will distribute the seed evenly in a 3" to 4" (76 - 102mm) band. Seed spread may vary depending on sweep size, soil type and fan speed.



300-ATM-1006

This spreader attachment will distribute the seed evenly in a 6" (152mm) row. Seed spread may vary depending on sweep size, soil type and fan speed. Works well for organic operations because of the wide seed spread.



300-ATM-1010

This splitter attachment will place the seed into two distinct rows approx. 6" (152mm) apart. Seed spread may vary depending on sweep size, soil type and fan speed.



300-ATM-1020

This straight attachment will spread the seed approx. 2-1/2" (63mm). It works well with the quick change spoons, spikes or any size of sweep.

SEED BOOT ATTACHMENTS

SEED BOOT SQUARE TUBE



Fertilizer Knives

- Speed-Loc™
- Bolt-On
- Non-Freeze



200-KNF-7521

SPEED-LOC™ FERTILIZER KNIFE

FITS: 200 Series Speed-Loc™

FERTILIZER TYPE: Cold Flow NH3

TUBE SIZE: 1/2" (12mm) O.D.

TIP OPTIONS: 3/4" (19mm) welded tip with carbide which provides extra wear life and better penetration.

INSTALLATION DRIVER: 100-DRV-1010

OVERVIEW: The shorter tube length on this knife makes it better for cultivators and chisel plows. The welded tip is better for rocky conditions.

Can be converted to pressurized NH3 or liquid system. Call for details.



200-KNF-7525

SPEED-LOC™ FERTILIZER KNIFE

FITS: 200 Series Speed-Loc™

FERTILIZER TYPE: Cold Flow NH3

TUBE SIZE: 1/2" (12mm) O.D.

TIP OPTIONS: 3/4" (19mm) welded tip with carbide which provides extra wear life and better penetration.

INSTALLATION DRIVER: 100-DRV-1010

OVERVIEW: The longer tube length on this knife makes it better for air seeders and air drills that have seed boots on the back of the shank. **Not to be used with seed at the same time.** The welded tip is better for rocky conditions.

Can be converted to pressurized NH3 system. Call for details.

200-KNF-7531

SPEED-LOC[™] FERTILIZER KNIFE

FITS: 200 Series Speed-Loc™

FERTILIZER TYPE: Hot Gas NH3

TUBE SIZE: 3/8" (9mm) O.D.

TIP OPTIONS: 3/4" (19mm) welded tip with carbide which provides extra wear life and better penetration.

INSTALLATION DRIVER: 100-DRV-1010

OVERVIEW: The shorter tube length on this knife makes it better for cultivators and chisel plows. The welded tip is better for rocky conditions.

Can be converted to pressurized NH3 or liquid system. Call for details.



Stabilize Your NH3 Hose


This stainless steel hose holder mounts on any C-shank to hold the NH3 hose in place and is completely height adjustable. See page 106.



To ensure proper installation of Speed-Loc™ products, use the appropriate driver listed with each product. For a chart of all drivers see page 76.



The Speed Release tool must be used when removing openers, sweeps & spikes from the *Speed-Loc™* Adapters. For more information see page 76.



200-KNF-7560

SPEED-LOC[™] FERTILIZER KNIFE

FITS: 200 Series Speed-Loc™

FERTILIZER TYPE: NH3 + Liquid Phos


TUBE SIZE: 0.400" stainless steel tube

TIP OPTIONS:

3/4" (19mm) welded tip with extra carbide for long lasting wear life and better penetration.

INSTALLATION DRIVER: 400-DRV-1010

OVERVIEW: This fertilizer knife is designed for use with Aqua NH3 and Liquid Phos. The welded tip is better in rocky conditions.



410-KNF-0826

410-KNF-0825 410-KNF-0826

SPEED-LOC™ FERTILIZER KNIFE

FITS: 410 Series Speed-Loc[™]

FERTILIZER TYPE: 410-KNF-0825: Cold Flow NH3 410-KNF-0826: 1/4" (6mm) NH3 PSI or Liquid N

TUBE SIZE: 410-KNF-0825: 1/2" (12mm) O.D. **410-KNF-0826:** 1/4" (6mm) O.D.

TIP OPTIONS: 3/4" (19mm) welded tip with carbide provides extra wear life and better penetration.

INSTALLATION DRIVER: 400-DRV-1010

OVERVIEW: Designed for heavy-duty use. The welded tip makes it better in rocky conditions.



410-KNF-0831

SPEED-LOC™ FERTILIZER KNIFE

FITS: 410 Series Speed-Loc™

FERTILIZER TYPE: Hot Gas NH3

TUBE SIZE: 3/8" (9mm) O.D.

TIP OPTIONS: 3/4" (19mm) welded tip with carbide provides extra wear life and better penetration.

INSTALLATION DRIVER: 400-DRV-1010

OVERVIEW: Designed for heavy-duty use with Hot Gas NH3 kits. The welded tip makes it better in rocky conditions.

Can be converted to a Liquid system. Call for details.

410-KNF-7551 410-KNF-7553

SPEED-LOC[™] FERTILIZER KNIFE

FITS: 410 Series Speed-Loc™

FERTILIZER TYPE: Granular + Cold Flow or Hot Gas NH3

TUBE SIZE: Granular: 1-1/4" (32mm) O.D. For different hose sizes a bushing may be used. See page 106.

410-KNF-7551: Cold Flow NH3, 1/2" (12mm) O.D.

410-KNF-7553: Hot Gas NH3, 3/8" (9mm) O.D.

TIP OPTIONS: 3/4" (19mm) welded tip with nose carbide for long-lasting wear life and excellent penetration.

INSTALLATION DRIVER: 400-DRV-1010

OVERVIEW: Designed for use with Granular fertilizer and either Cold Flow or Hot Gas NH3 kits.

Not recommended for seeding.



To ensure proper installation of *Speed-Loc™* products, use the appropriate driver listed with each product. For a chart of all drivers see page 76.



The Speed Release tool must be used when removing openers, sweeps & spikes from the $Speed-Loc^{TM}$ Adapters. For more information see page 76.



410-KNF-7560

SPEED-LOC[™] FERTILIZER KNIFE

FITS: 410 Series Speed-Loc™

FERTILIZER TYPE: NH3 + Liquid Phos

TUBE SIZE: 0.400" stainless steel tube

TIP OPTIONS:

3/4" (19mm) welded tip with extra carbide for long lasting wear life and better penetration.

INSTALLATION DRIVER: 400-DRV-1010

OVERVIEW: Designed for use with Aqua NH3 and Liquid Phos. The welded tip is better in rocky conditions.



410-KNH-7524 410-KNH-7526

SPEED-LOC[™] FERTILIZER KNIFE

FITS: 410 Series Speed-Loc[™]

FERTILIZER TYPE: Cold Flow NH3 or NH3 PSI

TUBE SIZE:

410-KNH-7524: 1/2" (12mm) O.D. for use with Cold Flow Kits

410-KNH-7526: 1/4" (6mm) O.D. PSI

TIP OPTIONS:

- 3/4" (19mm) tips:
- 600-TIP-7500600-TIP-7501
- 600-TIP-7501
- 000-11-7502
- 3" (76mm) tip: • 600-TIP-3011

Tips sold separately. See page 17.

INSTALLATION DRIVER: 400-DRV-1010

OVERVIEW: Designed for use with NH3 with the flexibility of using a replaceable tip, allowing you to choose the right tip for your conditions.

Can be converted to a pressurized NH3 or liquid system. Call for details.



410-KNH-7540

SPEED-LOC™ FERTILIZER KNIFE

FITS: 410 Series Speed-Loc[™]

FERTILIZER TYPE: Granular

TUBE SIZE: 1-1/4" (32mm) O.D. For different hose sizes a bushing may be used. See page 106.

TIP OPTIONS:

- 3/4" (19mm) tips:
- 600-TIP-7500
- 600-TIP-7501
- 600-TIP-7502
- 3" (76mm) tip:
- 600-TIP-3011

Tips sold separately.

See page 17. INSTALLATION DRIVER:

400-DRV-1010

OVERVIEW: Designed for use with Granular fertilizer with the flexibility of using a replaceable tip, allowing you to choose the right tip for your conditions.



SPEED-LOC[™] FERTILIZER KNIFE

FITS: 200 Series Speed-Loc[™]

FERTILIZER TYPE: Cold Flow NH3

TUBE SIZE: 1/2" (12mm) O.D.

TIP OPTIONS: Any Single Shoot Replaceable Tip, allowing you to choose the right tip for your conditions. **Tips sold separately.** See pages 12-13.

INSTALLATION DRIVER:

Depends on tip used. See page 76.

OVERVIEW: This fertilizer knife is only recommended on light duty units with light trips. **Not recommended**

for rocky areas. It is

designed for use with Cold Flow NH3 kits.

Can be converted to a pressurized NH3 or liquid system. Call for details.



Stabilize Your NH3 Hose

This stainless steel hose holder mounts on any C-shank to hold the NH3 hose in place and is completely height adjustable. See page 106.



200-ASY-0001

NON-FREEZE FERTILIZER KNIVES

FITS: Speed-Loc™ Non-Freeze NH3 Knives

OVERVIEW: Non-Freeze NH3 knife rear assembly



200-ASY-7523

SPEED-LOC™ FERTILIZER KNIFE

FITS: 200 Series Speed-Loc™

FERTILIZER TYPE: Non-Freeze NH3

TUBE SIZE: 1/2" (12mm) O.D.

TIP OPTIONS: 3/4" (19mm) welded tip with extra carbide for long lasting wear life and better penetration.

INSTALLATION DRIVER: 100-DRV-1010

OVERVIEW: NH3 is delivered through a nylon insert, insulating the knife from the NH3, preventing moist soil from freezing and building up on the knife, keeping it narrow to reduce disturbance with minimal gassing off. Not suggested for rocky conditions.



410-ASY-0823

SPEED-LOC™ FERTILIZER KNIFE

FITS: 410 Series Speed-Loc™

FERTILIZER TYPE: Non-Freeze NH3

TUBE SIZE: 1/2" (12mm) O.D.

TIP OPTIONS: 3/4" (19mm) welded tip with extra carbide for long lasting wear life and better penetration.

INSTALLATION DRIVER: 400-DRV-1010

OVERVIEW: NH3 is delivered through a nylon insert, insulating the knife from the NH3, preventing moist soil from freezing and building up on the knife, keeping it narrow to reduce disturbance with minimal gassing off. Not suggested for rocky conditions.



410-ASY-7523

SPEED-LOC™ FERTILIZER KNIFE

FITS: 410 Series Speed-Loc™

FERTILIZER TYPE: Non-Freeze NH3

TUBE SIZE: 1/2" (12mm) O.D.

TIP OPTIONS:

- 3/4" (19mm) tips:
- 600-TIP-7500
- 600-TIP-7501
- 600-TIP-7502

3" (76mm) tip:

• 600-TIP-3011

Tips sold separately. See page 17.

INSTALLATION DRIVER: 400-DRV-1010

OVERVIEW: NH3 is delivered through a nylon insert, insulating the knife from the NH3, preventing moist soil from freezing and building up on the knife, keeping it narrow to reduce disturbance with minimal gassing off. Not suggested for rocky conditions.



To ensure proper installation of Speed-Loc™ products, use the appropriate driver listed with each product. For a chart of all drivers see page 76.



The Speed Release tool must be used when removing openers, sweeps & spikes from the Speed-LocTM Adapters. For more information see page 76.



600-ASY-7523

FERTILIZER KNIFE

FITS: 43°, 47°, 50° C-Shank

FERTILIZER TYPE:

Non-Freeze NH3 **TUBE SIZE:** 1/2" (12mm) O.D.

BOLT HOLE SPACING:

1-3/4" to 2-1/2" (44 -64mm) slotted bolt hole spacing providing the ability to fit many different makes and models.

TIP OPTIONS:

- 3/4" (19mm) tips:
- 600-TIP-7500
- 600-TIP-7501
- 600-TIP-7502
- 3" (76mm) tip:
- 600-TIP-3011

Tips sold separately. See page 17.

OVERVIEW: NH3 is delivered through a nylon insert, insulating the knife from the NH3, preventing moist soil from freezing and building up on the knife, keeping it narrow to reduce disturbance with minimal gassing off. Not recommended for rocky conditions.

NOTES: Installation bolts sold separately. Use 1/2" Grade 8 hex head bolts. See page 112.

For 43° shank use a 7° wedge. See page 106.

600-HLD-7500 602-HLD-7500

600-HLD-7500

FERTILIZER KNIFE

FITS: 43°, 47°, 50° C-Shank

FERTILIZER TYPE: N/A

TUBE SIZE: N/A

BOLT HOLE SPACING:

1-3/4" to 2-1/2" (44 -64mm) slotted bolt hole spacing providing the ability to fit many different makes and models.

TIP OPTIONS:

3/4" (19mm) tips:

- 600-TIP-7500
- 600-TIP-7501
- 600-TIP-7502
- 3" (76mm) tip: • 600-TIP-3011

Tips sold separately.

See page 17.

OVERVIEW: This knife uses replaceable tips. Choose the right tip for your conditions.

600-HLD-7500 regular use **602-HLD-7500** heavy duty use in tough conditions and high shank trip forces.

NOTES: Installation bolts

sold separately. Use 1/2" Grade 8 hex head bolts. See page 112.

For 43° shank use a 7° wedge. See page 106.

050-KNH-0820

FERTILIZER KNIFE

FITS: 47° & 50° C-Shank

FERTILIZER TYPE: Cold Flow NH3

TUBE SIZE: 1/2" (12mm) O.D.

BOLT HOLE SPACING:

1-3/4" to 2-1/2" (44 -64mm) slotted bolt hole spacing providing the ability to fit many different makes and models.

TIP OPTIONS: Any 200 Series Single Shoot Replaceable Tip, allowing you to choose the right tip for your conditions.

Tips sold separately.

See pages 12-13.

OVERVIEW: This fertilizer knife is only recommended for use on light duty units with light trips. Not recommended for rocky areas.

NOTES: Installation bolts sold separately. Use 1/2" Grade 8 hex head bolts. See page 112.

Can be converted to a pressurized NH3 or liquid system. Call for details.

599-KNH-7540

FERTILIZER KNIFE

FITS: 47° C-Shank

FERTILIZER TYPE: Granular

G

TUBE SIZE: 1-1/4" (32mm) O.D. For different hose sizes a bushing may be used. See page 106.

BOLT HOLE SPACING: 1-3/4" (45mm)

TIP OPTIONS:

- 3/4" (19mm) tips:
- 600-TIP-7500
- 600-TIP-7501
- 600-TIP-7502
- 3" (76mm) tip:
- 600-TIP-3011

Tips sold separately. See page 17.

OVERVIEW: This fertilizer knife is designed to fit on the Bourgault Shank with 1-3/4" bolt hole centers with 47° shanks on air seeder units.

NOTES: Installation bolts sold separately. Use 1/2" Grade 8 hex head bolts. See page 112.



Stabilize Your NH3 Hose

This stainless steel hose holder mounts on any C-shank to hold the NH3 hose in place and is completely height adjustable. See page 106.



600-KNH-7520

600-KNH-7520 602-KNH-7520

FERTILIZER KNIFE

FITS: 43°, 47°, 50° C-Shank

FERTILIZER TYPE: Cold Flow NH3

TUBE SIZE: 1/2" (12mm) O.D.

BOLT HOLE SPACING:

1-3/4" to 2-1/2" (44 -64mm) slotted bolt hole spacing providing the ability to fit many different makes and models.

TIP OPTIONS:

3/4" (19mm) tips:

- 600-TIP-7500
- 600-TIP-7501
- 600-TIP-7502
- 3" (76mm) tip: • 600-TIP-3011

Tips sold separately. See page 17.

OVERVIEW: Designed for use with Cold Flow NH3 kits. The replaceable tip gives you the flexibility to choose the right tip for your conditions.

NOTES: Installation bolts

sold separately. Use 1/2" Grade 8 hex head bolts. See page 112. For 43° shank use a 7° wedge. See page 106.

600-KNH-7520 regular use **602-KNH-7520** heavy duty use in tough conditions and high shank trip forces.

Can be converted to a pressurized NH3 or Liquid system. Call for details.



600-KNH-7522

FERTILIZER KNIFE

FITS: 43°, 47°, 50° C-Shank

FERTILIZER TYPE: Cold Flow NH3

N

TUBE SIZE: Dual 1/2" (12mm) O.D.

BOLT HOLE SPACING:

1-3/4" to 2-1/2" (44 -64mm) slotted bolt hole spacing providing the ability to fit many different makes and models.

TIP OPTIONS:

- 3/4" (19mm) tips:
- 600-TIP-7500
- 600-TIP-7501
- 600-TIP-7502
- 3" (76mm) tip:
- 600-TIP-3011

Tips sold separately. See page 17.

OVERVIEW: Designed for use with Cold Flow NH3 kits. The second 1/2" pipe is used for venting. The replaceable tip gives you the flexibility to choose the right tip for your conditions.

NOTES: Installation bolts

sold separately. Use 1/2" Grade 8 hex head bolts. See page 112.

For 43° shank use a 7° wedge. See page 106.

600-KNH-7530

600-KNH-7530 600-KNH-7531

FERTILIZER KNIFE

FITS: 43°, 47°, 50° C-Shank

FERTILIZER TYPE: Hot Gas NH3, Liquid or Aqua NH3

TUBE SIZE: 600-KNH-7530 3/8" (9mm) O.D. **600-KNH-7531** 0.400" stainless steel

BOLT HOLE SPACING:

1-3/4" to 2-1/2" (44 -64mm) slotted bolt hole spacing providing the ability to fit many different makes and models.

TIP OPTIONS:

- 3/4" (19mm) tips:
- 600-TIP-7500
- 600-TIP-7501
- 600-TIP-7502

3" (76mm) tip:

• 600-TIP-3011

Tips sold separately. See page 17.

OVERVIEW: Designed for use with the replaceable tip, giving you the flexibility to choose the right tip for your conditions.

NOTES: Installation bolts

sold separately. Use 1/2" Grade 8 hex head bolts. See page 112.

For 43° shank use a 7° wedge. See page 106.

600-KNH-7540

FERTILIZER KNIFE

FITS: 43°, 47°, 50° C-Shank

FERTILIZER TYPE: Granular

TUBE SIZE: 1-1/4" (32mm) O.D.

BOLT HOLE SPACING:

1-3/4" to 2-1/2" (44 -64mm) slotted bolt hole spacing providing the ability to fit many different makes and models.

TIP OPTIONS:

3/4" (19mm) tips:

- 600-TIP-7500
- 600-TIP-7501
- 600-TIP-7502
- 3" (76mm) tip:
- 600-TIP-3011

Tips sold separately. See page 17.

OVERVIEW: This knife uses replaceable tips. Choose the right tip for your conditions.

NOTES: Installation bolts sold separately. Use 1/2"

Grade 8 hex head bolts. See page 112.

For 43° shank use a 7° wedge. See page 106.



600-KNH-7552

FERTILIZER KNIFE

FITS: 43°, 47°, 50° C-Shank

FERTILIZER TYPE: Granular + Cold Flow NH3

TUBE SIZE:

Granular: 1-1/4" (32mm) O.D. For different hose sizes a bushing may be used. See page 106. **NH3:** 1/2" (12mm)

BOLT HOLE SPACING:

1-3/4" to 2-1/2" (44 - 64mm) slotted bolt hole spacing providing the ability to fit many different makes and models.

TIP OPTIONS:

- 3/4" (19mm) tips:
- 600-TIP-7500600-TIP-7501
- 600-TIP-7502
- 3" (76mm) tip:
- 600-TIP-3011

Tips sold separately. See page 17.

OVERVIEW: Designed

for use with Granular and Cold Flow NH3 kits. The replaceable tip gives you the flexibility to choose the right tip for your conditions.

NOTES: Installation bolts

sold separately. Use 1/2" Grade 8 hex head bolts. See page 112. For 43° shank use a 7° wedge. See page 106.

Can be converted to a liquid system. Call for details.

602-KNH-7585

FERTILIZER KNIFE

FITS: 43°, 47°, 50° C-Shank

FERTILIZER TYPE: Granular

TUBE SIZE: 1-3/4" (44mm) O.D.

BOLT HOLE SPACING:

1-3/4" to 2-1/2" (44 - 64mm) slotted bolt hole spacing providing the ability to fit many different makes and models.

TIP OPTIONS:

- 3/4" (19mm) tips:
- 600-TIP-7500
- 600-TIP-7501
- 600-TIP-7502
- 3" (76mm) tip:
- 600-TIP-3011

Tips sold separately.

See page 17.

OVERVIEW: This granular fertilizer knife is used

with a replaceable tip, giving you the flexibility to choose the right tip for your conditions.

NOTES: Installation bolts

sold separately. Use 1/2" Grade 8 hex head bolts. See page 112.

For 43° shank use a 7° wedge. See page 106.



602-KNH-7586

FERTILIZER KNIFE

FITS: 43°, 47°, 50° C-Shank

FERTILIZER TYPE: Granular + Liquid or NH3

TUBE SIZE: Granular: 1-3/4" (44mm) O.D.

Liquid NH3: 1/4" (6mm) O.D. Liquid or PSI

BOLT HOLE SPACING:

1-3/4" to 2-1/2" (44 - 64mm) slotted bolt hole spacing providing the ability to fit many different makes and models.

TIP OPTIONS:

3/4" (19mm) tips:

- 600-TIP-7500
- 600-TIP-7501
- 600-TIP-7502
- 3" (76mm) tip:
- 600-TIP-3011

Tips sold separately. See page 17.

OVERVIEW: This liquid fertilizer knife is used with a replaceable tip, giving you the flexibility to choose the right tip for your conditions.

NOTES: Installation bolts

sold separately. Use 1/2" Grade 8 hex head bolts. See page 112.

For 43° shank use a 7° wedge. See page 106.

Store St

602-KNH-7587

FERTILIZER KNIFE

FITS: 43°, 47°, 50° C-Shank

FERTILIZER TYPE: Granular + Cold Flow NH3

TUBE SIZE:

Granular: 1-1/4" to 1-3/4" (32 - 44mm) O.D. **NH3:** 1/2" (12mm) O.D.

BOLT HOLE SPACING:

1-3/4" to 2-1/2" (44 - 64mm) slotted bolt hole spacing providing the ability to fit many different makes and models.

TIP OPTIONS:

3/4" (19mm) tips:

- 600-TIP-7500
- 600-TIP-7501
- 600-TIP-7502
- 3" (76mm) tip:
- 600-TIP-3011

- .. .

Tips sold separately. See page 17.

OVERVIEW: This NH3 fertilizer knife is used with a replaceable tip, giving you the flexibility to choose the right tip for your conditions.

NOTES: Installation bolts

sold separately. Use 1/2" Grade 8 hex head bolts. See page 112.

For 43° shank use a 7° wedge. See page 106.



602-KNH-7640

FERTILIZER KNIFE

FITS: 43°, 47°, 50° C-Shank

FERTILIZER TYPE: Granular

TUBE SIZE: 1-1/2" (38mm) O.D.

BOLT HOLE SPACING: 1-3/4" to 2-1/2" (44 - 64mm) slotted bolt hole spacing providing the ability to fit many different makes and models.

TIP OPTIONS:

- 3/4" (19mm) tips:
- 600-TIP-7500
- 600-TIP-7501
- 600-TIP-7502
- 3" (76mm) tip:
- 600-TIP-3011

Tips sold separately. See page 17.

OVERVIEW: This knife uses replaceable tips. Choose the right tip for your conditions. For heavy duty use in tough conditions and high shank trip forces.

NOTES: Installation bolts sold separately. Use 1/2" Grade 8 hex head bolts. See page 112.

For 43° shank use a 7° wedge. See page 106.



670-HLD-1000 670-HLD-1000G 670-HLD-1000GL 670-HLD-1000GN

670-HLD-1000N 670-HLD-1000L 670-ASY-7523

FERTILIZER KNIFE

FITS: 84° and Salford Independent Series

FERTILIZER TYPES: Granular N, Granular N + NH3, Granular N + Liquid N, NH3, Liquid N

TUBE SIZE:

Granular: 1-1/2" (38mm) O.D. **NH3:** 1/2" (12mm) O.D. **Liquid:** 1/4" (6mm) O.D. stainless steel **Non-Freeze NH3:** 1/2" (12mm) O.D.

TIP OPTIONS:

- 3/4" (19mm) tips:
- 600-TIP-7500
- 600-TIP-7501
- 600-TIP-7502
- 3" (76mm) tip:
- 600-TIP-3000
- 600-TIP-3001
- 600-TIP-3011

Tips sold separately. See page 17.

OVERVIEW: Fits 84° shanks. Body and fertilizer tubes are narrow with additional hard-surfacing on critical wear areas to increase the life of the holder. This opener features adjustment holes that allow you to adjust the height of the opener by 1.375" (35mm).

670-ASY-7523 NON-FREEZE VERSION: NH3 is delivered through a nylon insert, insulating the NH3 from the knife. This prevents the moist soil from freezing and building up on the knife, keeping it narrow to reduce disturbance with minimal gassing off. Designed to work with Cold Flow NH3 units.



Stabilize Your NH3 Hose

This stainless steel hose holder mounts on any C-shank to hold the NH3 hose in place and is completely height adjustable. See page 106.

Speed-LocTM

Consistent Depth Control

The upper stop on the Speed-LocTM adapters ensures that your tillage or seeding tools are always running at the same depth.

Peace Of Mind

The spring-loaded locking pin ensures that the tools will stay securely in place in all conditions, and we back that up with a 100% guarantee.

Trouble-Free Operation

The Speed-LocTM adapters are designed with durability in mind. The cast adapters are heat-treated for increased strength and wear resistance.

- Quick Change Adapters
- Accessories & Replacement Parts
- Installation Instructions
- Adapter Chart

200 Series Quick Change Adapters

See the Speed-LocTM adapter chart on pages 78-79.



200-QCA-4700

FITS: 47° Shanks, Bourgault & Ezee-On field cultivators, air seeders and air drills

BOLT HOLE SPACING: 1-3/4" (45mm) center to center

BOLTS: 1/2" (12mm) hex head bolts. See page110.



200-QCA-4710

FITS: 47° Shanks (except Bourgault & Ezee-On)

BOLT HOLE SPACING: 1-3/4" (45mm) center to center.

BOLTS: 7/16" (11mm) shank holes use oversized head plow bolts. See page 110.

1/2" (12mm) shank holes use regular plow bolts.



200-QCA-5000

FITS: 50° Shanks, Morris Concept 2000 & Bourgault

BOLT HOLE SPACING: 2-1/4" (57mm) center to center.

BOLTS: 1/2" (12mm) hex head bolts. See page 110.

NOTES: Use for seeding only. Not recommended for primary tillage.



200-QCA-5010

FITS: 50° Shanks (except Bourgault Chisel Plows)

BOLT HOLE SPACING: 2-1/4" (57mm) center to center.

BOLTS: 1/2" (12mm) plow bolts.

NOTES: Not recommended for deep, heavy tillage.

Can be used on a 43° shank with a 7° wedge. See page 106.



200-QCA-5020

FITS: European built shanks

BOLT HOLE SPACING: 63 - 80mm center to center.

BOLTS: M12-Din608 10.9 plow bolts.

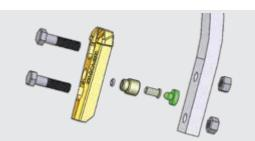


200-QCA-5030

FITS: Horsch shanks BOLT HOLE SPACING:

2-1/4" (57mm) center to center.

BOLTS: M12-Din608 10.9 plow bolts.



SAMPLE ASSEMBLY OF THE PATENTED 200 SERIES SPEED-LOC™ SYSTEM

Don't forget the Speed Release Tool!

The Speed Release Tool 200-REL-1010 must be used when removing openers, sweeps and spikes from the Speed-LocTM Adapters. See page 76.

Not sure which adapter or bolts you need? See the Speed-LocTM adapter chart on pages 78-79. For a complete list of bolt lengths, see page 110.

SPEED-LOCTM ADAPTERS

SPEED-LOCTM ADAPTERS

410 Series Quick Change Adapters

Speed Release Tool 200-REL-1010 must be used to remove product from all adapters.



410-QCA-5000

FITS: 50° Shanks on Bourgault chisel plows and Morris Concept 2000 with 755 lb trip.

BOLT HOLE SPACING:

2-1/4" (57mm) center to center.

BOLTS: 1/2" (12mm) hex head bolts. See page 111.

NOTES: On a Bourgault four-hole shank, the center hole of the adapter should be plugged to protect the spring ball from NH3 gases when used as a NH3 applicator.

When installing 410 Series Speed-Loc[™] Adapters for use with NH3, fill the hole behind the spring ball with plumber's putty to protect from degradation caused by NH3.



410-QCA-5010

FITS: 50° Shanks on all chisel plows except Bourgault, Morris Concept 2000 with 755 lb trip, and some John Deere models.

Can be used on a 43° shank with a 7° wedge. See page 106.

BOLT HOLE SPACING:

1-3/4" to 3" (45 - 76mm) center to center slotted bolt hole spacing providing the ability to fit many different makes and models.

BOLTS: 1/2" (12mm) hex head bolts. See page 111.

NOTES: In rocky or abrasive conditions, the bottom nut may experience excessive wear or damage. This problem is alleviated by placing the bottom bolt in from the back of the shank and putting the nut inside the slot in front of the adapter.



410-QCA-5020

FITS: Lemken shanks

BOLT HOLE SPACING: 1-3/4" (45mm) center to center.

BOLTS: M12-DIN 608 10.9 plow bolts.



410-QCA-5060

FITS: Köckerling **BOLT HOLE SPACING:** N/A

BOLTS: M12-DIN 608 12.9 plow bolts.



410-QCA-5080


FITS: 50° Shanks on some older and current model John Deere 2410 and 2430 chisels plows, and Summers Superchisel.

BOLT HOLE SPACING:

2-1/4" (57mm) center to center.

BOLTS: For John Deere 1-1/4" shank use 1/2" x 3" Grade 8 hex head bolt prevailing torque lock nuts.

NOTES: Use bushing 880-BSH-2000 for installation on all John Deere shanks that have a split bottom bolt hole, and for Summers chisel plows. See page 106.



SAMPLE ASSEMBLY OF THE PATENTED 410 SERIES SPEED-LOC™ SYSTEM

Speed-LocTM Accessories & Replacement Parts

Speed Release Tool 200-REL-1010 must be used to remove product from all adapters.



410-KNH-7524, 7526, 7540 SWEEPS & SPOONS

76

Speed-LocTM Installation & Removal

Scan the QR codes with your smart phone camera to watch the how-to videos.

Preparation

Before installing a new set of seeding openers, fertilizer knives, sweeps or spikes on new or existing adapters, ensure that you visually inspect each adapter for the following signs of damage:

- broken, damaged or missing locking pin
- · completely depressed locking pin that will not retract back out (damaged spring ball)
- loose bolts, cracks and other signs of wear

Scan the QR code on the right with your smart phone camera to watch the video on how to replace a ball spring on Speed-LocTM Quick Change adapters.

Installation

When installing any product always use safety glasses and specified driver. See page 76.

- Firmly install product by sliding it onto the adapter by hand, over the locking pin, until it will no longer travel on the adapter.
- Place the appropriate driver over the product being installed to prevent damage to the nose or leading edge. With a 4 lb. (1.8 kg) hammer, strike the driver with the hammer several times driving the product upward onto the adapter until it contacts the top stopper.
- Product being driven on should be over the locking pin and snapped or locked into place in the hole of the product being driven on. Pin should be visible through the hole (see illustration).
 Product must be driven all the way on! Putting the product on part way and going into the field will NOT place the product onto the adapter.
 - Verify the pin has sprung into place of the hole in the product. Failure to do so will cause loss of product.
- 5 After a few hundred acres of work, check adapters. If they are loose on the shank re-torque the bolts.

New product may move slightly on the adapters. This is normal wear. If you notice any damage to the product or pin, replace damaged parts and return damaged parts to dealer. If product installs very hard and will not drive over the locking pin, do not use the product. Return it to dealer for replacement and warranty.

Scan the QR code above with your smart phone camera to watch the video on how to install products onto Speed-Loc™ Quick Change adapters.

Removal

5

When removing the product always use safety glasses and Speed-Release Tool (200-REL-1010). See page 76.

- D Strike the product sharply with a hammer on both sides of the product to loosen the rust and dirt between the adapter and product.
 - Place the hook of the release tool on top of the product stem; pressing down on the handle to depress the locking pin.
- While depressing the locking pin strike the top driving plate of the release tool with a hammer to move the product downward to clear the pin on the adapter and STOP. Driving the release tool beyond the pin will result in damaging the release tool, locking pin and spring ball. See illustration.
 - Remove the release tool; strike the top of the stem to remove the product the remainder of the way off the adapter body.
 - Clean and inspect the adapter and locking pin for damage. Follow installation instructions for reinstalling products.

Scan the QR code on the right with your smart phone camera to watch the video on how to remove products from *Speed-Loc™* Quick Change adapters.

77



SCAN WITH SMART PHONE CAMERA





PHONE CAMERA





Speed-Loc™ Adapter Chart

For North America & Australia

				1	200	SEF	RIES	5	4	410	SEF	RIES	5
	SHANK DEGREE	BOLT SIZE	HOLE CENTER	200-QCA-4700	200-QCA-4710	200-QCA-5000	200-QCA-5010	100-WDG-0700	410-QCA-5000	410-QCA-5010	410-QCA-5080	400-WDG-0300	400-WDG-0700
IAKE & MODEL	S	ă	I	ñ	ñ	ñ	ñ	÷	4	4	4	4	4
FM							1-		_				
80, 200, 250, 880	43°	7/16	1-3/4				1			_			
50, 2300, 310, 300	50° 50°	1/2 1/2	2-1/4 2-1/4				H			H			
SO SCARICHISEL	50	1/2	2-1/4				•						
IELD CULTIVATORS	47°	3/8	1-3/4										
CHISEL PLOWS	50°	1/2	2-1/4		-								
BOURGAULT													
ELD CULTIVATORS 6200, 8800, 8800, 8810, 8910	47°	1/2	1-3/4	•									
SPS 270, 360	50°	1/2	2-1/4										
5710, 5810 AIR DRILL	47°	1/2	1-3/4										
CHISEL PLOWS 200, 9400, 9500, 9800	50°	1/2	2-1/4			U							
BRADY FIELD CULTIVATORS	43°	3/8	1-5/8	(NIC	חער	APTE		יד או	110 V	DDI I	CAT		
CHISEL PLOWS	43° 50°	7/16	2-1/4	INC	, AD	evr: 1 E		211.11	ACIN	PPL	GAI	1010)	
BRILLION							-			-			
IFCT MO	47°	7/16	1-5/8										
BUSH HOG													
IELD CULTIVATORS	47°	3/8	1-3/4										
CHISEL PLOWS	50°	7/16	2-1/4										
ASE	470	2/2	1.0//		-								
C, FCW, FCM, 10, 50, 55, 645	47° 43°	3/8 1/2	1-3/4 2-1/4										ų
CASE IH	43	1/2	2-1/4				•	-					
255 TIGER-MATE II	47°	7/16	1-3/4										
5, 4300, 4500, 4600, 4700,	47°												
800, 4900		7/16	1-3/4		•								
/IBRASHANK	47°	7/16	1-3/4				_						_
/IBRACHISEL 5600, 5700	43°	1/2	2-1/4										
800, 5850, 5900 PTX 300, PTX 600	50° 50°	1/2 1/2	2-1/4 2-1/4				H			H			
ATX 400, 700 AIR HOE DRILL		1/2	2-1/4										
050 LB OR 550 LB TRIP	50°	1/2	2-1/4				•						
C-SHANKS	50°	1/2	2-1/4										
DGE-ON SHANKS				(NC	D A D	APTE	ER FC	DR TH	HIS A	PPL	CAT	ION)	
CIL				_									_
202, 179, 279, 379	47°	3/8	1-3/4							_			_
203, 204, 205 806, 807, 808	43° 43°	1/2 1/2	2-1/2							H			H
CHISEL PLOW (THICK SHANK)	43° 50°	7/16	2-1/2							÷			-
CNH (DMI)	-									-			
IELD CULTIVATORS	47°	7/16	1-3/4										
DEGELMAN													
IELD CULTIVATORS	47°	7/16	1-3/4										
000	50°	7/16	2-1/4							-			
3000-2 DEMSTER	50°	7/16	2-1/4										
CHISEL PLOWS	54°	7/16	2-1/4	(NC	חע(APTE	RFC)R TI		PPI	САТ	ION)	
DWARDS	54	,, 10	2 1/4	(INC	- 40			213.11		a n' El	541		
CHISEL PLOWS	50°	7/16	2-1/4										
ORWARD													
BOURGAULT TYNE													
80, 2700, 2800, 8800	47°	1/2	1-3/4										
USION DELTA	47°	1/2	1-3/4										
8000 & 400 SERIES C/P	50°	1/2	2-1/4				•			•			
ELD CULTIVATORS 3500,	47°	1/2	1-3/4										

				200 SERIES		410 SERIES				;			
MAKE & MODEL	SHANK DEGREE	BOLTSIZE	HOLE CENTER	200-QCA-4700	200-QCA-4710	200-QCA-5000	200-QCA-5010	100-WDG-0700	410-QCA-5000	410-QCA-5010	410-QCA-5080	400-WDG-0300	400-WDG-0700
6000 WITH FIELD	47°	1/2	1-3/4										
CULTIVATOR SHANK OPTION 6000 WITH CHISEL PLOW	47 50°	1/2	2-1/4	-									
SHANK OPTION ALL CHISEL PLOWS	50°	1/2	2-1/4				·			- -			
INCLUDING 7450	47°	1/2					-			-			
7560, 7550 FLEXI-COIL	47	1/2	1-3/4	•									
200, 400, 800	47°	7/16	1-3/4										
300, 340, 600	50°	1/2	2-1/4										
820 & ST820 WITH 350 LB & 550 LB TRIPS	47°	1/2	1-3/4		W		Ť			Ť			
820 & ST820 WITH 550 LB & 650 LB TRIPS	50°	1/2	2-1/4				W						
5000 & 7500 DEPENDING ON SHANK OPTION	47°	1/2	1-3/4										
5000 & 7500 DEPENDING ON SHANK OPTION	50°	1/2	2-1/4				U						
5000HD & 5500 AIR HOE							_						
DRILL 350 LB OR 550 LB TRIP	50°	1/2	2-1/4										
FRIGGSTAD													
FIELD CULTIVATORS	47°	7/16	1-3/4										
CHISEL PLOWS (OLDER MODELS)	50°	7/16	2-1/4										
CHISEL PLOWS	50°	1/2	2-1/4										
GASON													
5100 SERIES	46°	7/16	1-3/4										
SCARITILL & EH SCARITILL	47°	1/2	BOTH		•								
7100 ECOTILL	50°	1/2	2-1/4				•						
GESSNER HR 1200	50°	1/2	0.1/4										
GLENCOE	50	1/2	2-1/4							•			
PC, MPC, PCMW	47°	3/8	1-3/4										
CHISEL PLOWS	47°	7/16	2-1/4		-		U.						
HIGH CLEARANCE	50°	7/16	1-2/4				Ť.			Ŭ			
GRAHAM													
CHISEL PLOWS	50°	1/2	2-1/4										
400, 500, 1600, 2600	54°	7/16	2-1/4	(NC	AD/	APTE	RFC	DR TH	HIS A	PPL	CAT	ION)	
GREAT PLAINS													
8000, 7000	47°	7/16	1-3/4										
GYRAL IMPLEMENTS							_	_		_			
PENETRATOR T23, T25	43°	1/2	BOTH					-		-			
AG BNOSS T30 GYSLER	43°	7/16	BOTH				•	•		•			
CHISEL PLOWS	47°	7/16	2-1/4										
HESSTON	47	//10	2 1/4				-			-		-	
FIELD CULTIVATORS	47°	1/2	1-3/4		ų								
CHISEL PLOWS	50°	1/2	2-1/4										
HINIKER													
FIELD CULTIVATORS	47°	7/16	1-3/4										
CHISEL PLOWS	50°	1/2	2-1/4										
HORWOOD BAGSHAW													
350 SCARIBAR EDGE-ON	47°	1/2	1-3/4										
HORWARD	5.00	0/10	0.414				-			-			
CHISEL PLOWS ²	50°	9/16	2-1/4										
INTERNATIONAL 45, 46, 47	47°	7/16	1-3/4										
10, 50, 55, 75, 509, 645	47°	1/2	2-1/4		-								
JANKE													
UNIV DIRECT DRILL	50°	1/2	2-1/4										
U/D DRILL (HYD) EARLY	50°	1/2	2-1/4										

NOTES: 200 Series adapters should not be used on a chisel plow or heavy duty cultivator unless being used for seeding. ¹Sweeps will not work with this combination, for knife openers only. ²Bolt sizes will require adapting.

			~	•	•	•	•	2	•		•	8	2
	SHANK DEGREE	ш	HOLE CENTER	200-QCA-4700	200-QCA-4710	200-QCA-5000	200-QCA-5010	100-WDG-0700	410-QCA-5000	410-QCA-5010	410-QCA-5080	400-WDG-0300	400-WDG-0700
	NKD	BOLT SIZE	CEI	QCA	QCA	QCA	QCA	MDG	BCA	BCA	BCA	MDG	MDG
MAKE & MODEL	SHA	BOLI	HOL	200-	200-	200-	200-	0	10-1	410-	410-	-00 -00	40
JEOFFROY								·	•	•	•	•	
450	47°	3/8	1-3/4										
JOHN DEERE ³													
1000, 1010, 1050	43°	3/8	1-5/8	(NC		APTE	ERFO	DR TH	HIS A	PPL	CAT	ION)	
726, 2200, 2210, 2230 940, 960, 985	47° 47°	7/16 7/16	1-3/4 1-3/4		-								
730	47 47°	7/16	1-3/4		Ť								
735, 737, 610, 655, 680, 685,					-		4			5	6		
1600, 1610, 1650	50°	1/25	2-1/4										
1810, 1820, 1830, 1835 WITH 350 LB TRIPS	47°	1/2	1-3/4										
1810, 1820, 1830, 1835, H500, H500F WITH 500 LB TRIPS	50°	1/25	2-1/4							5	6		
2400, 2410, 2430	50°	1/25	2-1/4							5	6		
JOHN SHEARER													
UNIVERSAL CULTIVATOR	47°	7/16	1-3/4										
CHISEL PLOWS	50°	1/2	2-1/4										
KONGSKILDE				_				_					
C-SHANK	47°	1/2	1-3/4		-				<u> </u>				
S-TINE KRAUSE	47°	7/16	1-5/8		•								
600, 900, 3100, 4200	47°	7/16	1-3/4										
4000	50°	1/2	2-1/4		Ť								
5630, 5635	47°	1/2	1-3/4										
LEON													
CP77	43°	7/16	2-1/4										
ALL OTHER LEON	50°	1/2	2-1/4										
CHISEL PLOWS FIELD CULTIVATORS	47°	7/16	1-3/4						-				
MASSEY FERGUSON	47	1110	1 0/4						1				
160	47°	3/8	1-3/4										
259	47°	7/16	1-3/4										
124, 125, 126, 128, 133	54°	7/16	2-1/4	(NC	AD/	APTE	RFC	DR TH	HIS A	PPL	CAT	ION)	
MF 7300 CHISEL PLOW	50°	1/2	2-1/4										
MORRIS					_			_					
L225, L233, L240, L320	47° 47°	3/8	1-3/4		-								
CHALLENGER II, 9000, 9100 MAXIM, MAXIM II	47 47°	1/2	1-3/4 1-3/4		÷				-				
MAXIMIII	47°	1/2	1-3/4		Ŭ								
CONCEPT 2000 WITH	47°	1/2	1-3/4										
400 LB TRIP CONCEPT 2000 WITH					_								
550 LB TRIP CONCEPT 2000 WITH	47°	1/2	1-3/4		•								
LH 755 LB TRIP	50°	1/2	2-1/4				۳		•				
220, 4, 5, 6, 7	43°	7/16	2-1/4										
MAGNUM I	43°	1/2	2-1/4				-						
912, 8900, 9000, MAGNUM II MAGNUM III WITH	50°	1/2	2-1/4							•			
LH 755 LB TRIP	50°	1/2	2-1/4				•			•			
CHALLENGER L2 480	47°	3/8	1-3/4										
NEW HOLLAND													
SD 440A, SD 550A AIR HOE DRILL (DEPENDING ON SHANK OPTION)	47°	1/2	1-3/4		U								
SD 440A, SD 550A AIR HOE DRILL (DEPENDING ON SHANK OPTION)	50°	1/2	2-1/4				•			•			
ST 540 CHISEL PLOW	50°	1/2	2-1/4										
ST 250	47°	1/2	1-3/4										
ST 830 WITH 350 LB TRIP	47°	1/2	1-3/4										

200 SERIES

410 SERIES

	SHANK DEGREE	SIZE	HOLE CENTER	200-QCA-4700	200-QCA-4710	200-QCA-5000	200-QCA-5010	100-WDG-0700	410-QCA-5000	410-QCA-5010	410-QCA-5080	400-WDG-0300	400-WDG-0700
MAKE & MODEL	SHAN	BOLT SIZE	HOLE	200-Q	200-Q	200-Q	200-Q	100-V	410-Q	410-Q	410-Q	400-W	400-W
ST 830 WITH 550 LB TRIP (DEPENDING ON SHANK OPTION)	47°	1/2	1-3/4										
ST 830 WITH 550 LB TRIP (DEPENDING ON SHANK OPTION)	50°	1/2	2-1/4				•			W			
ST 830 WITH 650 LB TRIP	50°	1/2	2-1/4										
P2050, P2060 AIR HOE DRILL 350 LB OR 550 LB TRIP NOBLE	50°	1/2	2-1/4				•						
XR20	50°	7/16	2-1/4										
8000, 4000 MULTI-TOOL	50°	1/2	2-1/4				Ť			Ĩ.			
QUINSTAR													
FIELD FINISHER	47°	7/16	1-3/4										
FALLOW MASTER III	50°	1/2	2-1/4										
RYAN (RFM)											-		
1000 SERIES	47°	7/16	1-3/4										
SALFORD													
FIELD CULTIVATOR	47°	7/16	1-3/4										
SCHULTE													
1000 SERIES	50°	7/16	2-1/4										
SMALE					_								
MULTIVATOR	47°	7/16	1-3/4		•		-						
CHISEL PLOWS SUMMERS	50°	1/2	2-1/4										
SUPERCHISEL	50°	1/2	2-1/4										
SUNFLOWER	50	1/2	2 1/4								-		
CHISEL PLOWS	50°	1/2	2-1/4										
5000, 6000, 7000	47°	7/16	1-3/4		U.		-						
TAYLOR													
FIELD CULTIVATORS UNVERFERTH	47°	3/8	1-3/4		U								
PERFECTA II FIELD CULTIVATORS	47°	7/16	1-3/4		U								
VERSATILE													
DH730, DH750 WITH 350 LB & 550 LB TRIPS	47°	1/2	1-3/4	U									
C500 WITH 350 LB & 550 LB TRIPS C600 WITH 350 LB & 550 LB	47°	1/2	1-3/4	U									
TRIPS	47°	1/2	1-3/4	•									
C600 WITH 600 LB TRIP	50°	1/2	2-1/4										
C700 WITH 650 LB TRIP	50°	1/2	2-1/4										
VICTORY													
CHISEL PLOWS	50°	1/2	2-1/4										
WIL-RICH	476	7/46	1.04		-								
FIELD CULTIVATORS CHISEL PLOWS (1993 & OLDER)	47° 43°	7/16 7/16	1-3/4 2-1/4		•					u			U
CHISEL PLOWS (1994 & NEWER)	50°	1/2	2-1/4										
XL2, QX2	47°	7/16	1-3/4										
YEOMANS GRAHAM HOEME													
US CHISEL PLOWS	50°	1/2	2-1/4										
													_

NOTES: ³880-BSH-2000 should be used with all split John Deere shanks. ⁴Use wedge 880-WDG-0300 to correct pitch. ⁵Shanks that are mounted with a vertical bolt (28" standard). ⁶Shanks that are mounted with a horizontal bolt (32" standard).

200 SERIES 410 SERIES

Tillage

- Sweeps & Spikes
- Harrow Tines
- Disks
- Chisel Plow Points
- Deep Rippers
- Shank Savers & Nuggets
- Scrapers

24-30% LONGER WEAR LIFE

INCREASED DURABILITY

ARMOUR

0

REDUCED STEM WEAR

BETTER VALUE = MORE ACRES PER DOLLAR

A number of field tests have been conducted in North America and Europe. Results have shown that Blue Armour improves wear life by 24-30%. The variation in these results is attributed to the variety of soil and field conditions encountered during testing.

The sweeps, as shown in the photos to the right, were taken from a test conducted by an OEM in Germany on a small 4 metre machine. These tests substantiate that Blue Armour has raised the bar in wear life and overall value.



Blue Armour is available in select products within our bolt-on, 200 and 410 Series Speed-Loc[™] Quick Change sweeps and spoons. It is unavailable in anything that has a wear pad welded to it.

LOOK FOR THE BLUE ARMOUR SHIELD.

200 Series Speed-Loc™

Blue Armour options available. Look for the blue shield.

BLUE ARMOUR

SIZE	THICKNESS	PRODUCT NO.
4" (100mm)	1/4"(6mm)	200-PWV-0400
5" (140mm)	1/4" (6mm)	200-PWV-0500
5" (140mm)	5/16" (8mm)	200-PWV-0508
7" (180mm)	1/4" (6mm)	200-PWV-0700
7" (180mm)	5/16" (8mm)	200-PWV-0708
9" (230mm)	1/4" (6mm)	200-PWV-0900
9" (230mm)	5/16" (8mm)	200-PWV-0908
10" (254mm)	1/4" (6mm)	200-PWV-1000
10" (254mm)	5/16" (8mm)	200-PWV-1008
11" (280mm)	1/4" (6mm)	200-PWV-1100
11" (280mm)	5/16" (8mm)	200-PWV-1108
12" (305mm)	1/4" (6mm)	200-PWV-1200
12" (305mm)	5/16" (8mm)	200-PWV-1208
13" (330mm)	1/4" (6mm)	200-PWV-1300
13" (330mm)	5/16" (8mm)	200-PWV-1308
14" (355mm)	1/4" (6mm)	200-PWV-1400
14" (355mm)	5/16" (8mm)	200-PWV-1408
16" (406mm)	5/16" (8mm)	200-PWV-1608*
18" (457mm)	5/16" (8mm)	200-PWV-1808*

*THESE SWEEPS ARE ONLY AVAILABLE IN 5/16" (8MM) THICKNESS AND WERE DEVELOPED FOR WESTERN EUROPE. IT IS NOT RECOMMENDED FOR MOST NORTH AMERICAN FIELD CONDITIONS.



5" (200-PWV-0500)



9" (200-PWV-0908)



11" (200-PWV-1108)



13" (200-PWV-1308)



16" (200-PWV-1608)



To ensure proper installation of all 200 & 410 Series Speed-Loc™ sweeps and spikes use driver 400-DRV-1000.



14" (200-PWV-1408)

The Speed Release Tool 200-REL-1010 must be used when removing openers, sweeps and spikes from the *Speed-LocTM* Adapters. See page 76.



(52-56 HRC) that

extends to the top of

the stem to prevent

wear in abrasive soil

or when working at greater depths.

life.

injection.

This tool is made

specifically for slurry

(52-56 HRC) for extra

life. This tool is ideal

for primary tillage or

banding fertilizer.

83

TILLAGE SPEED-LOCTM SWEEPS & SPIKES

410 Series Speed-Loc[™]

Blue Armour options available. Look for the blue shield.

BLUE ARMOUR



6" (410-PWV-0600) (410-PWV-0608)

SIZ	THICKNESS	PRODUCT NO.
4" (100mm)	1/4" (6mm)	410-PWV-0400
6" (150mm)	1/4" (6mm)	410-PWV-0600
6" (150mm)	5/16" (8mm)	410-PWV-0608
8" (200mm)	1/4" (6mm)	410-PWV-0800
8" (200mm)	5/16" (8mm)	410-PWV-0808
10" (254mm)	1/4" (6mm)	410-PWV-1000
10" (254mm)	5/16" (8mm)	410-PWV-1008
12" (305mm)	1/4" (6mm)	410-PWV-1200
12" (305mm)	5/16" (8mm)	410-PWV-1208
14" (355mm)	1/4" (6mm)	410-PWV-1400
14" (355mm)	5/16" (8mm)	410-PWV-1408
16" (406mm)	1/4" (6mm)	410-PWV-1600
16" (406mm)	5/16" (8mm)	410-PWV-1608
18" (457mm)	5/16" (8mm)	410-PWV-1808





16" (410-PWV-1600) (410-PWV-1608)



8" (410-PWV-0800) (410-PWV-0808)



10" (410-PWV-1000) (410-PWV-1008)



12" (410-PWV-1200) (410-PWV-1208)



14" (410-PWV-1400) (410-PWV-1408)



To ensure proper installation of all 200 & 410 Series Speed-Loc™ sweeps and spikes use driver 400-DRV-1000.



The Speed Release Tool 200-REL-1010 must be used when removing openers, sweeps and spikes from the Speed-LocTM Adapters. See page 76.

TILLAGE SPEED-LOCTM SWEEPS & SPIKES

85



410-PWV-0418

SWEEP W/ HARDENED WEAR PAD

This sweep has a 3/8" by 2" hardened wear pad (52-56 HRC) for longer life. The sweep is 5/16" (8mm) thick and 4" (100mm) wide.

This sweep runs at a 13° pitch, which is steeper than the regular 410 Series sweep and provides more disturbance.

This tool is ideal for primary tillage or banding fertilizer.



410-PWV-0418ML

MAX LIFE[™] SWEEP W/ HARDENED WEAR PAD

The same as **410-PWV-0418** with the addition of heat applied, embedded carbide on the underside. See page 93.



410-PWV-0518

SWEEP W/ HARDENED WEAR PAD

This sweep is 5/16" (8mm) thick by 5" (127mm) wide. It has a 3/8" x 2" hardened wear pad (52-56 HRC) for longer life.

It runs at a 3° pitch, the same as a standard sweep.



410-SPK-0200

SPIKE

This heavy-duty quick change spike is 5/8" (15mm) thick by 2" (50mm) wide by 9" (230mm) long. It has a 3/8" x 2" hardened wear pad (52-56 HRC) for extra life. This tool is ideal for primary tillage or banding fertilizer.



410-SPK-0200ML

MAX LIFE™ SPIKE

The same as 410-SPK-0200 with the addition of heat applied, embedded carbide on the underside. See page 93.

"

It was a tough spring for wear on sweeps but the BTT sweeps are a good product. I think they wore more evenly and slightly longer than the John Deere sweep, hard to tell how much longer they lasted due to the dry soil.

I liked the longer neck on them as well. The bottom bolt gets wear on it before they need to be changed but the longer neck seems to minimize that.

Kyle Jorgenson, North Dakota, USA

TILLAGE BOLT-ON SWEEPS, SPIKES & CHISELS

Blue Armour options available. Look for the blue shield.

The Extended Stem Advantage

Bolt-on sweeps fit all makes and models of tillage equipment. The stem, or neck, on these bolt-on sweeps are longer than that of our competitors. This extended stem allows us to punch the bolt holes higher than on any other brand of sweep.

The results are reduced stem breakage, less wear on the shank, and less wear and stone damage to the bottom bolt. Less wear on the shank extends the useful life of the sweep, while less stone damage on the bottom bolt means fewer problems when changing shovels.

PRODUCT NO.

043-PWV-0800

043-PWV-1000

043-PWV-1200

043-PWV-1400

043-PWV-1600

043-PWV-1800

The extended stem feature saves you time and money.



043 Series

SIZE

8" (200mm)

10" (254mm)

12" (305mm)

14" (355mm)

16" (420mm) 18" (460mm)

FITS: Heavy-duty chisel plows with 43° shanks and 2-1/4" to 2-1/2" (57 - 64mm) hole centers.

THICKNESS

1/4" (6mm)

1/4" (6mm)

1/4" (6mm)

1/4" (6mm)

1/4" (6mm)

1/4" (6mm)

	047	Seri	ies
--	-----	------	-----

FITS: Field cultivators with 47° shanks and 1-3/4" (45mm) hole centers.

SIZE	THICKNESS	PRODUCT NO.
4" (100mm)	1/4" (6mm)	047-PWV-0400
7" (180mm)	5/16" (8mm)	047-PWV-0708
9" (230mm)	1/4" (6mm)	047-PWV-0900
9" (230mm)	5/16" (8mm)	047-PWV-0908
10" (254mm)	1/4" (6mm)	047-PWV-1000
10" (254mm)	5/16" (8mm)	047-PWV-1008
11" (280mm)	1/4" (6mm)	047-PWV-1100
12" (305mm)	1/4" (6mm)	047-PWV-1200
13" (330mm)	1/4" (6mm)	047-PWV-1300
13" (330mm)	5/16" (8mm)	047-PWV-1308

050 Series

FITS: Heavy-duty chisel plows with 50° shanks and 2-1/4" (57mm) hole centers.

SIZE	THICKNESS	PRODUCT NO.	SIZE	THICKNESS	PRODUCT NO.
6" (150mm)	1/4" (6mm)	050-PWV-0600	14" (355mm)	1/4" (6mm)	050-PWV-1400
8" (200mm)	1/4" (6mm)	050-PWV-0800	16" (420mm)	1/4" (6mm)	050-PWV-1600
10" (254mm)	1/4" (6mm)	050-PWV-1000	16" (420mm)	5/16" (8mm)	050-PWV-1608
12" (305mm)	1/4" (6mm)	050-PWV-1200	18" (460mm)	1/4" (6mm)	050-PWV-1800

87







070-RCH-0451

REVERSIBLE CHISEL

This reversible chisel is 5/16" (8mm) thick and 4" (100mm) wide. It has 1-3/4" (45mm) bolt hole spacing to fit light- and medium-duty field cultivators.

It is used mostly for primary tillage in the fall or early spring.

070-RCH-0452

REVERSIBLE CHISEL

This reversible chisel is 5/16" (8mm) thick and 4" (100mm) wide. It has 2-1/4" to 2-1/2" (57 - 63mm) bolt hole spacing.

It is used mostly for primary tillage in the fall or early spring.

070-RSP-0200A

REVERSIBLE SPIKE

This reversible spike is 2" (50mm) wide, 5/8" (16mm) thick and 14-1/2" (368mm) long. It has 1-3/4" to 2" (45 - 57mm) bolt hole spacing.

It is shorter than our other two reversible spikes, and is designed for light- to medium-duty field cultivators or for chisel plows where ground clearance in transport is a concern.





REVERSIBLE SPIKE

FITS: Bourgault chisel plow and Morris LH 755 shank.

On 43° machines the shank curvature may interfere with installation.

This reversible spike is 2" (50mm) wide, 5/8" (16mm) thick and 17" (431mm) long.

It has 2-1/4" (57mm) bolt hole spacing and is flat through the bolt hole section.



070-RSP-0220A

REVERSIBLE SPIKE

FITS: Any chisel plow shank except Bourgault chisel plow and Morris LH 755 shank.

On 43° machines the shank curvature may interfere with installation.

This reversible spike is 2" (50mm) wide, 5/8" (16mm) thick and 16-1/2" (419mm) long.

It has 2-1/4" to 2-1/2" (57 - 63mm) bolt hole spacing and is curved at the bolt hole section.



030-HLD-2000

HOLDER

FITS: John Deere 2210 47° shank, Salford Curved Flat S-Tine two piece shank.

This holder allows the use of our 200 Series tips, thus providing a much longer wearing alternative to what is currently common in the industry.

Tips sold separately. See pages 12-13.

🖤 Cast Sweeps & Chisel Plow Points

Manufactured by Richmond Brothers Equipment



810-SIH-0700

CAST SWEEP

FITS: Case IH

SIZE: 7"

OVERVIEW: 47°, 1-3/4" Centers, 7/16" Bolt

RICHMOND BROS PART #: RB7IH



810-SIH-0900

CAST SWEEP

FITS: Case IH SIZE: 9"

OVERVIEW: 47°, 1-3/4" Centers, 7/16" Bolt

RICHMOND BROS PART #: RB9IH



810-SJD-0700 CAST SWEEP

FITS: John Deere

SIZE: 7"

OVERVIEW: 47°, 1-3/4" Centers, 7/16" Bolts

RICHMOND BROS PART #: RB7JD



810-SJD-0900 CAST SWEEP

SIZE: 9"

OVERVIEW: 47°, 1-3/4" Centers, 7/16" Bolts



810-CPP-0200

CHISEL PLOW POINT

SIZE: 2"

OVERVIEW: Reversible, 1-3/4 "- 2-3/4" Hole Centers

RICHMOND BROS PART #: RBDC



810-CPP-0750

CHISEL PLOW POINT

SIZE: 7-1/2"

OVERVIEW: Wing, 50°, 2-1/4" Hole Centers, 1/2" Bolts **RICHMOND BROS PART #:** RBPR



810-SKG-0275

CHISEL PLOW POINT

FITS: Kongskilde SIZE: 2-3/4" **OVERVIEW:** Single 7/16"

Bolt

RICHMOND BROS PART #: RB234K



810-SKG-0400

CHISEL PLOW POINT

FITS: Kongskilde **SIZE:** 4"

OVERVIEW: Duck Foot, Single 7/16" Bolt

RICHMOND BROS PART #: RB4K

FITS: John Deere

RICHMOND BROS PART #: RB9JD

89



Manufactured by Richmond Brothers Equipment



815-RIH-0300

DEEP RIPPER

FITS: Case IH/DMI SIZE: 3" OVERVIEW: 1-1/4" Parabolic, 1 Hole Ripper Point

RICHMOND BROS PART #: RB3C

815-RIH-1000

DEEP RIPPER

DESCRIPTION: 1-1/4" Parabolic,

FITS: Case IH/DMI

1 Hole Ripper Point

SIZE: 10"



815-RIH-0500 DEEP RIPPER

FITS: Case IH/DMI

SIZE: 5" OVERVIEW: 1-1/4" Parabolic, 1 Hole Ripper Point

RICHMOND BROS PART #: RB5C



815-RIH-1400

DEEP RIPPER

FITS: Case IH/DMI

SIZE: 14"

DESCRIPTION: 1-1/4" Parabolic, 1 Hole Ripper Point

RICHMOND BROS PART #: RB14C



815-RJD-0700

DEEP RIPPER

FITS: John Deere/Dom

SIZE: 7"

DESCRIPTION: 1-1/4" Parabolic, 2 Hole Ripper Point

RICHMOND BROS PART #: RB7



815-RIH-0700

DEEP RIPPER

FITS: Case IH/DMI SIZE: 7" OVERVIEW: 1-1/4" Parabolic,

1 Hole Ripper Point

RICHMOND BROS PART #: RB7C



815-RJD-0300

DEEP RIPPER

FITS: John Deere/Dom SIZE: 3" DESCRIPTION: 1-1/4" Parabolic, 2 Hole Ripper Point

RICHMOND BROS PART #: RB3



815-RJD-1000 & 1400

DEEP RIPPER

FITS: John Deere/Dom

SIZE: 815-RJD-1000 10" 815-RJD-1400 14"

DESCRIPTION: 1-1/4" Parabolic, 2 Hole Ripper Point

RICHMOND BROS PART #: 815-RJD-1000 RB10, 815-RJD-1400 RB14



815-RJD-0500

DEEP RIPPER

FITS: John Deere/Dom SIZE: 5" DESCRIPTION: 1-1/4" Parabolic,

2 Hole Ripper Point RICHMOND BROS PART #: RB5

Shank Savers & Nuggets

Manufactured by Richmond Brothers Equipment





815-RSS-0011

SHANK SAVER

FITS: CASE/IH 870/875

OVERVIEW: Nugget style design double shank saver. Designed to fill with dirt first so that your tillage tools remain protected.

815-RSS-0020

SHANK SAVER

FITS: Krause Dominator


OVERVIEW: Nugget style design single shank saver. Designed to fill with dirt first so that your tillage tools remain protected.

815-RSS-0030

SHANK SAVER

FITS: John Deere

OVERVIEW: Nugget style design single shank saver. Designed to fill with dirt first so that your tillage tools remain protected.





Extend the life of your wear parts.

The $MAX LIFE^{TM}$ process infuses tungsten carbide onto wear parts, creating the toughest, most economical, and longest-lasting tillage tools available. MAX LIFE tungsten carbide hard facing is cost effective and increases the useful life of wear parts longer than other hard facing processes.

Years of rigorous field tests consistently show that the useful life is extended many times over, depending on the application.



Keep disks and packer wheels clean and free of debris.



015-JDS-2680

FITS: John Deere, Norwood REPLACES OEM#: John Deere 55-4-01605, 5NS55401716



015-SRC-0001

FITS: Bourgault 3310, 3320 & 3420, SE, QDA & XTC, John Deere 1870 Conserva Pak

REPLACES OEM#: Bourgault N/A John Deere A88182

NOTES: This packer scraper is sized to fit multiple mounting brackets. Scraper arm assembly is required on Bourgault machines.



015-SRC-0004

FITS: Wishek Tandem Disk Model 814NT, 842NT & 862NT

REPLACES OEM#: Wishek W105216 Flaman PWI105216



015-SRC-0005 015-SRC-0006

FITS: Case IH 800 & 900, NH P2070 & 2075

REPLACES OEM#: CNH Precision Scraper RH 84336698 CNH Precision Scraper LH 84336699

015-SRC-0006 LEFT 015-SRC-0005 RIGHT



010-DEG-1001

FITS: Degelman Pro-Till REPLACES OEM#: 572955



010-DEG-1001ML

FITS: Degelman Pro-Till

REPLACES OEM#: 572957

NOTES: This scraper has *MAX LIFE™* tungsten embedded carbide applied to wear edges.



015-ASY-0011 015-ASY-0012

Bourgault SE & QDA scraper arm assembly. NOTES: 015-ASY-0011 LEFT 015-ASY-0012 RIGHT




015-ASY-0021 015-ASY-0022

Bourgault XTC scraper arm assembly. NOTES: 015-ASY-0021 LEFT 015-ASY-0022 RIGHT

93

MAX LIFETM Sweeps, Spikes & Chisels

Speed-Loc[™] & Bolt-On Options



200-SPK-0200ML

QUICK CHANGE SPIKE

FITS: 200 Series *Speed-Loc*[™] (47° shank)

The spike is 5/8" (15mm) thick, 2-1/4" (57mm) wide and 6" (150mm) long. It has a hardened wear pad (52-56 HRC) for extra life.

Heat applied, embedded carbide has been added to the nose. Ideal for primary tillage or banding fertilizer.




200-PWV-0405ML

QUICK CHANGE SWEEP

FITS: 200 Series *Speed-Loc™* (47° shank)

The sweep is 1/4" (6mm) thick and 4" (100mm) wide. It has a hardened wear pad (52-56 HRC) which increases the life expectancy.

Heat applied, embedded carbide has been added to the underside. The sweep nose runs 1/2" (12mm) lower than the other 200 Series sweeps. The increased pitch improves penetration in hard or compacted ground. Ideal for fall tillage or deep working.



410-SPK-0200ML


QUICK CHANGE HD SPIKE

FITS: 410 Series *Speed-Loc*[™] (47° shank)

The spike is 2" (50mm) wide, 5/8" (15mm) thick and 9" (230mm) long.

It has a hardened wear pad (52-56 HRC) for extra life.

Heat applied, embedded carbide has been added to the underside. Ideal for primary tillage or banding fertilizer.



410-PWV-0418ML


QUICK CHANGE SWEEP

FITS: 410 Series *Speed-Loc™* (47° shank)

Heat applied, embedded carbide has been added to the underside.

The sweep has a 3/8" hardened wear pad (52-56 HRC) for longer life. The sweep is 5/16" (8mm) thick and 4" (100mm) wide.

This sweep runs at a 13° pitch, steeper than the regular 410 Series sweep.



070-RCH-0451ML

REVERSIBLE CHISEL

This reversible chisel has heat applied, embedded carbide added to the underside.

It is 5/16" (8mm) thick and 4" (100mm) wide. It has 1-3/4" (45mm) bolt hole spacing to fit light- and medium-duty field cultivators.

It is used mostly for primary tillage in the fall or early spring.



070-RCH-0452ML

QUICK CHANGE HD SPIKE

FITS: 410 Series Speed-Loc[™] (47° shank)

The spike is 2" (50mm) wide, 5/8" (15mm) thick and 9" (230mm) long. It has a hardened wear pad (52-56 HRC) for extra life.

Heat applied, embedded carbide has been added to the underside. Ideal for primary tillage or banding fertilizer. TILLAGE MAX LIFETM HARROW TINES

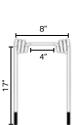
Ask your BTT dealer for the latest additions to our lineup.

010-HAR-3814ML

COIL I.D.: 1-15/16" DIMENSIONS: 3/8" X 8-1/4" X 14-1/2" FITS: Summers/Herman (OEM #8H1110S)

010-HAR-3817ML

COIL I.D.: 1-13/16" DIMENSIONS: 3/8" X 8" X 17" FITS: Bourgault (OEM #2070-27)



2-7/16

14-1/2"

010-HAR-4309ML

COIL I.D.: 2-1/16" DIMENSIONS: 7/16" X 9" X 16" FITS: John Deere (OEM #N236890)



<u></u>9

20,

010-HAR-4375ML

COIL I.D.: 2-1/8" DIMENSIONS: 7/16" X 10" X 20" FITS: Bourgault 6000/Delmar 5500

Bourgault 6000/Delmar 5500 (OEM #2070-77, #2070-77-01)

010-HAR-5000ML

COIL I.D.: 2-9/16" DIMENSIONS: 1/2" X 10" X 20" FITS: Salford (OEM #R60000)



010-HAR-5001ML

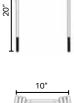
COIL I.D.: 2-11/16" DIMENSIONS: 1/2" X 10" X 22" FITS: Bourgault XR770 (OEM #2070-79, 2070-79-01)



010-HAR-5008ML COIL I.D.: 2-5/8" DIMENSIONS: 1/2" X 8" X 20" FITS: Bourgault 8800/8810/8910 series Cultivator, SPS 270/360/365, and 9000 Series CP (OEM #2070-76)

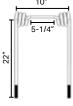
COIL I.D.: 2" DIMENSIONS: 1/2" X 12-1/4" X 20" FITS: John Deere (OEM #N236516)

010-HAR-5020ML



010-HAR-5022ML

COIL I.D.: 2-3/4" DIMENSIONS: 1/2" X 10" X 22" FITS: Elmer's (OEM #21370, 12137000)



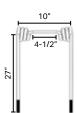


COIL I.D.: 2-3/4" DIMENSIONS: 1/2" X 10" X 24" FITS: Rite Way (OEM #404-0039)



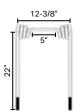
010-HAR-5027ML

COIL I.D.: 2-5/8" DIMENSIONS: 1/2" X 10" X 27" FITS: Morris (OEM #H27900)



010-HAR-5028ML UNIVERSAL

COIL I.D.: 2-9/16" DIMENSIONS: 1/2" X 12-3/8" X 22" FITS: CNH/Flexi-Coil (OEM #87505461) Summers/Herman (OEM #8H1180S)



3 YEAR Limited Warranty

From the date of purchase against breakage for three years prorated to a maximum of 100%.

010-HAR-5029ML UNIVERSAL

COIL I.D.: 2-5/8" DIMENSIONS: 1/2" X 12-3/8" X 26" FITS: Summers (OEM #8H1184S)



010-HAR-5625ML UNIVERSAL

COIL I.D.: 2-5/8" DIMENSIONS: 9/16" X 12" X 26" FITS:

Bourgault/Delmar (OEM #2070-28) Brandt (OEM #B021750) Flexi-Coil (OEM #90081C, 87445314) Gates (OEM #120240, 120241) Pillar (OEM #212-033, 212-145) Rite Way (OEM #404-0010, 404-0028) Summers/Herman (OEM #8H1190S)

010-HAR-5627ML

COIL I.D.: 2-5/8" DIMENSIONS: 9/16" X 10" X 27" FITS: Morris (OEM #H49499)



010-HAR-6250ML UNIVERSAL

COIL I.D.: 2-5/8" DIMENSIONS: 5/8" X 12-1/2" X 27" FITS:

Bourgault (OEM #2070-70, 8606-13) Brandt (OEM #B021751, C516584) Gates (OEM #120229, 120230) Rite Way (OEM #404-0030) Summers/Herman (OEM #8H1195S)




COIL I.D.: 2-5/8" DIMENSIONS: 9/16" X 12" X 26" FITS: Degelman (OEM #143112, 143516)



010-DEG-6227ML

COIL I.D.: 2-5/8" DIMENSIONS: 5/8" X 12-1/2" X 27" FITS: Degelman (OEM #143113, 143507,

Degelman (OEM #143113, 14350 143517)



MAX LIFE[™] Harrow Tines have outperformed regular tines by up to 6X.

There is no more need to worry about excessive tine wear in dry soil conditions before the fall rain. People tend to put off harrowing when the soil is too dry. Harrowing behind the combine as soon as possible maximizes the benefits of straw management and even next years' germination.

This product changes the harrowing/time management decision, and there is a good chance the life of this tine will be close to the life of the harrow bar itself. I wouldn't hesitate to recommend the *MAX LIFE* tine to anyone.

Shawn Blandin, Synergy Farms, St. Brieux, SK



10,000 ACRES OF WEAR COMPARING A MAX LIFE TINE TO A REGULAR TINE.

TILLAGE MAX LIFETM HARROW TINES

MAX LIFETM Harrow Tine Quick Reference

Ask your BTT dealer for the latest additions to our lineup.

OEM	OEM NUMBER	DIMENSIONS	BTT PART NUMBER
BOURGAULT / DELMAR			
BOURGAULT	#2070-27	3/8" x 8" x 17"	010-HAR-3817ML
BOURGAULT / DELMAR	#2070-28	9/16" x 12" x 26"	010-HAR-5625ML Universal
BOURGAULT	#2070-70	5/8" x 12-1/2" x 27"	010-HAR-6250ML Universal
BOURGAULT 9500CP	#2070-76	1/2" x 8" x 20"	010-HAR-5008ML
BOURGAULT 6000 / DELMAR 5500	#2070-77	7/16" x 10" x 20"	010-HAR-4375ML
BOURGAULT / DELMAR	#2070-77-01	7/16" x 10" x 20"	010-HAR-4375ML
BOURGAULT XR770	#2070-79	1/2" x 10" x 22"	010-HAR-5001ML
BOURGAULT XR770	#2070-79-01	1/2" x 10" x 22"	010-HAR-5001ML
BOURGAULT	#8606-13	5/8" x 12-1/2" x 27"	010-HAR-6250ML Universal
BRANDT	10000 10		
	#B021750	9/16" x 12" x 26"	010-HAR-5625ML Universal
	#B021751	5/8" x 12-1/2" x 27"	010-HAR-6250ML Universal
	#C516584	5/8" x 12-1/2" x 27"	010-HAR-6250ML Universal
CNH / FLEXI-COIL	#0010004	5/0 × 12-1/2 × 2/	OTO THAN 0230ML ONWEISA
GIAIT / FLEAFGUIL	#97505461	1/2" x 12-3/8" x 22"	010-HAR-5028ML Universal
	#87505461		
	#90081C	9/16" x 12" x 26"	010-HAR-5625ML Universal
	#87445314	9/16" x 12" x 26"	010-HAR-5625ML Universal
DEGELMAN	#140110	0/10/1 + 10/1 - 00/1	
	#143112	9/16" x 12" x 26"	010-DEG-5626ML
	#143516	9/16" x 12" x 26"	010-DEG-5626ML
	#143113	5/8" x 12-1/2" x 27"	010-DEG-6227ML
	#143507	5/8" x 12-1/2" x 27"	010-DEG-6227ML
	#143517	5/8" x 12-1/2" x 27"	010-DEG-6227ML
ELMER'S			
	#21370	1/2" x 10" x 22"	010-HAR-5022ML
	#12137000	1/2" x 10" x 22"	010-HAR-5022ML
GATES			
	#120240	9/16" x 12" x 26"	010-HAR-5625ML Universal
	#120241	9/16" x 12" x 26"	010-HAR-5625ML Universal
	#120229	5/8" x 12-1/2" x 27"	010-HAR-6250ML Universal
	#120230	5/8" x 12-1/2" x 27"	010-HAR-6250ML Universal
JOHN DEERE			
	#N236516	1/2" x 12-1/4" x 20"	010-HAR-5020ML
	#N236890	7/16" x 9" x 16"	010-HAR-4309ML
MORRIS			
	#H27900	1/2" x 10" x 27"	010-HAR-5027ML
	#H49499	9/16" x 10" x 27"	010-HAR-5627ML
PILLAR			
	#212-033	9/16" x 12" x 26"	010-HAR-5625ML Universal
	#212-145	9/16" x 12" x 26"	010-HAR-5625ML Universal
RITE WAY		-	
	#404-0039	1/2" x 10" x 24"	010-HAR-5024ML
	#404-0010	9/16" x 12" x 26"	010-HAR-5625ML Universal
	#404-0028	9/16" x 12" x 26"	010-HAR-5625ML Universal
	#404-0030	5/8" x 12-1/2" x 27"	010-HAR-6250ML Universal
SALFORD		5/5 X 12 1/2 X 2/	
	#R60000	1/2" x 10" x 20"	010-HAR-5000ML
	#00000	1/2 × 10 × 20	
SUMMERS / HERMAN	101144400		
	#8H1110S	3/8" x 8-1/4" x 14-1/2"	010-HAR-3814ML
	#8H1180S	1/2" x 12-3/8" x 22"	010-HAR-5028ML Universal
	#8H1184S	1/2" x 12-3/8" x 26"	010-HAR-5029ML Universal
	#8H1190S	9/16" x 12" x 26"	010-HAR-5625ML Universal
	#8H1195S	5/8" x 12-1/2" x 27"	010-HAR-6250ML Universal

Why consider fall tillage?

It can improve your bottom line.

- Incorporates organic matter back into the soil, feeding soil microbes and improving soil health.
- Breaks up hard-pan to encourage strong root growth and allow spring snow melt to soak in.
- Suppresses stubborn weeds and reduces the possibility of chemical resistance.
- Aerates the soil, allowing oxygen and nutrients to flow through and feed microbes.
- Exposes black soil, warming soil quicker in the spring and promoting faster germination.
- Smooths uneven ground and wheel ruts while drying out wet fields.
- Saves time in the spring by applying fertilizer with fall tillage.

Check out our fall tillage products to fit any color and fit your farm.

With the BTT Demo Program you can even try a few parts before you buy. No pressure. No obligation to buy.

Blue Armour Sweeps Page 82-8<u>7</u>

MAX LIFE™ Harrow Tines Page 94-95 Non-Freeze Fertilizer Knives Page 68-69

Spikes Page 83-87 Niaux 200 Disks Page 98-103

NIAUX 200 Boost Your Performance



The research and development efforts in metallurgy and heat treatment have resulted in a line of coulters and disk blades that outperform the competition. Special boron-carbon steel along with patented transitional heat treatment results in a consistently longer wearing blade with less dulling on the leading edge without sacrificing durability.

LONG-LASTING

Thanks to increased hardness in the working area, *Niaux* 200 disks have a 20-40% longer lifespan than other disks on the market.

EFFECTIVE

Niaux 200 disk blades ensure a perfect cutting quality throughout their lifetime.

ROBUST

Niaux 200 disk blades are very resilient and are designed to resist extreme shocks and deformations.

Life time replacement warranty against breakage.



TO LEARN MORE VISIT forgesdeniaux.com or tillagetools.ca/niaux-200-disk-blades/

500-2	0.00-1000	500-2	0.1015	500-2	000-1035	500-2	00-1040	
	OURGAULT		500-200-1015 FITS: BOURGAULT		OURGAULT		OURGAULT	
Bourgault M Coulter Drill	RB® III, 3720	Bourgault 38	Bourgault 3820 Coulter Drill Original Manufacturer's Part		Bourgault MRB® I / Series 20 Original Manufacturer's Part		Bourgault MRB® II / Series 25 Original Manufacturer's Part	
Replaces OEM Part #	2085-04	Replaces OEM Part #	2085-05	Replaces OEM Part #	6407-25	Replaces OEM Part #	6717-99	
Disk Type	Flat Coulter Single Bevel	Disk Type	Flat Coulter Single Bevel	Disk Type	Flat Coulter Double Bevel	Disk Type	Flat Coulter Double Bevel	
Dimensions	20-1/2" x 5mm	Dimensions	20-1/2" x 5mm	Dimensions	18-3/8" x 4.5mm	Dimensions	20-3/8" x 4.5mm	
Pilot Hole Size	3.660"	Pilot Hole Size	3.660"	Pilot Hole Size	3.645"	Pilot Hole Size	3.645"	
# of Bolt Holes	4 Beveled Holes	# of Bolt Holes	4	# of Bolt Holes	4	# of Bolt Holes	4	

All product and company names are trademarks^M or registered[®] trademarks of their respective holders. Use of them does not imply any affiliation with or endorsement by them. MRB[®], Mid Row Banders[®], and Mid Row Banders[®] are Trademarks of Bourgault Industries Ltd. and used with permission.

500-20	0-1025				
FITS: AMITY	//CONCORD				
Replaces OEM Part #	34354				
Disk Type					
Dimensions	18" x 5mm				
Pilot Hole Size	3-5/8″				
# of Bolt Holes	4				







517-200-1005

FIIS. DEOLLIVIAN	
AVAILABLE SPRING 2022 Pro-Till	
Original Manufacturer's Part	
Replaces OEM Part # 143556	
Disk Type	Plain Concave
Dimensions	20" X 6.5mm
Pilot Hole Size	N/A
# of Bolt Holes	4



FITS: DEGELMAN

AVAILABLE SPRING 2022 Pro-Till Original Manufacturer's Part	
Replaces OEM Part # 143550	
Disk Type	Plain Concave
Dimensions 18" X 6.5mm	
Pilot Hole Size N/A	
# of Bolt Holes 4	
<u>.</u>	



51/-200-1025

FITS: DEGELMAN

AVAILABLE SPRING 2022 Pro-Till Original Manufacturer's Part	
Replaces OEM Part # 143566	
Disk Type	Plain Concave
Dimensions 22" X 6.5mm	
Pilot Hole Size N/A	
# of Bolt Holes 4	

AVAILABLE SOON! BLADES TO FIT

AMAZONE

Notched 20″ x 5mm

SPEED-TILLER / CASE IH

Notched 24″ x 6.5mm

WISHEK Smooth 28" x 8mm

TILLAGE NIAUX 200 DISK BLADES

100



N/A

4

NEW	-	L
5		
	at after a	
5.255 (1996) -	22-200-103	:0

 FITS: DEGELMAN

 AVAILABLE SPRING 2022


 Pro-Till
 Original Manufacturer's Part

 Replaces OEM Part #

 143563
 U Notch Concave

Disk Type	O NOTETI OUTICAVE
Dimensions	22" X 6.5mm
Pilot Hole Size	N/A
# of Bolt Holes	4





Pilot Hole Size

of Bolt Holes

522-200-1025

FITS: DEGELMAN

AVAILABLE SPRING 2022 Pro-Till Original Manufacturer's Part

Replaces OEM Part #	143566
Disk Type	Double V Notch Concave
Dimensions	22" X 6.5mm
Pilot Hole Size	N/A
# of Bolt Holes	4



510-200-1000 FITS: GREAT PLAINS

Turbo Chopper, Turbo-Max , Turbo Till & Turbo Till II

Replaces OEM Part #	820-011C
Disk Type	20 Wave RT Coulter
Dimensions	20-1/2" x 6.5mm
Pilot Hole Size	1-3/4" Round
# of Bolt Holes	N/A



511-200-1000

FITS: GREAT PLAINS

Vantage I Fertilizer Coulter, Zone Coulter & HD Utility Coulter


Replaces OEM Part #	820-215C
Disk Type	20 Wave RT Coulter
Dimensions	18" x 5mm
Pilot Hole Size	4"
# of Bolt Holes	4

Interested in BTT Products?

With the BTT Demo Program you can try before you buy.

Bourgault Tillage Tools | 2022 Product Catalogue

500-20	0-1010
FITS: JOH	HN DEERE
JD 750, 752, 1560, 1590, 1690, 1850, 1860, 1890, 1890 CCS, 1895, 1990 & 1835 SFP Air Hoe, N500, N500F & H500F	
Replaces OEM Part #	N283804
Disk Type	Flat Coulter
Dimensions	18" x 5mm
Pilot Hole Size	3″




517-200-1030

FITS: JOHN DEERE & NORWOOD

JD: 2680H Norwood: Kwik-Till

JD NS90340003
NW 18199A &
19028A
Plain Concave
20" x 6.5mm
N/A
4



JD: 2680H Norwood: Kwik-Till

Replaces OEM Part #	JD NS90340002 NW 18354A
Disk Type	Notched Concave
Dimensions	20" x 6.5mm
Pilot Hole Size	N/A
# of Bolt Holes	4



4

522-200-1000

FITS: LEMKEN

Heliodor 8

of Bolt Holes

Replaces OEM Part #	3490471
Disk Type	Notched Concave
Dimensions	18" x 5mm
Pilot Hole Size	N/A
# of Bolt Holes	6




522-200-1005

FITS: LEMKEN

Rubin 9

Replaces OEM Part #	3490467
Disk Type	Notched Concave
Dimensions	24-5/8" x 6mm
Pilot Hole Size	N/A
# of Bolt Holes	5



FITS: LEMKEN

Heliodor 9	
Replaces OEM Part #	34910027
Disk Type	Notched Concave
Dimensions	20" x 5mm
Pilot Hole Size	N/A
# of Bolt Holes	4

TILLAGE NIAUX 200 DISK BLADES









4

of Bolt Holes

505-200-1010

FITS: SALFORD

Salford I-4100 (back 2 rows) Salford I-4200 (all but front row)
--

Replaces OEM Part #	10010768 & CT512208
Disk Type	8 Wave Coulter
Dimensions	21-3/4" x 5mm
Pilot Hole Size	4"
# of Bolt Holes	5



505-200-1015

FITS: SALFORD

Salford I-2100, I-2200 (all) Salford I-4100 (back 2 rows) Salford I-4200 (all but front row)	
Replaces OEM Part #	CT512213 & 10010769

	10010769
Disk Type	13 Wave Coulter
Dimensions	22-3/4" x 5mm
Pilot Hole Size	4"
# of Bolt Holes	5



517-200-1015 & 1017

FITS: SALFORD & SUNFLOWER

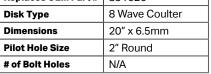
Salford I-4100 (first 2 rows), I-4200 (front row) & I-5100 (all) Sunflower 4410, 4411, 4412, 4510, 4511 & 4530

Replaces OEM Part #	CT512250 & 10010771
Disk Type	Plain Concave
Dimensions	
517-200-1015	22-1/4″ x 5mm
517-200-1017	22-1/4" x 6.5mm
Pilot Hole Size	4"
# of Bolt Holes	5

TILLAGE NIAUX 200 DISK BLADES

517-20	0-1020
FITS: SALFORD	
Optional on Salford I-5100 & 5200	
Replaces OEM Part #	CT503059 & 10010727
Disk Type	Plain Concave
Disk Type Dimensions	Plain Concave 24-3/4" x 6.5mm







505-200-1025	
FITS: SUMMERS	
Summers Super Coulter & Coulter Chisel	
Replaces OEM Part #	8J1021N
Disk Type	8 Wave Notch Coulter
Dimensions	22-1/2" x 6.5mm
Pilot Hole Size	2" Round
# of Bolt Holes	N/A



515-200-1000

FITS: SUMMERS

Summers DK Series Disk

Replaces OEM Part #	8K5026
Disk Type	Plain Concave
Dimensions	26-1/4" x 6.5mm
Pilot Hole Size	2" Round
# of Bolt Holes	N/A



521-200-1000 FITS: SUMMERS

Summers DT Series Disk

Replaces OEM Part #	8K5025N
Disk Type	Notched Concave
Dimensions	25" x 8mm
Pilot Hole Size	2" Round
# of Bolt Holes	N/A



Replaces OEM Part #	Yetter 2571-169
Disk Type	Flat Coulter
Dimensions	18″ x 4.5mm
Pilot Hole Size	3-15/16" Round
# of Bolt Holes	4

Can't find the disk you're looking for? Contact us to chat with a BT T team member. For the most current list of disk options, visit tillagetools.ca.

SPECIALTY PRODUCTS

Unique Farms. Unique Needs.

Our line of specialty products is always expanding. Tell us what you'd like to see!

MAX LIFE™ Threshing Pins



010-BTP-0750

FITS: Pickett Equipment Bean Combine

OVERVIEW: A milled pocket on the threshing pin keeps the $MAX LIFE^{TM}$ embedded carbide deposit close to flush with the profile of the pin, preventing seed damage. The fine grit of the carbide coating handles crops gently but wears much longer than standard threshing pins.

NOTES: Use existing hardware to install pins.

MAX LIFE™ Wear Tips



702-DEG-0012

FITS: Degelman M SERIES Manure Spreader

REPLACES OEM#: 246693

OVERVIEW: Wear tip with *MAX LIFE™* embedded carbide is applied to high wear areas.

We ran the $MAX LIFE^{TM}$ Threshing Pins as a demo for 800 acres, switched out competitors' twice, and were still running the MAX LIFE ones. Using the MAX LIFE pins means better quality thrashing with less time and cost on maintenance.

Tim van der Hoek, Alberta, Canada

MAX LIFE™ Power Hiller Tines



010-PHT-9010 UNIVERSAL

FITS: Struik and Baselier

SIZE: 8-3/4"

OVERVIEW: Bolt-on, universal short length tine is more durable than tile carbide in rocky conditions. $MAX LIFE^{TM}$ embedded carbide is applied to the leading edge for a longer wear life.

NOTES: Install using existing hardware.



010-PHT-9015 UNIVERSAL

FITS: Baselier and AVR SIZE: 11"

OVERVIEW: Bolt-on, universal medium length tine is more durable than tile carbide in rocky conditions. *MAX LIFETM* embedded carbide is applied to the leading edge for a longer wear life.

NOTES: Install using existing hardware.



ADDITIONAL OPTIONS

Power Hiller Tines are available in a variety of lengths to fit Struik, AVR, Baselier, Grimme, Bau-Man and more.

Our line-up is always expanding. Ask your BTT Dealer about current power hiller tine options or contact our team with your suggestions.

Accessories & Reference

- Accessories
- Bolt Size & Fastener Charts
- Expanded Opener Drawings
- Installation Notes
- Product Depth Chart
- Replacement Parts



This spacer is required when installing Titan Openers on anything except Concord.

694-ACC-1000

This assembly is required to convert the standard 3/16" (5mm) O.D. liquid phos hose to 1/4" I.D. liquid phos delivery hoses on the 047-ASY-1005P and 680-ASY-1000P.

880-ASY-1010

300-BSH-1200 300-BSH-1205 This bushing adapts from a 1-1/8" (28mm) O.D. air hose up to a

1-1/4" (32mm) O.D.

air hose.

This bushing adapts from 1-1/8" (28mm) O.D. air hose to 1-1/8" (28mm) O.D. air hose.

880-BSH-1000 This bushing is to

be used with all

VOS tips.

880-BSH-1130

This bushing is

are using 1-1/8"

needed when you

(28mm) O.D. hose.

1-1/2" (38mm) O.D.

air hose.

880-BSH-1150 This bushing adapts from 1-1/4" (32mm) O.D. air hose up to a





The bolt and nut

when changing

result in difficulty

when removing.

the tip. Over torquing will

should be changed

and bolt (600-

BLT-5004) can be ordered separately.

The bolt and nut

when changing the tip to maintain locking ability of the nut.

should be changed

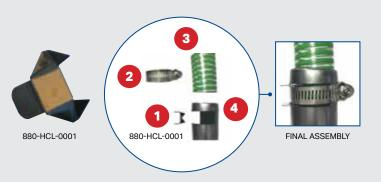
Hoses popping out?

Don't forget the hose clip.

This clip eliminates hose movement, as the sharp corners embed into the granular pipe.

See illustration to right for proper installation.

is used.



ACCESSORIES

C-Shank

For 600 & 620 Series Openers

- Use 1/2" hex head Grade 8 bolt.
- Blue Loctite is also recommended

Torque shank bolts to 120 - 130 ft/lbs.

For 047-ASY-1000, 610 & 612 Series Openers

- **1" shanks** use 1/2" x 2" Grade 8 carriage bolt (961-CRG-2005)
- 1-1/4" shanks use 1/2" x 2-1/4" Grade 8 carriage bolt (961-CRG-2255)
- **50° shanks other than Bourgault or Ezee-On** require a cast wedge adapter (880-WDG-0300 or 880-WDG-0301). See page 106.

When using wedges, different bolt lengths are required

- 1" shanks use 1/2" x 2-1/4" Grade 8 bolt (961-CRG-2255)
- 1-1/4" shanks use 1/2" x 2-1/2" Grade 8 bolt (961-CRG-2505)
- 1/2" stover lock nuts (906-NPT-5005)

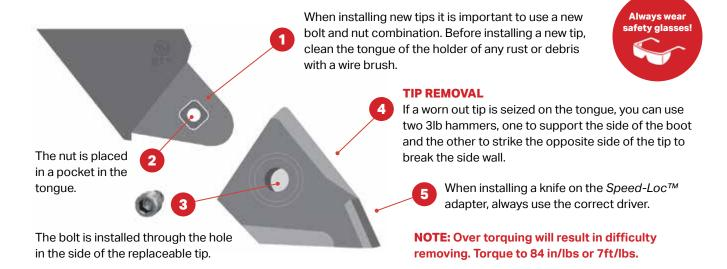
Torque shank bolts to 80 - 100 ft/lbs.

For 047-VRT-1040 & 047-KNH-1000 Openers

- **1" shanks** use 1/2" x 2" Plow bolts c/w lock washer and regular nut
- 7/8" and 3/4" shanks use 1/2" x 1-3/4" Plow bolts c/w lock washer and regular nut

Installing & Changing Tips

One of our most popular innovations is the replaceable tip. The tongue and groove configuration allows customers to change tips as they wear out, instead of the whole opener. You can also change tip sizes if conditions change in your operation. There are several things to keep in mind when changing or installing new tips:



Edge on

For Bourgault 3310 & 3320 Edge On Shank

- Use 3/8" x 2-1/4" Grade 8 Carriage bolts (960-CRG-3755)
- Use 3/8" Stover Lock Nut (906-NPT-3755)
- 680-ASY-4020 openers require a spacer (680-ACC-0003)
- 680-ASY-4026 openers require a spacer (680-ACC-0002)

For Morris Maxim

- Use 3/8" x 2-1/4" Grade 8 carriage bolts (960-CRG-3755)
- Use 3/8" Stover Lock Nut (906-NPT-3755)

For more detailed installation instructions refer to the individual part pages.

Packing Considerations

On-row packing is recommended to achieve good soil to seed contact for even germination. Generally, the packer wheel width should be equal to, or greater than, the width of the tip on the opener. The ideal result is a uniform depth of firm soil over the full seed row.



047 Series Bolt-On Sweeps

Light & Medium-Duty Cultivators

APPLICATION	TOP BOLT	BOTTOM BOLT	SPECIAL NOTES
1" Bourgault shank w/o seed boot	1/2" x 2"	1/2" x 2"	Plow bolts, no lock washer, regular nut
1" Bourgault shank w/ Bourgault round tube seed boot	1/2" x 2"	1/2" x 2"	Plow bolts, no lock washer, regular nut
1" Bourgault shank w/ Bourgault square tube seed boot	1/2" x 2-1/4"	1/2" x 2"	Plow bolts, no lock washer, regular nut
7/8" Bourgault shank w/o seed boot	1/2" x 1-3/4"	1/2" x 1-3/4"	Plow bolts, no lock washer, regular nut
7/8" Bourgault shank w/ Bourgault round tube seed boot	1/2" x 2"	1/2" x 1-3/4"	Plow bolts, no lock washer, regular nut
7/8" Bourgault shank w/ Bourgault square tube seed boot	1/2" x 2-1/4"	1/2" x 1-3/4"	Plow bolts, no lock washer, regular nut
3/4" Bourgault shank w/o seed boot	1/2" x 1-3/4"	1/2" x 1-3/4"	Plow bolts, no lock washer, regular nut
3/4" Bourgault shank w/ Bourgault round tube seed boot	1/2" x 1-3/4"	1/2" x 1-3/4"	Plow bolts, no lock washer, regular nut
3/4" Bourgault shank w/ Bourgault square tube seed boot	1/2" x 2"	1/2" x 1-3/4"	Plow bolts, no lock washer, regular nut
3/4" Degelman shank w/o seed boot	7/16" x 1-3/4"	7/16" x 1-3/4"	Plow bolts, no lock washer, regular nut
7/8" Flexi-Coil shank w/o seed boot	7/16" x 1-3/4"	7/16" x 1-3/4"	Plow bolts, no lock washer, regular nut
1/2" Morris Challenger shank w/o seed boot	3/8" x 1-1/2"	3/8" x 1-1/2"	Plow bolts, no lock washer, regular nut
5/8" Morris Challenger shank w/o seed boot	3/8" x 1-1/2"	3/8" x 1-1/2"	Plow bolts, no lock washer, regular nut
5/8" John Deere shank w/o seed boot	7/16" x 1-1/2"	7/16" x 1-1/2"	Plow bolts, no lock washer, regular nut
9/16" CIL shank w/o seed boot	3/8" x 1-1/2"	3/8" x 1-1/2"	Plow bolts, no lock washer, regular nut
1/2" Case IH shank w/o seed boot	7/16" x 1-1/2"	7/16" x 1-1/2"	Plow bolts, no lock washer, regular nut

043 & 050 Series Bolt-On Sweeps

Heavy-Duty Chisel Plows

APPLICATION	TOP BOLT	BOTTOM BOLT	SPECIAL NOTES
1" Bourgault shank w/o seed boot	1/2" x 2"	1/2" x 2"	Plow bolts, no lock washer, regular nut
1" Bourgault shank w/ Bourgault splitter seed boot #6505-42	1/2" x 2-1/4"	1/2" x 2"	Plow bolts, no lock washer, regular nut
1-1/4" Bourgault shank w/o seed boot	1/2" x 2-1/4"	1/2" x 2-1/4"	Plow bolts, no lock washer, regular nut
1-1/4" Bourgault shank w/ Bourgault splitter seed boot #6505-42	1/2" x 2-1/2"	1/2" x 2-1/4"	Plow bolts, no lock washer, regular nut
1" John Deere shank w/o seed boot	1/2" x 1-3/4"	1/2" x 2"	Plow bolts, no lock washer, regular nut
3/4" Degelman shank (50°) w/o seed boot	1/2" x 1-3/4"	1/2" x 1-3/4"	Plow bolts, no lock washer, regular nut
1-1/4" Flexi-Coil shank w/o seed boot	1/2" x 2-1/4"	1/2" x 2-1/4"	Plow bolts, no lock washer, regular nut
1" Morris shank (43°) w/o seed boot	1/2" x 2"	1/2" x 2"	Plow bolts, no lock washer, regular nut
7/8" Shulte shank w/o seed boot	1/2" x 2"	1/2" x 2"	Plow bolts, no lock washer, regular nut
1-1/4" CIL shank w/o seed boot	1/2" x 2-1/4"	1/2" x 2-1/4"	Plow bolts, no lock washer, regular nut
1-1/4" IH shank w/o seed boot	1/2" x 2-1/4"	1/2" x 2-1/4"	Plow bolts, no lock washer, regular nut
3/4" Case IH Vibra shank w/o seed boot	1/2" x 1-3/4"	1/2" x 1-3/4"	Plow bolts, no lock washer, regular nut

NOTES: 1) All Bourgault sweeps come with 1/2" holes. Shanks with 3/8" and 7/16" holes require special oversize (O/S) head plow bolts. **2)** When bolting a seed boot, it's usually the bottom bolt which bolts the seed boot to the shank; the top bolt should remain the same length as listed above. If the seed boot cross section where the bolt goes through is 1/8" thick or less, use the same bolt length as above without the lock washer. If the seed boot cross section where the bolt goes through is greater than 1/8", increase bolt length by adding the measured cross section of the seed boot at the point the bolt goes through to the above lengths.

-		•	
APPLICATION	TOP BOLT	BOTTOM BOLT	SPECIAL NOTES
1" Bourgault shank w/o seed boot	1/2" x 2-1/4" no lock washer	1/2" x 2-1/4" no lock washer	Hex head bolts
1" Bourgault shank w/ round tube Bourgault seed boot	1/2" x 2-1/4" no lock washer	1/2" x 2" no lock washer	Hex head bolts, Grade 8 required
1" Bourgault shank w/ square tube Bourgault seed boot	1/2" x 2" no lock washer	1/2" x 2-1/2" no lock washer	Hex head bolts, Grade 8 required
7/8" Bourgault shank w/o seed boot	1/2" x 2" no lock washer	1/2" x 2" no lock washer	Hex head bolts
7/8" Bourgault shank w/ round tube Bourgault seed boot	1/2" x 2-1/4" no lock washer	1/2" x 2" no lock washer	Hex head bolts, Grade 8 required
7/8" Bourgault shank w/ square tube Bourgault seed boot	1/2" x 2-1/4" no lock washer	1/2" x 2" no lock washer	Hex head bolts, Grade 8 required
3/4" Bourgault shank w/o seed boot	1/2" x 2" no lock washer	1/2" x 2" no lock washer	Hex head bolts
3/4" Bourgault shank w/ round tube Bourgault seed boot	1/2" x 2" c/w with lock washer	1/2" x 1-3/4" no lock washer	Hex head bolts
3/4" Bourgault shank w/ square tube Bourgault seed boot	1/2" x 2-1/4" w/ lock washer	1/2" x 1-3/4" no lock washer	Hex head bolts
3/4" Ezee-On shank w/o seed boot	7/16" x 1-3/4"	7/16" x 1-3/4"	Hex head bolts ³
7/8" Ezee-On shank w/o seed boot	7/16" x 2"	7/16" x 2"	Hex head bolts ³

NOTES: 1) Above bolt lengths are determined using prevailing torque side lock nuts – Grade C. This special locknut is necessary to keep the adapter tight. It is very important to use it, especially in stony or hard ground conditions. **2)** Grade 8 bolts are required with the Bourgault 7/8" and 1" shanks where seed boots are involved. If not used, bolt loosening may occur. **3)** Shanks with 7/16" holes require the special oversize (O/S) head hex bolt.

200-QCA-4710 Speed-Loc™ Quick Change Adapter

APPLICATION	TOP BOLT	BOTTOM BOLT	SPECIAL NOTES
3/4" and 7/8" Flexi-Coil shank w/o seed boot	7/16" x 2-1/4" no lock washer	7/16" x 2-1/4" no lock washer	Plow bolt ²
7/8" Flexi-Coil shank w/ 5649 seed boot	7/16" x 2-1/2" no lock washer	7/16" x 3-7/8" no lock washer	Plow bolt ²
1/2" Morris Challenger shank w/o seed boot	3/8" x 1-3/4" no lock washer	3/8" x 1-3/4" no lock washer	Plow bolt ²
5/8" Morris Challenger shank w/o seed boot	3/8" x 2" no lock washer	3/8" x 2" no lock washer	Plow bolt ²
7/8" Morris shank w/o seed boot	7/16" x 2-1/4" no lock washer	7/16" x 2-1/4" no lock washer	Plow bolt ²
9/16" CIL shank w/o seed boot	3/8" x 2" no lock washer	3/8" x 2" no lock washer	Plow bolt ²
5/8" John Deere shank w/o seed boot	7/16" x 2" no lock washer	7/16" x 2" no lock washer	Plow bolt ²
3/4" Degelman shank	7/16" x 2-1/4" no lock washer	7/16" x 2-1/4" no lock washer	Plow bolt ²
9/16" Wil-rich shank w/o seed boot	1/2" x 2" no lock washer	1/2" x 2" no lock washer	Plow bolt

200-QCA-5010 Speed-Loc™ Quick Change Adapter

APPLICATION	TOP BOLT	BOTTOM BOLT	SPECIAL NOTES
1" shank w/o seed boot or wedge	1/2" x 2-1/2" w/ lock washer	1/2" x 2-1/2" w/ lock washer	Plow bolt
1-1/4" shank w/o seed boot or wedge	1/2" x 2-3/4" w/ lock washer	1/2" x 2-3/4" w/ lock washer	Plow bolt

NOTES: 1) Above bolt lengths are determined using prevailing torque side lock nuts – Grade C. This special locknut is necessary to keep the adapter tight. **2)** Shanks with 3/8" and 7/16" holes require special oversize (O/S) head plow bolts. **3)** When bolting a seed boot, usually it is the bottom bolt which bolts the seed boot to the shank; the top bolt should remain the same length as listed above. If the seed boot cross section at the point the bolt goes through is 1/8" thick or less, use the same bolt length as above without the lock washer. If the seed boot cross section at the point the bolt goes through is greater than 1/8", increase bolt length by adding the measured cross section of the seed boot at the point the bolt goes through to the above lengths.

111

410-QCA-5000 Speed-Loc™ Quick Change Adapter

APPLICATION	TOP HOLE	BOTTOM HOLE	SPECIAL NOTES
1" Bourgault shank w/o seed boot	1/2" x 2-1/2"	1/2" x 2-1/2″	Hex head
1" Bourgault shank w/ Bourgault splitter seed boot 6505-42	1/2" x 2-1/2"	1/2" x 2-3/4"	Hex head
1-1/4" Bourgault shank w/o seed boot	1/2" x 2-3/4"	1/2" x 2-3/4"	Hex head
1-1/4" Bourgault shank w/ Bourgault splitter seed boot 6505-42	1/2" x 2-3/4"	1/2" x 3"	Hex head

410-QCA-5010 Speed-Loc™ Quick Change Adapter

APPLICATION	TOP HOLE	BOTTOM HOLE	SPECIAL NOTES
1" shank w/o seed boot or wedge	1/2" x 2-1/2"	1/2" x 2-1/2″	Hex head
1-1/4" shank w/o seed boot or wedge	1/2" x 2-3/4"	1/2" x 2-3/4"	Hex head

NOTES: 1) Above bolt lengths are determined using prevailing torque side lock nuts – grade C. This special locknut is necessary to keep the adapter tight. **2)** When bolting a seed boot, usually it is the bottom bolt which bolts the seed boot to the shank; the top bolt should remain the same length as listed above. If the seed boot cross section at the point the bolt goes through is 1/8" thick or less, use the same bolt length as above without the lock washer. If the seed boot cross section at the point the bolt goes through is greater than 1/8", increase bolt length by adding the measured cross section of the seed boot at the point the bolt goes through to the above lengths. **3)** When bolting an adapter using a wedge, a wedge will only be used when using the 410-QCA-5010 adapter on 43° and 47° chisel plows. Measure the cross section of the wedge at both bolt holes and add this amount to the above numbers. Remember that the measured cross section will be different at each hole in the wedge.

600 & 602 Series Replacement Tip Fertilizer Knives

APPLICATION	TOP HOLE	BOTTOM HOLE	SPECIAL NOTES	
FOR 47° & 50° APPLICATIONS NO WEDGE IS REQUIRED				
1-1/4" Bourgault shank	1/2" x 2-3/4"	1/2" x 2-3/4"	Hex head bolt, regular nut & lock	
1" Bourgault shank	1/2" x 2-1/2"	1/2" x 2-1/2"	Hex head bolt, regular nut & lock	
7/8" Bourgault shank	1/2" x 2-1/2"	1/2" x 2-1/2"	Hex head bolt, regular nut & lock	
3/4" Bourgault shank	1/2" x 2-1/4"	1/2" x 2-1/4"	Hex head bolt, regular nut & lock	
1-1/4" Flexi-Coil shank	1/2" x 2-3/4"	1/2" x 2-3/4"	Hex head bolt, regular nut & lock	
1-1/4" Morris shank	1/2" x 2-3/4"	1/2" x 2-3/4"	Hex head bolt, regular nut & lock ¹	
1" John Deere shank	1/2" x 2-1/2"	1/2" x 2-1/2"	Hex head bolt, regular nut & lock	
1-1/4" John Deere shank	1/2" x 2-3/4"	1/2" x 2-3/4"	Hex head bolt, regular nut & lock	
7/8" Shulte shank	1/2" x 2-1/2"	1/2" x 2-1/2"	Hex head bolt, regular nut & lock	
3/4" Degelman shank	1/2" x 2-1/4"	1/2" x 2-1/4"	Hex head bolt, regular nut & lock	
FOR 43° APPLICATIONS WEDGE 400-WDG	-0700 IS REQUIRED			
1" Morris shank for NH3 knives	1/2" x 3" no lock washer	1/2" x 2-3/4" no lock washer	Hex head, regular nut	
1" Morris shank for granular knives	1/2" x 3" no lock washer	1/2" x 2-3/4" no lock washer	Hex head, regular nut	
1-1/4" CIL shank, 2-1/2" hole center-to-center	1/2" x 3-1/4" c/w no lock washer	1/2" x 2-3/4" no lock washer	Hex head, regular nut	
1-1/4" IH shank	1/2" x 3-1/4"	1/2" x 3"	Hex head bolt, regular nut & lock ²	
3/4" Case IH Vibra chisel shank	1/2" x 2-3/4"	1/2" x 2-1/2"	Hex head bolt, regular nut & lock	

NOTES: 1) Some material may have to be ground off the bottom of the 1-1/4" Morris shank (front face) to get the knife holder to seat down tight against the shank. **2)** The 1-1/4" IH shank will fit the NH3 knives, but not the granular knife. **3)** All knives come with holes to accommodate 1/2" bolts. If cultivator shanks have 7/16" holes, substitute 7/16" bolts for 1/2" and use a flat washer on the bolt head.

Bolt & Nut Part Numbers

		-
DESCRIPTION	SIZE	PART #
Carriage Bolt – Grade 8	3/8" x 1-1/2"	960-CRG-1505
Carriage Bolt – Grade 8	3/8" x 1-3/4"	960-CRG-1755
Carriage Bolt – Grade 8	3/8" x 2-1/4"	960-CRG-3755
Carriage Bolt – Grade 8	1/2" x 2"	961-CRG-2005
Carriage Bolt – Grade 8	1/2" x 2-1/4"	961-CRG-2255
Carriage Bolt – Grade 8	1/2" x 2-1/2"	961-CRG-2505
Hex Head Bolt	1/4" x 3/4"	942-HRG-0754
Hex Head Bolt	1/4" x 2"	942-HRG-2004
Hex Head Bolt	1/2" x 1-3/4"	946-HRG-1754
Hex Head Bolt	1/2" x 2-3/4"	946-HRG-2754
Hex Head Bolt	1/2" x 3"	946-HRG-3004
Hex Head Bolt	1/2" x 3-1/4"	946-HRG-3254
Hex Head Bolt	1/2" x 3-1/2"	946-HRG-3504
Hex Head Bolt – Grade 8	1/2" x 2"	946-HRG-2005
Hex Head Bolt – Grade 8	1/2" x 2-1/4"	946-HRG-2255
Hex Head Bolt – Grade 8	1/2" x 2-1/2"	946-HRG-2505
Hex Head Bolt – Grade 8	5/8" x 2-1/2"	948-HRG-2505
Hex Head Bolt – O/S Hd Shld Blt	7/16" x 1-3/4"	933-HOS-1754
Hex Head Bolt – O/S Hd Shld Blt	7/16" x 2"	933-HOS-2004
Lock Nut – Stover	1/4"	906-NPT-2505
Lock Nut – Stover	3/8"	906-NPT-3755
Lock Nut – Stover	7/16"	906-NPT-4375
Lock Nut – Stover	1/2"	906-NPT-5005
Lock Nut – Stover	5/8"	906-NPT-6255
Lock Nut – Nylon Insert	1/4"	908-NNI-2504
Lock Washer	1/2"	902-LWS-5000
Nut – Grade 5	3/8"	904-NRG-3754
Nut – Grade 5	7/16"	904-NRG-4374
Nut – Grade 5	1/2"	904-NRG-5004
Plow Bolt	1/2" x 1-3/4"	926-PRG-1754
Plow Bolt	1/2" x 2"	926-PRG-2004
Plow Bolt	1/2" x 2-1/4"	926-PRG-2254
Plow Bolt	1/2" x 2-1/2"	926-PRG-2504
Plow Bolt	1/2" x 2-3/4"	926-PRG-2754
Plow Bolt	1/2" x 3"	926-PRG-3004
Plow Bolt	1/2" x 3-1/2"	926-PRG-3504
Plow Bolt – O/S Hd Low Shld	3/8" x 1-1/2"	922-POL-1504
Plow Bolt – O/S Hd Low Shld	3/8" x 1-3/4"	922-POL-1754
Plow Bolt – O/S Hd Low Shld	3/8" x 2"	922-POL-2004
Plow Bolt – O/S Hd	3/8" x 2-1/4"	922-POR-2254

DESCRIPTION	SIZE	PART #
Plow Bolt – O/S Hd Low Shld	7/16" x 1-3/4"	924-POL-1754
Plow Bolt – O/S Hd	7/16" x 2"	924-POR-2004
Plow Bolt – O/S Hd	7/16" x 2-1/4"	924-POR-2254
Plow Bolt – O/S Hd	7/16" x 2-1/2"	924-POR-2504
Plow Bolt – O/S Hd	7/16" x 2-3/4"	924-POR-2754
Plow Bolt – O/S Hd	7/16" x 3"	924-POR-3004
Plow Bolt – O/S Hd	7/16" x 3-7/8"	924-POR-3874
Screw – Pan Head	3/8"	911-SCR-1038
Screw – Self Drill	1/2"	911-SCR-1051

LEGEND:

O/S Hd = Oversized Head; Low Shld = Low Shoulder; Shld Blt = Shoulder Bolt

Common Torque Values USS/SAE Grade 8

BOLT DIAMETER	TORQUE DRY FT. LBS.	LUBRICATED FT. LBS.
1/4"	12	9
5/16"	24	18
3/8"	45	35
7/16"	70	50
1/2"	110	80
9/16"	150	110
5/8"	210	160
3/4"	380	280
7/8"	600	450
1"	910	680

This chart lists some of the more common bolt sizes and their calculated torque values. To ensure proper installation and the integrity of the bolts, it is recommended that you follow these values. **All highlighted values are common bolt sizes used for our products.**

Common Torque Values Metric

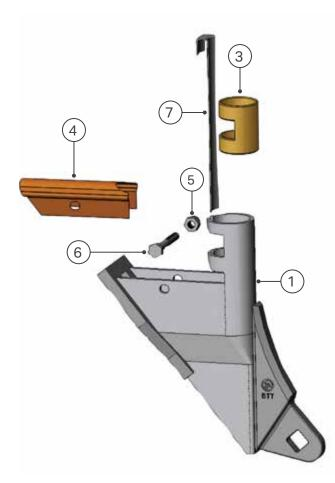
BOLT DIAMETED	CLASS 10.9		CLASS 12.9	
BOLI DIAMETER	TORQUE DRY FT. LBS.	LUBRICATED FT. LBS.	TORQUE DRY FT. LBS.	LUBRICATED FT. LBS.
M4	3.2	2.4	3.8	2.8
M5	6.5	4.9	7.6	5.7
M6	11.1	8.3	13	9.7
M7	18.5	13.9	21.7	16.3
M8	26.9	20.2	31.4	23.6
M10	53.2	39.9	62.2	46.7
M12	92.8	69.6	108.5	81.4
M14	148.4	111.3	173.4	130
M16	230	173	269	202
M18	318	239	372	279

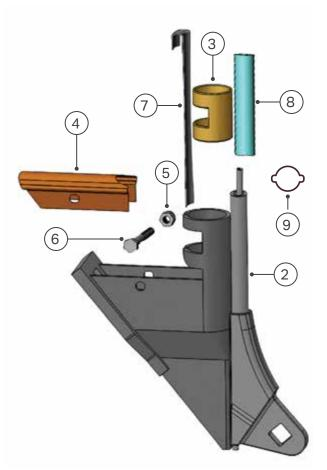
047-ASY-1000

Single Shoot Seed Opener (Page 19)

047-ASY-1005P

Single Shoot Seed Opener (Page 19)





			P
		047-ASY-1000	047-ASY-1005P
	PART	047-	047.
1	047-HLD-1000		
2	047-HLD-1005P		
3	880-BSH-1130		
4	047-CAP-1001		
5	908-NNI-2504		
6	942-HRG-2004		
7	047-ACC-1000*		
8	680-HOS-1000**		
9	880-HCL-0004		

200-TIP-0511200-TIP-1011200-TIP-0800200-TIP-2011200-TIP-0801200-TIP-3000200-TIP-0802200-TIP-3001200-TIP-0803200-TIP-3011200-TIP-0811200-TIP-4011

Tips sold separately. See pages 12-13.

NOTES: Curved 50° shanks require either 880-WDG-0300 or 880-WDG-0301. **Sold separately.** See page 106.


*Use focus strip 047-ACC-1000 for more concentrated seed placement.

**680-HOS-1000 is a 6" x 1/2" I.D. NH3 hose.

880-ASY-1010 REQUIRED

This assembly is required to convert the standard 3/16" O.D. liquid phos tube to 1/4" I.D. liquid phos delivery hoses. **Sold separately**.





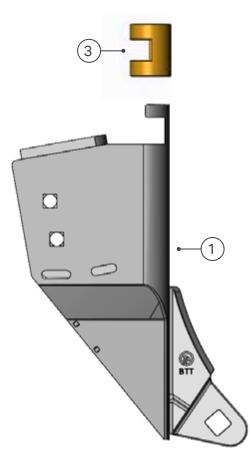
REFERENCE EXPANDED ASSEMBLIES

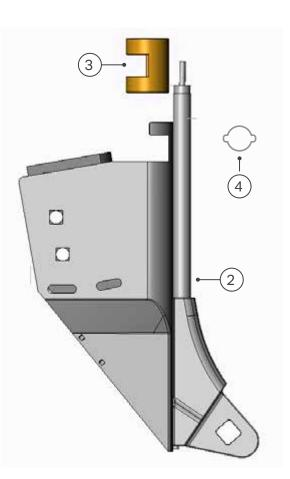


Single Shoot Seed Opener (Page 27 & 42)

680-ASY-1000P

Single Shoot Seed Opener (Page 27 & 42)





880-ASY-1010 REQUIRED

This assembly is required to convert the standard 3/16" O.D. liquid phos tube to 1/4" I.D. liquid phos delivery hoses. Sold separately.



	PART	680-ASY-1000	680-ASY-1000P
1	680-HLD-1000		
2	680-HLD-1000P		
3	880-BSH-1130		
4	880-HCL-0004		

TIP OPTIONS:
200-TIP-0511

P

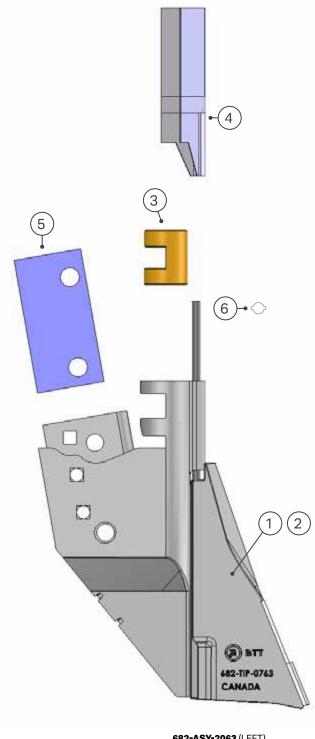
200-TIP-0511	200-TIP-1011
200-TIP-0800	200-TIP-2011
200-TIP-0801	200-TIP-3000
200-TIP-0802	200-TIP-3001
200-TIP-0803	200-TIP-3011
200-TIP-0811	200-TIP-4011

Tips sold separately. See pages 12-13.

NOTES: *680-HOS-1000 is a 6" x 1/2" I.D. NH3 hose.

REFERENCE EXPANDED ASSEMBLIES

Side Band Seed Openers (Page 30 & 46)

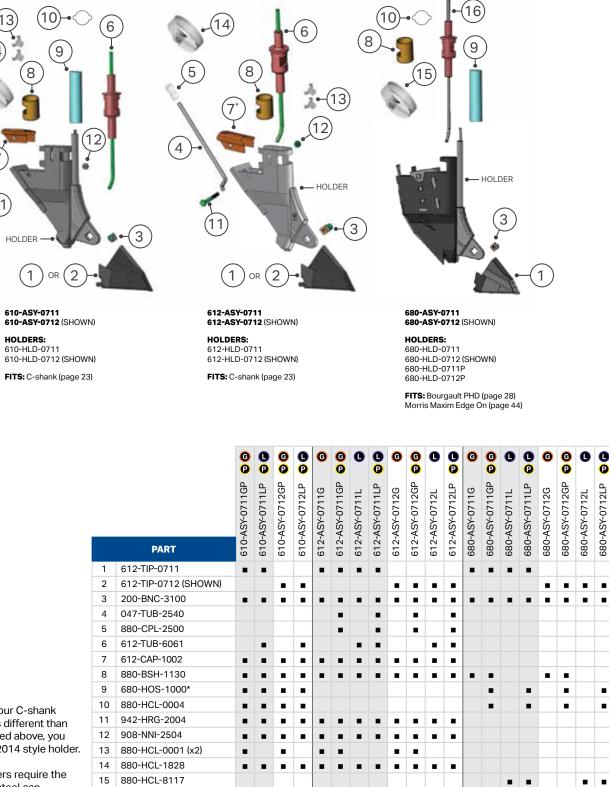


		G	G
		682-ASY-2063	582-ASY-2064
	PART	682-	682-
1	682-KNF-2063		
2	682-KNF-2064		
3	880-BSH-1130	-	
4	682-DEF-1000		•
5	680-ACC-0001*		
6	695-HCL-1220	-	

NOTES: Accessory 680-ACC-0001 is needed when used for Edge On Concord. See page 106. 682-ASY-2063 (LEFT) 682-ASY-2064P (RIGHT SHOWN)

612-TIP-0711 & 0712 Assemblies

Side Band Seed Openers (Assemblies on these pages include the tip)



NOTES: If your C-shank holder looks different than those pictured above, you have a pre-2014 style holder.

These holders require the galvanized steel cap 612-CAP-1001.

682-TUB-6061

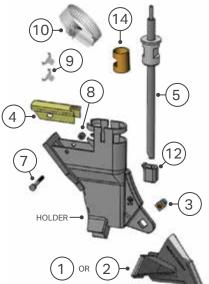
16

117

 REFERENCE EXPANDED ASSEMBLIES

614-TIP-2711 & 2712 Assemblies

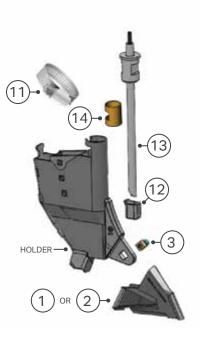
Side Band Seed Openers (Assemblies on these pages include the tip)



610-ASY-2711 (LEFT) 610-ASY-2712 (RIGHT SHOWN)

HOLDERS: 610-HLD-2711 610-HLD-2712 (SHOWN)

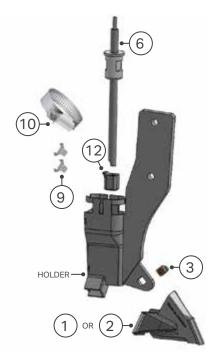
FITS: C-shank (page 22)



680-ASY-2711 (LEFT) 680-ASY-2712 (RIGHT SHOWN)

HOLDERS: 680-HLD-2711 680-HLD-2712 (SHOWN)

FITS: Edge On, Bourgault PHD (page 29) Morris Maxim (page 45)



683-ASY-2711 (LEFT) 683-ASY-2712 (RIGHT SHOWN)

HOLDERS: 683-HLD-2711 683-HLD-2712 (SHOWN)

FITS: Morris Contour I (page 45)

		G	0	G	0	G	G P	0	0	G	G P	0	0	G	G P	0	0	G	G P	0	0
											-										
		'11G	11L	'12G	712L	11G	'11G	'11L	11LF	'12G	12G	12L	12LF	11G	'11G	11L	11LF	'12G	12G	12L	12LP
		SY-27	SY-27	SY-27	SY-2	SY-27	SY-27	SY-27	SY-27	SY-27	SY-27	SY-27	SY-27	SY-27	SY-27	SY-27	SY-27	SY-27	SY-27	SY-27	SY-27
	PART	610-ASY-2711G	610-ASY-2711L	610-ASY-2712G	610-ASY-2712L	680-ASY-2711G	680-ASY-2711GP	680-ASY-2711L	680-ASY-2711LP	680-ASY-2712G	680-ASY-2712GP	680-ASY-271	680-ASY-2712LP	683-ASY-2711G	683-ASY-2711GP	683-ASY-2711L	683-ASY-2711LP	683-ASY-2712G	683-ASY-2712GP	683-ASY-2712L	683-ASY-271
1	614-TIP-2711					-		-									•				
2	614-TIP-2712 (SHOWN)																				-
3	200-BNC-3100		•	-		•	•	•	•	-				•	•	•		-			•
4	610-CAP-1080																				
5	880-TUB-2701																				
6	880-TUB-2711																				•
7	942-HRG-2004																				
8	908-NNI-2504																				
9	880-HCL-0001 (x2)			•										•	•			•			
10	880-HCL-1828													•							
11	880-HCL-8117																				
12	614-ACC-1000		•		-				•							•					
13	680-TUB-2701							-	-			-	-								
14	880-BSH-1130			-																	

NOTES: Two 880-HCL-0001 are included with the granular openers only. They are intended to provide additional security to installed hoses.

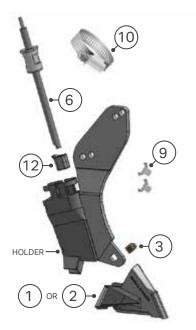
See page 107 for proper hose clip installation.

When ordering liquid phos openers call the factory for tube sizes.

All product and company names are trademarks™ or registered® trademarks of their respective holders. Use of them does not imply any affiliation with or endorsement by them.

		G	0	G	0	G	G P	0	0	0	C P	0	0	0	C C	0	0	G	C C	0	00
		-ASY-2711G	610-ASY-2711L	0-ASY-2712G	610-ASY-2712L	680-ASY-2711G	680-ASY-2711GP	580-ASY-2711L	580-ASY-2711LP	580-ASY-2712G	580-ASY-2712GP	580-ASY-2712L	680-ASY-2712LP	683-ASY-2711G	683-ASY-2711GP	683-ASY-2711L	683-ASY-2711LP	683-ASY-2712G	683-ASY-2712GP	683-ASY-2712L	683-ASY-2712LP
	PART	610-	610	610	610	680	680	680	680	680	680	680	680	683	683	683	683	683	683	683	683
1	614-TIP-2711							•	•												
2	614-TIP-2712 (SHOWN)			•														•			-
3	200-BNC-3100			•				•	•	-											-
4	610-CAP-1080			•																	
5	880-TUB-2701																				
6	880-TUB-2711																				
7	942-HRG-2004			•	•																
8	908-NNI-2504		•	•	•																
9	880-HCL-0001 (x2)			•														•			
10	880-HCL-1828			•	•													•			
11	880-HCL-8117							•	•			•	•								
12	614-ACC-1000		•		•			•	•			•	•			•	•			•	•

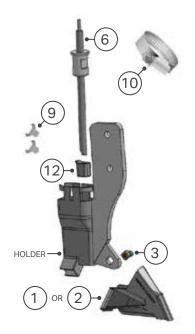
119



684-ASY-2711 (LEFT) 684-ASY-2712 (RIGHT SHOWN)

HOLDERS: 684-HLD-2711 684-HLD-2712 (SHOWN)

FITS: Case IH 800/900, NH P2070, Flexi-Coil PD5700 & 7200 (page 34)



694-ASY-2711 (LEFT) 694-ASY-2712 (RIGHT SHOWN)

HOLDERS: 694-HLD-2711 694-HLD-2712 (SHOWN)

FITS: Case IH ATX 700, NH P2060, Flexi-Coil 5500 & Concord (page 34)



NOTES: Two 880-HCL-0001 are included with the granular openers only and are intended to provide additional security to installed hoses. See page 107 for proper hose clip installation.

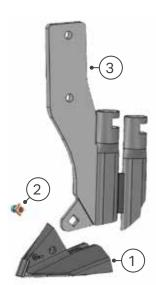
When ordering liquid phos openers call the factory for tube sizes.

When installing openers on Case IH 800 & 900, New Holland P2070 & 2075, and Flexi-Coil PD5070 you have two options as shown in the diagram above.

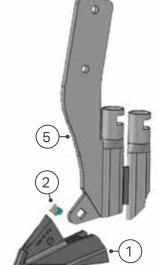
		G	C P	0	0	G	G P	0	0 P	G	C P	C	0	G	G P	0	00
		684-ASY-2711G	684-ASY-2711GP	684-ASY-2711L	684-ASY-2711LP	684-ASY-2712G	684-ASY-2712GP	684-ASY-2712L	684-ASY-2712LP	694-ASY-2711G	694-ASY-2711GP	694-ASY-2711L	694-ASY-2711LP	694-ASY-2712G	694-ASY-2712GP	694-ASY-2712L	694-ASY-2712LP
	PART	684 [.]	684 [.]	684	684 [.]	694	694	694	694	694	694	694	694				
1	614-TIP-2711		-	-	•					-	-	-	•				
2	614-TIP-2712 (SHOWN)					-	-	-	-					-	-	-	-
3	200-BNC-3100		-		•	-	-	-	-	-	-	-	•	-	-	-	-
6	880-TUB-2711				•			-	•			•	•			-	-
9	880-HCL-0001 (x2)		-				•				-						
10	880-HCL-1828			-					-					-	-	-	
12	614-ACC-1000			•	•				•				•			•	

610-TIP-4041 Assemblies

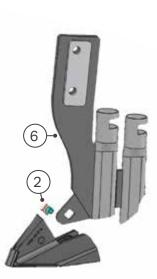
Paired Row Seed Openers (Assemblies on these pages include the tip)



683-ASY-4020 FITS: Morris Contour I (page 47)



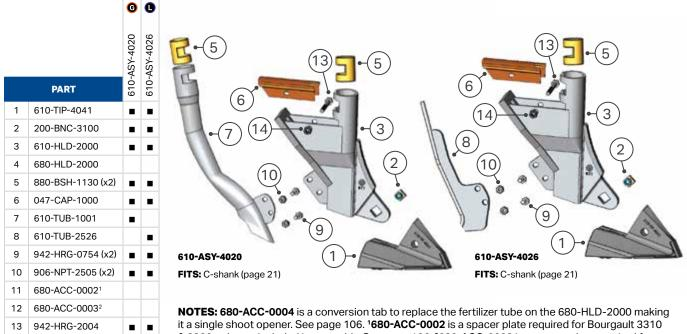
693-ASY-4020 FITS: Morris Contour II & Morris Quantum (page 47)



694-ASY-4020 FITS: Case IH ATX 700, NH P2060, Flexi-Coil 5500 & Concord (page 33)

		•	•	9
		683-ASY-4020G	693-ASY-4020G	694-ASY-4020G
	PART	683-	693-	694-
1	610-TIP-4041	-		-
2	200-BNC-3100	-	-	-
3	683-HLD-2000	-		
5	693-HLD-2000		-	
6	694-HLD-2000			-

000



It a single shoot opener. See page 106. '680-ACC-0002 is a spacer plate required for Bourgault 3310
 & 3320 only, not included in assembly. See page 106. '680-ACC-0003 is a spacer plate required for Bourgault 3310 & 3320 only, not included in assembly. See page 106.

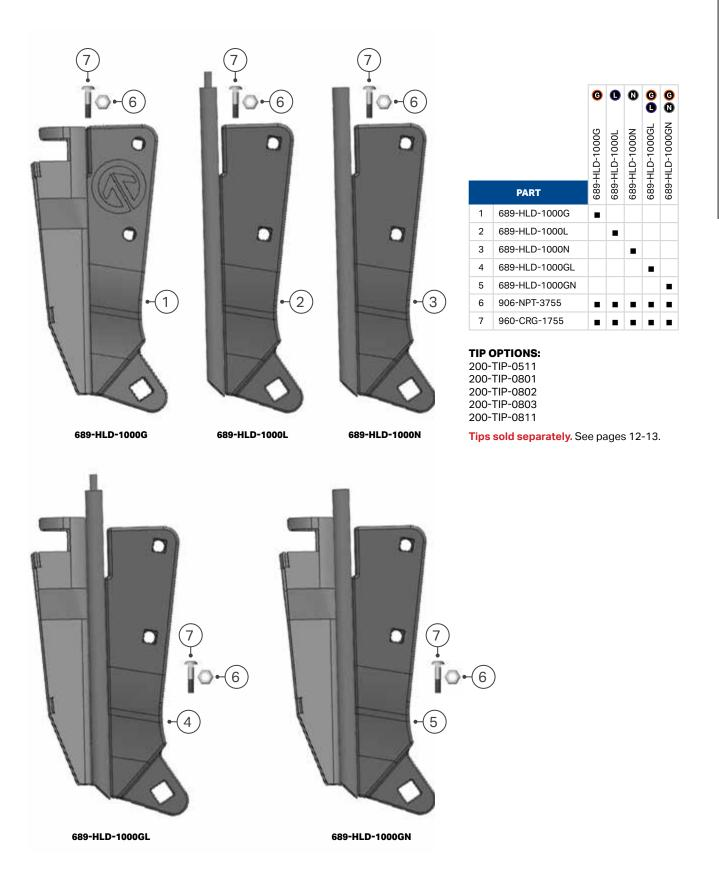
All product and company names are trademarksTM or registered[®] trademarks of their respective holders. Use of them does not imply any affiliation with or endorsement by them.

14

908-NNI-2504

Seed Master

Fertilizer Knives (Page 49)



121

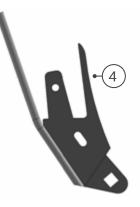
REFERENCE EXPANDED ASSEMBLIES

John Deere 1870 Conserva Pak

Fertilizer Knives (Page 40)



650-HLD-1000G







650-HLD-1001

650-HLD-1000N

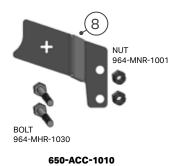


650-HLD-1000GL



650-HLD-1000GN

.7
NUT 964-MNR-1001
BOLT 964-MHR-1030
650-ACC-1000



				-	Õ	Õ	•	
		650-HLD-1000G	650-HLD-1000L	650-HLD-1000N	650-HLD-1000GL	650-HLD-1000GN	650-HLD-1001	
	PART	650	650	650	650	650	650	
1	650-HLD-1000G							
2	650-HLD-1000GL							
3	650-HLD-1000GN							
4	650-HLD-1001							
5	650-HLD-1000L							
6	650-HLD-1000N							
7	650-ACC-10001	-						
8	650-ACC-1010 ²							

TIP OPTIONS: 20

200-TIP-0800 200-TIP-0802 200-TIP-0811

Tips sold separately. See pages 12-13.


NOTES: 1650-ACC-1000 bracket is required on single fertilizer knives. 2650-ACC-1010 bracket is required for 650-HLD-1000GN and 650-HLD-1000GL. Required on units prior to 2017. They are not included in the assembly and must be ordered separately.

The metric bolts needed for installation of these bracket are included. Correct bracket installation is shown on page 40.



John Deere 1870 Conserva Pak

Seed Openers (Page 41). Assemblies on this page include the tip.



10

200-BNC-3100

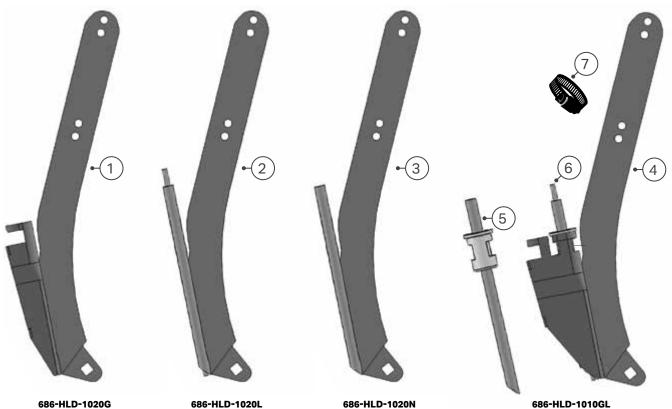
.

All product and company names are trademarks[™] or registered[®] trademarks of their respective holders. Use of them does not imply any affiliation with or endorsement by them. John Deere and 1870 Conserva Pak are the registered trademarks of Deere & Company.

REFERENCE EXPANDED ASSEMBLIES

Väderstad Seed Hawk

Fertilizer Knives (Page 50)



686-HLD-1020G

686-HLD-1020N

686-HLD-1010GL 686-HLD-1010GN

	PART	686-HLD-1020G	686-HLD-1020L	686-HLD-1020N	686-HLD-1010GL	686-HLD-1010GN 🔁 🧿
	PART	686	.98	ġ	ف	ò
		-	9	39	68	68
1 6	86-HLD-1020G					
2 6	86-HLD-1020L					
36	86-HLD-1020N					
4 6	86-HLD-1010					
58	80-TUB-8375					
6 8	80-TUB-8375L					
7 8	80-HCL-1828					

TIP OPTIONS:

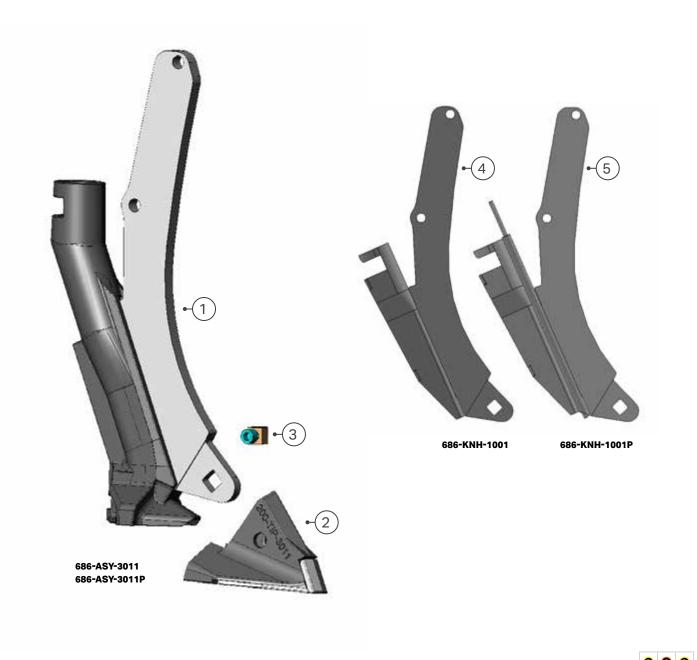
200-TIP-0511 200-TIP-0801 200-TIP-0802 200-TIP-0803 200-TIP-0811

Tips sold separately. See pages 12-13.

*All product and company names are trademarks™ or registered® trademarks of their respective holders. Use of them does and/or product designations are the property and registered trademarks of Väderstad Seedhawk.

Väderstad Seed Hawk

Seed Openers (Page 52)



TIP OPTIONS:

200-TIP-0511 200-TIP-0800 200-TIP-0801 200-TIP-0802 200-TIP-0803 200-TIP-0811

Tips sold separately. See pages 12-13.

NOTES: These openers are available with liquid phos options, please call the factory for more details.

		e	G	0
		686-ASY-3011	686-KNH-1001	686-KNH-1001P
	PART	686-	686-	686-
1	686-HLD-3000			
2	200-TIP-3011			
3	200-BNC-3100			
4	686-KNH-1001			
5	686-KNH-1001P			

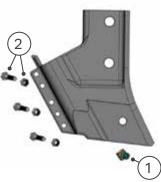
Titan Opener System

Page 54-55

1 CHOOSE YOUR HOLDER



620-HLD-5000 FITS: 47° and 50 ° C-shank



688-HLD-5000

FITS: Horsch 84° Shank

NOTES: On older drills, customer needs to verify mounting bolt holes.

1/2" bolt hole requires 694-HLD-5000 (does not require 694-ACC-1000)

5/8" bolt hole requires 688-HLD-5000



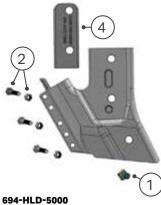
2 CHOOSE YOUR SEEDSHOE



620-SSH-4000 4" Paired Row



620-SSH-6000 6" Paired Row




FITS: Case IH AXT 700, NH P2060, Flexi-Coil 5500 & Concord Edge On (84° shanks only)

NOTES: 694-HLD-5000 requires 694-ACC-1000 (included). Not required when installing on the Concord.

		620-HLD-5000	688-HLD-5000	694-HLD-5000
	PART	620	688	694
1	200-BNC-3100		-	-
2	620-BNC-3100		-	-
3	628-BSH-1000			
4	694-ACC-1000			-

All product and company names are trademarks™ or registered[®] trademarks of their respective holders. Use of them does not imply any affiliation with or endorsement by them.

127

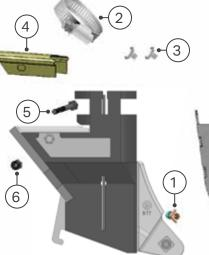


*For pressurized NH3 Systems (including MaxQuip) you will be given the standard NH3 tube and then must consult with your pressurized system dealer for tubing inserts.

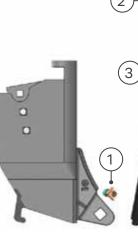
VOS (Versatile Opener System)

Page 56-57

CHOOSE YOUR HOLDER



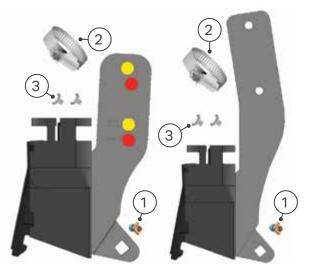
610-HLD-2080HD FITS: 47° and 50° C-shank



673-HLD-2080 FITS: Edge On, Bourgault PHD and Morris Maxim



1



693-HLD-2080

FITS: Morris Contour II and Morris Quantum

688-HLD-2080

FITS: Horsch 84° Shank

NOTE: When installing openers on Horsch 84° Shanks you have two options shown above.

		610-HLD-20	673-HLD-20	683-HLD-20	688-HLD-20	693-HLD-20	694-HLD-20
	PART		673-	683-	688-	693-	694-
1	200-BNC-3100						
2	880-HCL-1828					-	
3	880-HCL-0001 (x2)						
4	610-CAP-1080						
5	942-HRG-2004						
6	908-NNI-2504						

80HD

8 8 8 8 8

All product and company names are trademarks™ or registered[®] of their respective holders. Use of them does not imply any affiliation with or endorsement by them.

Bourgault Tillage Tools | 2022 Product Catalogue

129



PRODUCT	PAGE	PRODUCT	PAGE	PRODUCT	PAGE	PRODUCT	PAGE
010-BTP-0750	104	050-PWV-1600	86	200-QCA-5030	74	410-KNF-0825	66
010-DEG-1001	92	050-PWV-1608	86	200-REL-1010	76	410-KNF-0826	66
010-DEG-1001ML	92	050-PWV-1800	86	200-SLC-1001	76	410-KNF-0831	66
010-DEG-5626ML	95	070-RCH-0451	87	200-SLC-1010	76	410-KNF-7551	66
010-DEG-6227ML	95	070-RCH-0451ML	93	200-SLC-1020	76	410-KNF-7553	66
010-HAR-3814ML	94	070-RCH-0452	87	200-SLC-1030	76	410-KNF-7560	67
010-HAR-3817ML	94	070-RCH-0452ML	93	200-SLC-1035	76	410-KNH-7524	67
010-HAR-4309ML	94	070-RSP-0200A	87	200-SLC-1037	76	410-KNH-7526	67
010-HAR-4375ML	94	070-RSP-0210A	87	200-SLC-1038	76	410-KNH-7540	67
010-HAR-5000ML	94	070-RSP-0220A	87	200-SLC-1039	76	410-PWV-0400	84
010-HAR-5001ML	94	100-DRV-1010	76	200-SPK-0200	83	410-PWV-0418	85
010-HAR-5008ML	94	100-DRV-1020	76	200-SPK-0200ML	83, 93	410-PWV-0418ML	85, 93
010-HAR-5020ML	94	100-HAM-4000	76	200-SPK-0215	83	410-PWV-0518	85
010-HAR-5022ML	94	100-WDG-0700	106	200-SPK-0230	83	410-PWV-0600	84
010-HAR-5024ML	94	200-ASY-0001	68	200-SPN-0200	61	410-PWV-0608	84
010-HAR-5027ML	94	200-ASY-7523	68	200-SPN-0208	61	410-PWV-0800	84
010-HAR-5028ML	94	200-BNC-3100	13, 107	200-SPN-0300	61	410-PWV-0808	84
010-HAR-5029ML	95	200-DRV-1013	76	200-SPN-0308	61	410-PWV-1000	84
010-HAR-5625ML	95	200-DRV-1030	76	200-TIP-0511	12	410-PWV-1008	84
010-HAR-5627ML	95	200-GFO-0308	83	200-TIP-0800	12	410-PWV-1200	84
010-HAR-6250ML	95	200-HOE-1700	58	200-TIP-0801	12	410-PWV-1208	84
010-PHT-9010	104	200-KNF-0810	58	200-TIP-0802	12	410-PWV-1400	84
010-PHT-9015	104	200-KNF-0811	58	200-TIP-0803	12	410-PWV-1408	84
015-ASY-0011	92	200-KNF-0813	59	200-TIP-0811	12	410-PWV-1600	84
015-ASY-0012	92	200-KNF-0863	58	200-TIP-1011	12	410-PWV-1608	84
015-ASY-0021	92	200-KNF-7501	59	200-TIP-2011	12	410-PWV-1808	84
015-ASY-0022	92	200-KNF-7510	59	200-TIP-3000	13	410-QCA-5000	75
015-JDS-2680	92	200-KNF-7511	59	200-TIP-3001	13	410-QCA-5010	75
015-SRC-0001	92	200-KNF-7521	65	200-TIP-3011	13	410-QCA-5020	75
015-SRC-0004	92	200-KNF-7525	65	200-TIP-4011	13	410-QCA-5060	75
015-SRC-0005	92	200-KNF-7531	65	200-VRT-1040	61	410-QCA-5080	75
015-SRC-0006	92	200-KNF-7542	60	200-WDG-0206	106	410-SLC-1001	76
030-HLD-2000	87	200-KNF-7560	66	200-WDG-0506	106	410-SLC-1022	76
043-PWV-0800	86	200-KNH-4000	61	200-WDG-1000	106	410-SLC-1030	76
043-PWV-1000	86	200-KNH-4010	60	200-WDG-1006	106	410-SLC-1050	76
043-PWV-1200	86	200-KNH-4020	67	300-ATM-1000	63	410-SPK-0200	85
043-PWV-1400	86	200-PWV-0400	82	300-ATM-1006	63	410-SPK-0200ML	85, 93
043-PWV-1600	86	200-PWV-0405	83	300-ATM-1010	63	410-SPN-0300	61
043-PWV-1800	86	200-PWV-0405ML	83, 93	300-ATM-1020	63	410-SPN-0308	61
047-ACC-1001	106	200-PWV-0428	83	300-ATM-1031	63	500-200-1000	98
047-ACC-1002	106	200-PWV-0500	82	300-ATM-1035	63	500-200-1005	99
047-ASY-1000	19, 114	200-PWV-0508	82	300-ATM-1036	63	500-200-1010	101
047-ASY-1005P	19, 114	200-PWV-0528	83	300-BNC-4414	63	500-200-1015	98
047-CAP-1001	106	200-PWV-0700	82	300-BSH-1200	106	500-200-1020	102
047-KNH-1000	19	200-PWV-0708	82	300-BSH-1205	106	500-200-1025	99
047-PWV-0400	86	200-PWV-0900	82	300-HLD-4700	62	500-200-1030	103
047-PWV-0708	86	200-PWV-0908	82	300-HLD-4710	62	500-200-1035	98
047-PWV-0900	86	200-PWV-0928	83	300-HLD-5000	62	500-200-1040	98
047-PWV-0908	86	200-PWV-1000	82	300-HLD-5010	62	505-200-1000	102
047-PWV-1000	86	200-PWV-1008	82	300-SQR-1500	63	505-200-1005	102
047-PWV-1008	86	200-PWV-1100	82	300-SQR-1505	63	505-200-1010	102
047-PWV-1100	86	200-PWV-1108	82	333-ASY-0711	26	505-200-1015	102
047-PWV-1200	86	200-PWV-1200	82	333-ASY-0712	26	505-200-1020	103
047-PWV-1300	86	200-PWV-1208	82	333-KNF-0511	26	505-200-1025	103
047-PWV-1308	86	200-PWV-1300	82	333-KNF-0512	26	500-200-1030	103
047-VRT-1040	19	200-PWV-1308	82	333-KNF-1000	26	510-200-1000	100
050-KNH-0812	20	200-PWV-1400	82	333-KNF-1010	26	511-200-1000	100
050-KNH-0820	69	200-PWV-1408	82	333-KNF-2000	26	515-200-1000	103
050-PWV-0600	86	200-PWV-1608	82	400-DRV-1000	76	517-200-1005	99
050-PWV-0800	86	200-PWV-1808	82	400-DRV-1000	76	517-200-1010	99
050-MRS-5030	27	200-QCA-4700	74	400-WDG-0300	106	517-200-1015	102
050-MRS-5030	27	200-QCA-4700 200-QCA-4710	74	400-WDG-0300	106	517-200-1015	102
	86	200-QCA-4710	74	410-ASY-0823	68	517-200-1020	99, 103
	00	200-QCA-5000					
050-PWV-1000 050-PWV-1200	86	200-QCA-5010	74	410-ASY-7523	68	517-200-1025	99

PRODUCT	PAGE	PRODUCT	PAGE	PRODUCT	PAGE	PRODUCT	PAGE
521-200-1000	103	612-HLD-0712	117	680-HLD-0711P	117	693-KNH-1000	42
22-200-1000	101	612-TIP-0711	16, 117	680-HLD-0712	117	694-ACC-1000	106
522-200-1005	101	612-TIP-0712	16, 117	680-HLD-0712P	117	694-ASY-2711G	34, 119
522-200-1010	100	614-ACC-1000	106	680-HLD-1000	27, 42	694-ASY-2711GP	34, 119
522-200-1020	100	614-TIP-2711	16, 118, 119	680-HLD-1000P	27, 42	694-ASY-2711L	34, 119
522-200-1025	100	614-TIP-2712	16, 118, 119	680-HLD-2711	118	694-ASY-2711LP	34, 119
522-200-1030	100	620-ACC-0001	127	680-HLD-2712	118	694-ASY-2712G	34, 119
522-200-1035	101	620-BNC-3100	126	680-HOS-1000	114	694-ASY-2712GP	34, 119
522-200-1040	101	620-HLD-5000	24, 54, 126	680-TUB-2701	118	694-ASY-2712L	34, 119
599-KNH-7540	20, 69	620-SSH-1000	54, 126	682-ASY-2063	30, 46, 116	694-ASY-2712LP	34, 119
600-ASY-7523	69	620-SSH-4000	54, 126	682-ASY-2064	30, 46, 116	694-ASY-4020G	33, 120
600-BNC-5000	17, 107	620-SSH-6000	54, 126	683-ASY-1000P	42	694-HLD-2711	119
600-HHA-0750	106	620-TIP-0510	55, 127	683-ASY-2711G	45, 118	694-HLD-2712	119
600-HLD-7500	69	620-TIP-4060	55, 127	683-ASY-2711GP	45, 118	694-HLD-5000	35, 54, 126
600-KNH-7520	70	620-TUB-1021	55, 127	683-ASY-2711L	45, 118	694-KNH-1000	32
600-KNH-7522	70	620-TUB-1070	55, 127	683-ASY-2711LP	45, 118	702-DEG-0012	104
600-KNH-7530	70	620-TUB-4000	55, 127	683-ASY-2712G	45, 118	810-CPP-0200	88
600-KNH-7531	70	620-TUB-4040	55, 127	683-ASY-2712GP	45, 118	810-CPP-0750	88
00-KNH-7540	20, 70	628-TUB-1021	55, 127	683-ASY-2712L	45, 118	810-SIH-0700	88
600-KNH-7552	71	650-ACC-1000	40, 106, 122	683-ASY-2712LP	45, 118	810-SIH-0900	88
600-KNH-7562	24	650-ACC-1010	40, 106, 122	683-ASY-4020G	47, 120	810-SJD-0700	88
600-KNH-7640	20	650-ASY-0711	41, 123	683-HLD-2080	43, 56, 128	810-SJD-0900	88
600-TIP-3011	17	650-ASY-0711P	41, 123	683-HLD-2711	118	810-SKG-0275	88
600-TIP-7500	17	650-ASY-0712	41, 123	683-HLD-2712	118	810-SKG-0400	88
600-TIP-7501	17	650-ASY-0712P	41, 123	683-KNH-1000	42	815-RIH-0300	89
500-TIP-7502	17	650-ASY-3011	41, 123	684-ASY-2711G	34, 119	815-RIH-0500	89
600-TIP-7507	17	650-ASY-3011P	41, 123	684-ASY-2711GP	34, 119	815-RIH-0700	89
602-HLD-7500	69	650-HLD-1000G	40, 122	684-ASY-2711L	34, 119	815-RIH-1000	89
602-KNH-7520	70	650-HLD-1000GL	40, 122	684-ASY-2711LP	34, 119	815-RIH-1400	89
602-KNH-7585	71	650-HLD-1000GN	40, 122	684-ASY-2712G	34, 119	815-RJD-0300	89
602-KNH-7586	71	650-HLD-1000L	40, 122	684-ASY-2712GP	34, 119	815-RJD-0500	89
602-KNH-7587	71	650-HLD-1000N	40, 122	684-ASY-2712L	34, 119	815-RJD-0700	89
602-KNH-7640	72	650-HLD-1001	40, 122	684-ASY-2712LP	34, 119	815-RJD-1000	89
610-ASY-0711GP	23, 117	670-ASY-7523	48, 72	684-HLD-2711	119	815-RJD-1400	89
610-ASY-0711LP	23, 117	670-HLD-1000	48,72	684-HLD-2712	119	815-RNW-0010	90
610-ASY-0712GP	23, 117	670-HLD-1000G	48,72	684-KNH-1010	32	815-RNW-0011	90
610-ASY-0712LP	23, 117	670-HLD-1000GN	48,72	686-ASY-3011	52, 125	815-RNW-0020	90
610-ASY-2711G	22, 118	670-HLD-1000GL	48,72	686-ASY-3011P	52, 125	815-RSS-0011	90
610-ASY-2711L	22, 118	670-HLD-1000L	48,72	686-HLD-1010GL	50, 124	815-RSS-0020	90
610-ASY-2712G	22, 118	670-HLD-1000N	48,72	686-HLD-1010GN	50, 124	815-RSS-0030	90
610-ASY-2712L	22, 118	673-HLD-2080	43, 56, 128	686-HLD-1020G	50, 124	880-ASY-1010	106, 114, 115
610-ASY-4020	21, 120	680-ACC-0001	106	686-HLD-1020L	50, 124	880-BSH-1000	106, 129
610-ASY-4026	21, 120	680-ACC-0002	106	686-HLD-1020N	50, 124	880-BSH-1003	129
610-CAP-1080	128	680-ACC-0003	106	686-KNH-1001	52, 125	880-BSH-1130	106
610-HLD-0711	117	680-ACC-0004	106	686-KNH-1001P	52, 125	880-BSH-1150	106
610-HLD-0712	117	680-ACC-1000	106	686-KNH-5010	52	880-BSH-1170	107
610-HLD-2080HD	24, 56, 128	680-ASY-0711G	28, 44, 117	686-KNH-5010P	52	880-BSH-2000	107
610-HLD-2711	118	680-ASY-0711GP	28, 44, 117	686-KNH-5020G	51	880-CPL-1010	107
610-HLD-2712	118	680-ASY-0711L	28, 44, 117	686-KNH-5020GL	51	880-CPL-2500	107
610-TIP-0802	13, 56, 129	680-ASY-0711LP	28, 44, 117	686-KNH-5020GN	51	880-GRD-1000	107
610-TIP-3581	14, 56, 129	680-ASY-0712G	28, 44, 117	686-KNH-5020L	51	880-GRD-1010	107
610-TIP-4030	14, 50, 129	680-ASY-0712GP	28, 44, 117	686-KNH-5020N	51	880-HCL-0001	107
510-TIP-4041	14, 120	680-ASY-0712L	28, 44, 117	688-HLD-1000	37	880-HCL-0002	107
510-TIP-4081	15, 56, 129	680-ASY-0712LP	28, 44, 117	688-HLD-2000	38	880-HCL-0004	107
510-TIP-4082	15, 56, 129	680-ASY-1000	27, 42, 115	688-HLD-2080	38, 57, 128	880-ORF-0001	107
510-TIP-6082	15, 56, 129	680-ASY-1000	27, 42, 115	688-HLD-5000	38, 57, 128	880-TUB-1003	57, 129
612-ASY-0711	23, 117	680-ASY-2711G	29, 45, 118	689-HLD-1000G	49, 121	880-TUB-1003	57, 129
612-ASY-0711GP	23, 117	680-ASY-2711GP	29, 45, 118	689-HLD-1000GL	49, 121	880-TUB-1004	57, 129
612-ASY-0711L	23, 117 23, 117	680-ASY-2711L	29, 45, 118	689-HLD-1000GL	49, 121	880-TUB-1009	57, 129
612-ASY-0711LP	23, 117	680-ASY-2711LP	29, 45, 118	689-HLD-1000L	49, 121	880-TUB-1011	57, 129
612-ASY-0712	23, 117	680-ASY-2712G	29, 45, 118	689-HLD-1000N	49, 121	880-TUB-1012	57, 129
612-ASY-0712GP	23, 117	680-ASY-2712GP	29, 45, 118	689-KNF-1000	49	880-TUB-2701	118
512-ASY-0712L	23, 117	680-ASY-2712L	29, 45, 118	693-ASY-1000P	42	880-TUB-2711	118, 119
612-ASY-0712LP	23, 117	680-ASY-2712LP	29, 45, 118	693-ASY-4020G	47, 120	880-WDG-0300	106

PRODUCT INDEX

F. P. BOURGAULT TILLAGE TOOLS LTD.

Since 1991

PO Box 310 200 – 5th Avenue South St. Brieux, SK, Canada SOK 3V0 P 800.878.7714 F 306.275.4720

tillagetools.ca



2021 ©F.P. Bourgault Tillage Tools Ltd. Bourgault Tillage Tools, BTT™, Speed-Loc™, MAX LIFE™, Blue Armour™, the Bourgault Tillage Tools logo, Bourgault Tillage Tools product designations, and all other related marks, images and symbols are the exclusive properties and/or registered trademarks of F.P. Bourgault Tillage Tools Ltd.

Bourgault Tillage Tools has made every attempt to accurately portray our product lineup. However, due to our commitment to continually innovating our technologies to provide our customers with the best possible products, some products may not be manufactured exactly as shown.

Printed in Canada (09/2021)

